

## Figure Captions

Web Figure 1 Natural outdoor environment, mechanisms and health data input in PHENOTYPE

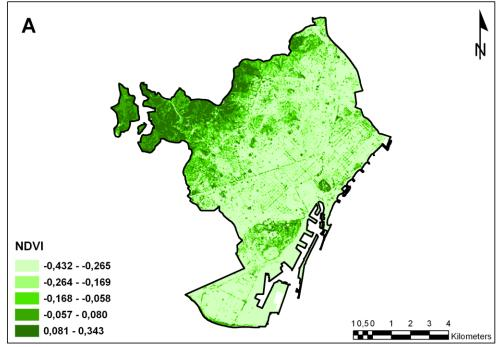
Web Figure 2 NDVI map of Barcelona and buffers around major green space areas

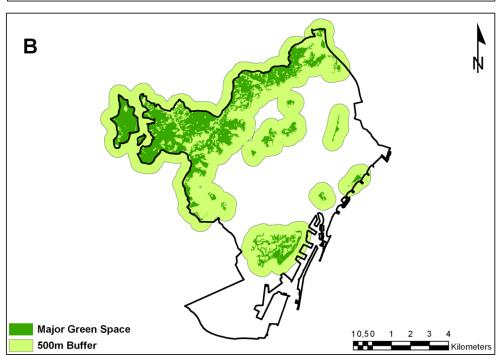
Web Figure 3 Mobility pattern for a subject in Barcelona obtained with the Calfit tool

Web Figure 4 Design of data collection in 4 European case cities to study the underlying mechanism

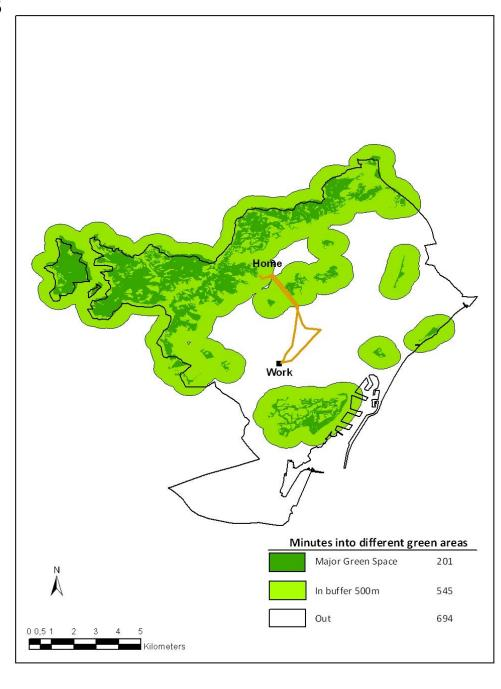
Web Figure 5 Stakeholder input and dissemination

## Web figure 2





Web figure 3



## Web figure 4

