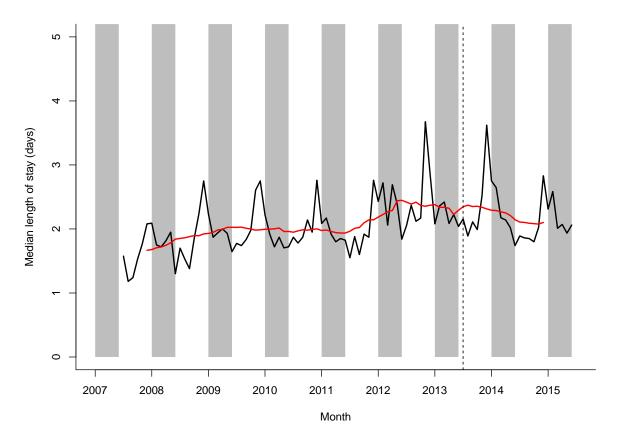
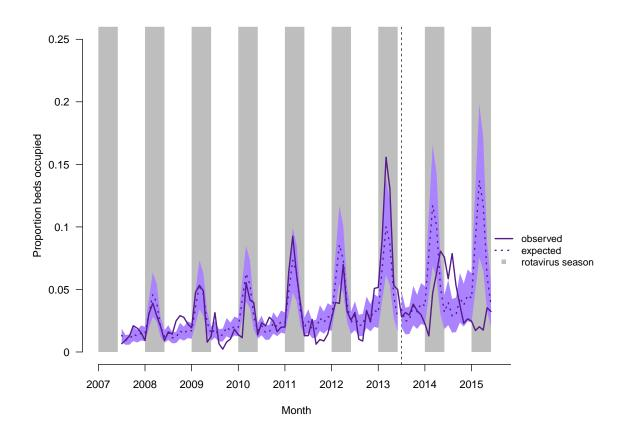
1 Supplementary Material



2

Supplementary Figure 1. Median length of stay (all admissions) on general medical wards in Alder
Hey Children's NHS Foundation Trust, July 2007 – June 2015. Raw data in black, smoothed data in
red. Grey shading represents the rotavirus season (January-May). The vertical hashed line represents
the introduction of rotavirus vaccine in the UK in July 2013.

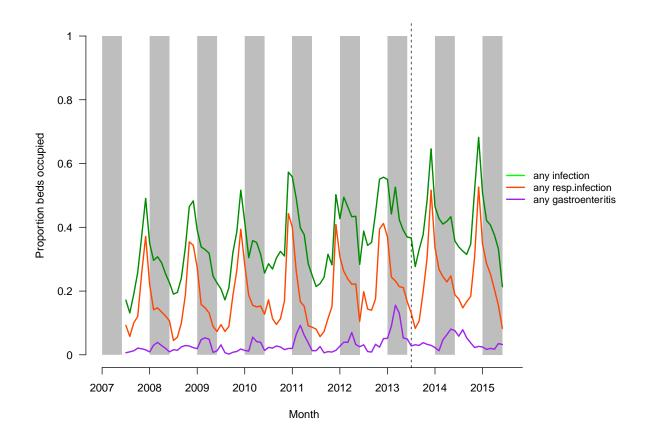
7 NHS: National Health Service.



1

Supplementary Figure 2. Observed and expected bed occupancy for acute gastroenteritis on general medical wards in Alder Hey NHS Foundation Trust, July 2007 – June 2015. The coloured shading represents the 95% confidence intervals for the expected incidence. Grey shading represents the rotavirus season (January-May). The vertical hashed line represents the introduction of rotavirus vaccine in the UK in July 2013.

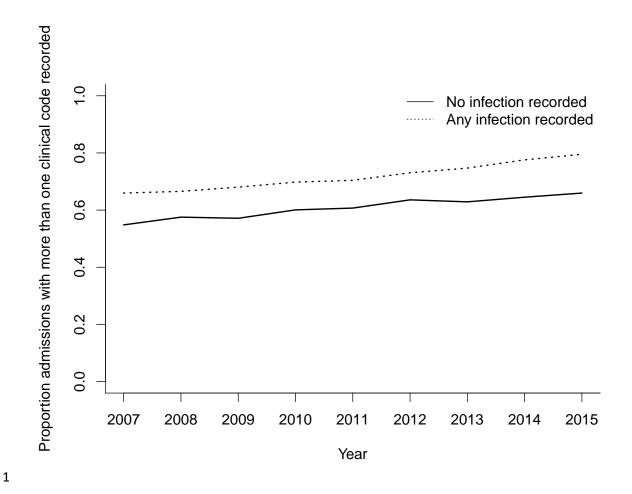
7 NHS: National Health Service.





Supplementary Figure 3. Observed bed occupancy for any infection, any respiratory infection and
any gastroenteritis (by clinical coding only) in general medical wards in Alder Hey NHS Foundation
Trust, July 2007 – June 2015. The vertical hashed line represents the introduction of rotavirus
vaccine in the UK in July 2013.

6 NHS: National Health Service; resp.: respiratory.



2 Supplementary Figure 4. Proportion of admissions to general medical wards for whom more than

3 one clinical code was recorded, Alder Hey NHS Foundation Trust, July 2007 – June 2015

4 NHS: National Health Service.