# Pregnancy outcomes and socioeconomic inequalities in the United Kingdom and Republic of Ireland: A systematic review and meta-analysis

**Supplementary material** 

# **Contents**

# Supplementary appendices are listed in the order they are referred to in the paper

# Contents

Supplementary appendix S1: MOOSE Statement <sup>1</sup> – reporting checklist for authors, editors, and reviewers of meta-anlayses of observational studies	2
eviewers of ffield-afflayses of observational studies	<b>၁</b>
Supplementary appendix S2: Search strategy for electronic databases	5
Supplementary appendix S3: Grey literature sources	25
Supplementary appendix S4: Data extraction components	26
Supplementary appendix S5: Contact with study authors to request additional information	27
Supplementary appendix S6: Newcastle-Ottawa scale	29
Supplementary appendix S7: List of excluded articles	31
Supplementary appendix S8: Duplicate datasets	77
Supplementary appendix S9: Newcastle-Ottawa quality scores for all included studies	81
Supplementary appendix S10: Occupational classifications	85
Supplementary appendix S11: Associations between socioeconomic inequalities and pregnancy	
outcomes	87
Supplementary appendix S12: Additional meta-analyses comparisons10	05
Supplementary appendix S13: Quality of evidence assessed using GRADE for occupation/social	
class and adverse pregnancy outcomes	27

# Supplementary appendix S1: MOOSE Statement $^1$ – reporting checklist for authors, editors, and reviewers of meta-anlayses of observational studies

Reporting Criteria	Reported (Yes/No)	Reported on Page
Reporting of Background		
Problem definition	Yes	Pg. 2-3
Hypothesis statement	Yes	Pg. 3
Description of Study Outcome(s)	Yes	Pg. 3-4
Type of exposure or intervention used	Yes	Pg. 3
Type of study design used	Yes	Pg. 4
Study population	Yes	Pg. 3
Reporting of Search Strategy		
Qualifications of searchers (e.g., librarians	Yes	Pg. 3
and investigators)		
Search strategy, including time period	Yes	Supplementary appendix S2
included in the synthesis and keywords		
Effort to include all available studies,	Yes	Supplementary appendix S5
including contact with authors		
Databases and registries searched	Yes	Supplementary appendix S2 and S3
Search software used, name and	Yes	Pg. 4
version, including special features used		
(e.g., explosion)		
Use of hand searching (e.g., reference	Yes	Pg. 3
lists of obtained articles)		
List of citations located and those	Yes	Table 1, supplementary appendix S7
excluded, including justification		
Method for addressing articles	Yes	Pg.17
published in languages other than		
English		
Method of handling abstracts and	Yes	Supplementary appendix S5
unpublished studies		
Description of any contact with authors	Yes	Supplementary appendix S5
Reporting of Methods		
Description of relevance or	Yes	Table 1
appropriateness of studies assembled for		
assessing the hypothesis to be tested		
Rationale for the selection and coding of	Yes	Pg. 4-5
data (e.g., sound clinical principles or		
convenience)		
Documentation of how data were	Yes	Pg. 4; supplementary appendix S4
classified and coded (e.g., multiple raters,		
blinding, and interrater reliability)		
Assessment of confounding (e.g.,	Yes	Pg. 4-5, 17
comparability of cases and controls in		
studies where appropriate		
Assessment of study quality, including	Yes	Pg. 4; supplementary appendix S6/9/13

		,
blinding of quality assessors;		
stratification or regression on possible		
predictors of study results		
Assessment of heterogeneity	Yes	Throughout results section: pg. 5-16;
		supplementary appendix S12
Description of statistical methods (e.g.,	Yes	Protocol
complete description of fixed or random		Pg. 4-5
effects models, justification of whether		
the chosen models account for predictors		
of study results, dose-response models,		
or cumulative meta-analysis) in sufficient		
detail to be replicated		
Provision of appropriate tables and	Yes	Figures 1-5; Table 1; Supplementary
graphics		appendix S9/S11
Reporting of Results		
Table giving descriptive information for	Yes	Table 1
each study included		
Results of sensitivity testing (e.g.,	Yes	Throughout results section: pg. 5-16;
subgroup analysis)		supplementary appendix S12
Indication of statistical uncertainty of	Yes	Figures 2-5; supplementary appendix S12
findings		
Reporting of Discussion		
Quantitative assessment of bias (e.g.,	Yes	Throughout results section: pg. 5-16; Pg.
publication bias)		18; Supplementary appendix S12
Justification for exclusion (e.g., exclusion	Yes	Pg. 17; Supplementary appendix S7
of non–English-language citations)		
Assessment of quality of included studies	Yes	Pg. 17-8; Supplementary appendix S9,
		S13
Reporting of Conclusions		
Consideration of alternative explanations	Yes	Pg. 16-20
for observed results		
Generalization of the conclusions (i.e.,	Yes	Pg. 16-20
appropriate for the data presented and		
within the domain of the literature review)		
Guidelines for future research	Yes	Pg. 19-20
Disclosure of funding source	Yes	Pg. 19-20
1	•	

# Footnote:

1. MOOSE Checklist for meta-analysis of observational studies, adapted from PRISMA checklist.

Supplementary appendix S2: Search strategy for electronic databases

Nine electronic databases were searched between 1st January 1999 and 7th August 2019 (host sites given in parentheses): Medline (Ovid), Embase (Ovid), Scopus (Elsevier), Applied Social Sciences Index and Abstracts (Cambridge Scientific Abstracts), Cumulative Index to Nursing and Allied Health Literature (CINAHL; EBSCOhost), PsycINFO (Ovid), the British Nursing Index, the Midwives Information and Resource Service (MIDRIS) and Google Scholar (first 10 pages).

#### ASSIA search

# ( ( ( TITLE-

ABS (pregnan\* OR parturition OR gravidity OR parity OR fetus OR foetus OR fetal OR foetal OR prenatal OR {pre natal} OR antenatal OR {ante natal} OR antepartum OR {ante partum} OR postnatal OR {post natal} OR postpartum OR {post partum} OR perinatal OR {perinatal} OR peripartum OR {peri

partum} OR matern\* OR mother\* OR baby OR babies OR neonat\* OR newborn\* OR {new born} OR birth\* OR childbirth\* OR preterm OR {pre term} OR gestat\*)) AND (TITLE-ABS (equality OR equalities OR equity OR inequality OR inequalities OR inequity OR disparity OR disparities OR gap\* OR gradient\* OR unequal OR disadvantage\* OR depriv\* OR variation\* OR socioeconomic\* OR {socio economic} OR ses OR sociodemographic OR {socio demographic}) OR TITLE-

ABS (social W/1 (adversity OR class OR factors OR capital OR disadvantage OR disparit\* OR exclusion OR inclusion OR gradient))) AND ((TITLE-ABS (educat\* OR {lifelong learning} OR {lifelong learning} OR literacy OR empower\* OR {social

realining, On fine long learning, On interacy On empower Or

mobility} OR ( widen\* W/1 participat\* ) ) ) OR ( TITLE-

ABS (unemploy\* OR workless\* OR jobless\* OR occupation\* {jobseeker's allowance} OR employ\* OR (job W/1 opportunit\*) OR {labour market

policy} OR (vocational W/1 (train\* OR education OR rehabilitation)) OR {economic

activity} OR {welfare to work} OR {new deal} OR {universal credit} OR {child

benefit OR welfare OR income OR (social welfare) OR (public assistance))) OR (TITLE-

ABS (poverty OR income OR pay OR prosperity OR {lone parent} OR {single parent} OR {sole parent} OR {marital separation} OR divorce OR {social security} OR {standard of

living} OR {minimum wage} OR {tax credit} OR salary OR {financial hardship} OR {welfare benefit} OR {social welfare} OR {tax

rebate} OR deprivation OR debt OR indebtedness OR {over-

indebtedness} OR credit OR loan OR borrow OR {financial problems})) OR (TITLE-

ABS (social W/1 (isolation OR mobility OR network\* OR position\* OR relationship OR security OR insurance OR status OR stigma OR trend))) OR (TITLE-ABS ( $\{car\}$ 

ownership} OR ((home OR property) W/1 owner\*) OR (housing W/1 (costs OR affordability OR tenure)) OR {private renting} OR {owner

occupied} OR (social W/1 (housing OR integration OR interaction)) OR neglect\* OR overcrowd\* OR (poor W/1 (environment OR housing)) OR  $\{public\}$ 

housing) OR crowding)) OR ((TITLE-

ABS ((regenerat\* OR redevelop\* OR develop\* OR renewal OR depriv\* OR disadvantag\* OR af fluent OR poor) W/5 (area OR neighbourhood OR neighborhood OR communit\*))) OR (TITL E-ABS (((local OR urban OR {new deal}) W/5 communit\*) OR {single regeneration

budget} OR {area based initiative}))))) AND (PUBYEAR > 1998)) AND (TITLE-

ABS (epidemiolog\* OR (case W/3 (control OR series OR report OR stud\* OR comparison)) OR {control group} OR cohort\* OR longitudinal OR (follow-

up W/1 (study OR studies)) OR prospective OR retrospective OR (associat\* W/3 (with OR b

etween)) OR prevalence OR transversal OR incidence OR (observational W/1 (study OR studies)) OR {cross sectional} OR {logistic model})) AND NOT INDEX (medline)

#### **BNI**

- 1. PREGNANCY/ OR "PREGNANCY COMPLICATIONS"/
- 2. (pregnan\* OR prenatal OR "pre natal" OR antenatal OR "ante natal" OR antepartum OR "ante partum" OR postnatal OR "post natal" OR postpartum OR "post partum" OR perinatal OR "peri natal" OR peripartum OR "peri partum" OR matern\* OR birth OR childbirth OR mother OR baby OR babies OR fetal OR foetal OR neonat\* OR newborn OR "new born" OR preterm OR "pre term" OR gestat\* OR fetus OR foetus).ti,ab
- 3. FETUSES/
- 4. (1 OR 2 OR 3)
- (equality OR equalities OR equity OR inequality OR inequalities OR inequity OR disparity OR disparities OR gap\* OR gradient\* OR unequal OR disadvantage\* OR depriv\* OR variation\* OR socioeconomic\* OR "socio economic" OR SES OR sociodemographic OR "socio demographic").ti,ab
- 6. (social ADJ1 (adversity OR class OR factors OR capital OR disadvantage OR disparit\* OR exclusion OR inclusion OR gradient)).ti,ab
- "SOCIOECONOMIC FACTORS"/
- 8. (5 OR 6 OR 7)
- 9. (4 AND 8)
- 10. EPIDEMIOLOGY/
- 11. ("follow up stud\*").ti,ab
- 12. ("observational stud\*").ti,ab
- 13. (epidemiolog\* OR "case control" OR cohort\* OR longitudinal OR retrospective OR "cross sectional").ti,ab
- 14. ("population based stud\*").ti,ab
- 15. (10 OR 11 OR 12 OR 13 OR 14)
- 16. (9 AND 15)

# <u>Cinahl</u>

- S161 S158 AND S159 Limiters Published Date: 19990101-; Human
- S160 S158 AND S159
- S159 Limiters Published Date: 19990101-20191231
- S158 (S151 OR S152 OR S153 OR S154 OR S155 OR S156) AND (S18 AND S38 AND S157)
- S157 S151 OR S152 OR S153 OR S154 OR S155 OR S156
- S156 S147 OR S148 OR S149 OR S150
- S155 S130 OR S131 OR S132 OR S133 OR S134 OR S135 OR S136 OR S137 OR S138 OR S139 OR S140 OR S141 OR S142 OR S143 OR S144 OR S145 OR S146
- S154 S115 OR S116 OR S117 OR S118 OR S119 OR S120 OR S121 OR S122 OR S123 OR S124 OR S125 OR S126 OR S127 OR S128 OR S129
- S153 S82 OR S83 OR S84 OR S85 OR S86 OR S87 OR S88 OR S89 OR S90 OR S91 OR S92 OR S93 OR S94 OR S95 OR S96 OR S97 OR S98 OR S99 OR S100 OR S101 OR S102 OR S103 OR S104 OR S105 OR S106 OR S107 OR S108 OR S109 OR S110 OR S111 OR S112 OR S113 OR S114
- S152 S57 OR S58 OR S59 OR S60 OR S61 OR S62 OR S63 OR S64 OR S65 OR S66 OR S67 OR S68 OR S69 OR S70 OR S71 OR S72 OR S73 OR S74 OR S75 OR S76 OR S77 OR S78 OR S79 OR S80 OR S81
- S151 S40 OR S41 OR S42 OR S43 OR S44 OR S45 OR S46 OR S47 OR S48 OR S49 OR S50 OR S51 OR S52 OR S53 OR S54 OR S55 OR S56
- S150 TI area based initiative or AB area based initiative

- S149 TI single regeneration budget or AB single regeneration budget
- S148 TI ((local or urban or new deal) n5 communit\*) or AB ((local or urban or new deal) n5 communit\*)
- S147 TI ((regenerat\* or redevelop\* or develop\* or renewal or depriv\* or disadvantag\* or affluent or poor) N5 (area or neighbo?rhood or communit\*)) or AB ((regenerat\* or redevelop\* or develop\* or renewal or depriv\* or disadvantag\* or affluent or poor) N5 (area or neighbo?rhood or communit\*))
- S146 (MH "Crowding")
- S145 (MH "Housing+") OR (MH "Public Housing")
- S144 TI social interaction or AB social interaction
- S143 TI social integration or AB social integration
- S142 TI poor housing or AB poor housing
- S141 TI poor environment or AB poor environment
- S140 TI overcrowd\* or AB overcrowd\*
- S139 TI neglect or AB neglect
- S138 TI social housing or AB social housing
- S137 TI owner occupied or AB owner occupied
- S136 TI private renting or AB private renting
- S135 TI housing tenure or AB housing tenure
- S134 TI housing costs or AB housing costs
- S133 TI property own\* or AB property own\*
- S132 TI home own\* or AB home own\*
- S131 TI housing affordability or AB housing affordability
- S130 TI car ownership or AB car ownership
- S129 "Social Stigma"
- S128 (MH "Economic and Social Security")
- S127 (MH "Social Networking+")
- S126 (MH "Social Mobility")
- S125 (MH "Social Isolation+")
- S124 TI social trend\* or AB social trend\*
- S123 TI social stigma or AB social stigma
- S122 TI social status or AB social status
- S121 TI social insurance\* or AB social insurance\*
- S120 TI social security or AB social security
- S119 TI social relationship\* or AB social relationship\*
- S118 TI social position\* or AB social position\*
- S117 TI social network\* or AB social network\*
- S116 TI social mobility or AB social mobility
- S115 TI social isolation or AB social isolation
- S114 (MH "Salaries and Fringe Benefits+")
- S113 (MH "Economic and Social Security")
- S112 (MH "Divorce")
- S111 (MH "Single Parent")
- S110 (MH "Poverty+")
- S109 TI financial problems\* or AB financial problems\*
- S108 TI borrow or AB borrow
- S107 TI loan or AB loan
- S106 TI credit or AB credit
- S105 TI over-indebtedness or AB over-indebtedness
- S104 TI indebtedness or AB indebtedness
- S103 TI debt or AB debt

- S102 TI disposable income or AB disposable income
- S101 TI deprivation or AB deprivation
- S100 TI income support or AB income support
- S99 TI tax rebate\* or AB tax rebate\*
- S98 TI poverty trap or AB poverty trap
- S97 TI social welfare\* or AB social welfare\*
- S96 TI welfare benefit or AB welfare benefit
- S95 TI financial hardship or AB financial hardship
- S94 TI minimum salar\* or AB minimum salar\*
- S93 TI tax credit\* or AB tax credit\*
- S92 TI minimum wage or AB minimum wage
- S91 TI standard of living or AB standard of living
- S90 TI social security benefit\* or AB social security benefit\*
- S89 TI ("marital separation" or divorce) or AB ("marital separation" or divorce)
- S88 TI sole parent\* or AB sole parent\*
- S87 TI single parent\* or AB single parent\*
- S86 TI lone parent\* or AB lone parent\*
- S85 TI prosperity or AB prosperity
- S84 TI low pay or AB low pay
- S83 TI low income or AB low income
- S82 TI poverty or AB poverty
- S81 (MH "Public Assistance+")
- S80 (MH "Social Welfare+")
- S79 (MH "Vocational Education")
- S78 (MH "Employment+")
- S77 (MH "Occupations and Professions+")
- S76 (MH "Income+")
- S75 (MH "Unemployment")
- S74 TI welfare or AB welfare
- S73 TI child benefit or AB child benefit
- S72 TI universal credit or AB universal credit
- S71 TI new deal or AB new deal
- S70 TI welfare to work or AB welfare to work
- S69 TI economic activity or AB economic activity
- S68 TI vocational rehabilitation or AB vocational rehabilitation
- S67 TI vocational education\* or AB vocational education\*
- S66 TI vocational train\* or AB vocational train\*
- S65 TI labo?r market polic\* or AB labo?r market polic\*
- S64 TI job opportunit\* or AB job opportunit\*
- S63 TI employ\* or AB employ\*
- S62 TI jobseeker's allowance or AB jobseeker's allowance
- S61 TI occupation\* or AB occupation\*
- S60 TI income or AB income
- S59 TI jobless\* or AB jobless\*
- S58 TI workless\* or AB workless\*
- S57 TI unemploy\* or AB unemploy\*
- S56 (MH "Social Mobility")
- S55 (MH "Educational Status")
- S54 (MH "Literacy")
- S53 (MH "Education+")
- S52 TI widen\* participat\* or AB widen\* participat\*

- S51 TI social mobility or AB social mobility
- S50 TI empower\* or AB empower\*
- S49 TI low education\* or AB low education\*
- S48 TI education\* or AB education\*
- S47 TI educational achievement or AB educational achievement
- S46 TI educational attainment or AB educational attainment
- S45 TI educational level\* or AB educational level\*
- S44 TI university education or AB university education
- S43 TI adult literacy or AB adult literacy
- S42 TI life long learn\* or AB life long learn\*
- S41 TI lifelong learn\* or AB lifelong learn\*
- S40 TI adult educat\* or AB adult educat\*
- S39 S18 AND S38
- S38 S19 OR S20 OR S21 OR S22 OR S23 OR S24 OR S25 OR S26 OR S27 OR S28 OR S29 OR S30 OR
- S31 OR S32 OR S33 OR S34 OR S35 OR S36 OR S37
- S37 (MH "Socioeconomic Factors+")
- S36 TI social gradient\* or AB social gradient\*
- S35 TI social inclusion or AB social inclusion
- S34 TI social exclusion or AB social exclusion
- S33 TI social disparit\* or AB social disparit\*
- S32 TI social disadvantage or AB social disadvantage
- S31 TI social capital or AB social capital
- S30 TI social factors or AB social factors
- S29 TI social class\* or AB social class\*
- S28 TI social adversity or AB social adversity
- S27 TI (sociodemographic or "socio demographic") or AB (sociodemographic or "socio demographic")
- S26 TI ses or AB ses
- S25 TI (socioeconomic or "socio economic") or AB (socioeconomic or "socio economic")
- S24 TI depriv\* or AB depriv\*
- S23 TI disadvantage\* or AB disadvantage\*
- S22 TI unequal or AB unequal
- S21 TI (disparity or disparities) or AB (disparity or disparities)
- S20 TI (inequality or inequalities or inequity) or AB (inequality or inequalities or inequity)
- S19 TI (equality or equalities or equity) or AB (equality or equalities or equity)
- S18 S1 OR S2 OR S3 OR S4 OR S5 OR S6 OR S7 OR S8 OR S9 OR S10 OR S11 OR S12 OR S13 OR S14 OR S15 OR S16 OR S17
- S17 TI gestation\* or AB gestation\*
- S16 TI (preterm or "pre term") or AB (preterm or "pre term")
- S15 TI (birth\* or childbirth) or AB (birth\* or childbirth)
- S14 TI matern\* or AB matern\*
- S13 TI (matern\* or mother\* or baby or babies or f?etal or f?etus or neonat\* or newborn or "new born") or AB (matern\* or mother\* or baby or babies or f?etal or f?etus or neonat\* or newborn or "new born")
- S12 TI (prenatal or "pre natal" or antenatal or "ante natal" or antepartum or "ante partum" or postnatal or "post natal" or postpartum or "post partum" or perinatal or "peri natal" or peripartum or "peri partum") or AB (prenatal or "pre natal" or antenatal or "ante natal" or antepartum or "ante partum" or postnatal or "post natal" or postpartum or "post partum" or perinatal or "peri natal" or peripartum or "peri partum")
- S11 TI pregnan\* or AB pregnan\*
- S10 (MH "Fetus+")

- S9 (MH "Infant, Newborn+")
- S8 (MH "Parity")
- S7 TI Gravidity or AB Gravidity
- S6 (MH "Pregnancy Outcomes")
- S5 (MH "Labor+")
- S4 (MH "Pregnancy Trimesters+")
- S3 (MH "Expectant Mothers")
- S2 (MH "Pregnancy Complications+")
- S1 (MH "Pregnancy+")

#### **Embase**

- 1. exp pregnancy/
- 2. exp pregnancy complication/
- 3. exp pregnant woman/
- 4. exp birth/
- 5. exp pregnancy outcome/
- 6. gravidity.ti,ab,kw.
- 7. exp parity/
- 8. exp newborn/
- 9. exp fetus/
- 10. pregnan\*.ti,ab,kw.
- 11. (prenatal or "pre natal" or antenatal or "ante natal" or antepartum or "ante partum" or postnatal or "post natal" or postpartum or "post partum" or perinatal or "peri natal" or peripartum or "peri partum").ti,ab,kw.
- 12. (matern\* or mother\* or baby or babies or f?etal or f?etus or neonat\* or newborn or "new born").ti,ab,kw.
- 13. matern\*.ti,ab,kw.
- 14. (birth\* or childbirth).ti,ab,kw.
- 15. (preterm or "pre term").ti,ab,kw.
- 16. gestation\*.ti,ab,kw.
- 17. or/1-16
- 18. (equality or equalities or equity).ti,ab,kw.
- 19. (inequality or inequalities or inequity).ti,ab,kw.
- 20. (disparity or disparities).ti,ab,kw.
- 21. unequal.ti,ab,kw.
- 22. disadvantage\*.ti,ab,kw.
- 23. depriv\*.ti,ab,kw.
- 24. (socioeconomic or "socio economic").ti,ab,kw. or exp socioeconomics/
- 25. ses.ti,ab,kw.
- 26. (sociodemographic or "socio demographic").ti,ab,kw.
- 27. "social adversity".ti,ab,kw.
- 28. "social class\*".ti,ab,kw. or exp social class/
- 29. "social factors".ti,ab,kw.
- 30. "social capital".ti,ab,kw.
- 31. "social disadvantage".ti,ab,kw.
- 32. "social disparit\*".ti,ab,kw.
- 33. "social exclusion".ti,ab,kw.
- 34. "social inclusion".ti,ab,kw.
- 35. "social gradient\*".ti,ab,kw.

- 36. or/18-35
- 37. "adult educat\*".ti,ab,kw.
- 38. "lifelong learn\*".ti,ab,kw.
- 39. "life long learn\*".ti,ab,kw.
- 40. "adult literacy".ti,ab,kw.
- 41. "university education".ti,ab,kw.
- 42. "educational level\*".ti,ab,kw.
- 43. "educational attainment".ti,ab,kw.
- 44. "educational achievement".ti,ab,kw.
- 45. education\*.ti,ab,kw.
- 46. "low education\*".ti,ab,kw.
- 47. empower\*.ti,ab,kw.
- 48. "social mobility".ti,ab,kw.
- 49. "widen\* participat\*".ti,ab,kw.
- 50. exp education/
- 51. exp literacy/
- 52. exp educational status/
- 53. or/37-52
- 54. unemploy\*.ti,ab,kw.
- 55. workless\*.ti,ab,kw.
- 56. jobless\*.ti,ab,kw.
- 57. income.ti,ab,kw.
- 58. occupation\*.ti,ab,kw.
- 59. "jobseeker's allowance".ti,ab,kw.
- 60. employ\*.ti,ab,kw.
- 61. "job opportunit\*".ti,ab,kw.
- 62. "labo?r market polic\*".ti,ab,kw.
- 63. "vocational train\*".ti,ab,kw.
- 64. "vocational education\*".ti,ab,kw.
- 65. "vocational rehabilitation".ti,ab,kw.
- 66. "economic activity".ti,ab,kw.
- 67. "welfare to work".ti,ab,kw.
- 68. "new deal".ti,ab,kw.
- 69. "universal credit".ti,ab,kw.
- 70. "child benefit".ti,ab,kw.
- 71. welfare.ti,ab,kw.
- 72. exp unemployment/
- 73. exp income/
- 74. exp occupation/
- 75. exp employment/
- 76. exp vocational education/
- 77. exp social welfare/
- 78. or/54-77
- 79. poverty.ti,ab,kw.
- 80. "low income".ti,ab,kw.
- 81. "low pay".ti,ab,kw.
- 82. prosperity.ti,ab,kw.
- 83. "lone parent\*".ti,ab,kw.
- 84. "single parent\*".ti,ab,kw.
- 85. "sole parent\*".ti,ab,kw.
- 86. ("marital separation" or divorce).ti,ab,kw.

- 87. "social security benefit\*".ti,ab,kw.
- 88. "standard of living".ti,ab,kw.
- 89. "minimum wage".ti,ab,kw.
- 90. "tax credit\*".ti,ab,kw.
- 91. "minimum salar\*".ti,ab,kw.
- 92. "financial hardship".ti,ab,kw.
- 93. "welfare benefit".ti,ab,kw.
- 94. "social welfare\*".ti,ab,kw.
- 95. "poverty trap".ti,ab,kw.
- 96. "tax rebate\*".ti,ab,kw.
- 97. "income support".ti,ab,kw.
- 98. deprivation.ti,ab,kw.
- 99. "disposable income".ti,ab,kw.
- 100. debt.ti,ab,kw.
- 101. indebtedness.ti,ab,kw.
- 102. over-indebtedness.ti,ab,kw.
- 103. credit.ti,ab,kw.
- 104. loan.ti,ab,kw.
- 105. borrow.ti,ab,kw.
- 106. "financial problems\*".ti,ab,kw.
- 107. exp poverty/
- 108. exp single parent/
- 109. exp divorce/
- 110. exp social security/
- 111. exp "salary and fringe benefit"/
- 112. or/79-111
- 113. "social isolation".ti,ab,kw.
- 114. "social mobility".ti,ab,kw.
- 115. "social network\*".ti,ab,kw.
- 116. "social position\*".ti,ab,kw.
- 117. "social relationship\*".ti,ab,kw.
- 118. "social security".ti,ab,kw.
- 119. "social insurance\*".ti,ab,kw.
- 120. "social status".ti,ab,kw.
- 121. "social stigma".ti,ab,kw.
- 122. "social trend\*".ti,ab,kw.
- 123. exp social isolation/
- 124. exp social class/
- 125. exp social network/
- 126. exp social security/
- 127. exp social stigma/
- 128. or/113-127
- 129. "car ownership".ti,ab,kw.
- 130. "housing affordability".ti,ab,kw.
- 131. "home own\*".ti,ab,kw.
- 132. "property own\*".ti,ab,kw.
- 133. "housing costs".ti,ab,kw.
- 134. "housing tenure".ti,ab,kw.
- 135. "private renting".ti,ab,kw.
- 136. "owner occupied".ti,ab,kw.
- 137. "social housing".ti,ab,kw.

- 138. neglect.ti,ab,kw.
- 139. overcrowd\*.ti,ab,kw.
- 140. "poor environment".ti,ab,kw.
- 141. "poor housing".ti,ab,kw.
- 142. "social integration".ti,ab,kw.
- 143. "social interaction".ti,ab,kw.
- 144. exp housing/
- 145. or/129-144
- 146. ((regenerat\* or redevelop\* or develop\* or renewal or depriv\* or disadvantag\* or affluent or poor) adj5 (area or neighbo?rhood or communit\*)).ti,ab,kw.
- 147. ((local or urban or new deal) adj5 communit\*).ti,ab,kw.
- 148. "single regeneration budget".ti,ab,kw.
- 149. "area based initiative".ti,ab,kw.
- 150. or/146-149
- 151. 53 or 78 or 112 or 128 or 145 or 150
- 152. 17 and 36 and 151
- 153. epidemiolog\*.ti,ab,kw. or exp epidemiology/
- 154. exp case control study/
- 155. exp control group/
- 156. exp statistical analysis/
- 157. (Case adj3 (control or series or report\* or stud\* or comparison)).ti,ab,kw.
- 158. cohort studies.ti,ab,kw. or exp cohort analysis/
- 159. exp longitudinal study/
- 160. longitudinal.ti,ab,kw.
- 161. (Follow up adj (study or studies)).ti,ab,kw.
- 162. exp prospective study/
- 163. prospective.ti,ab,kw.
- 164. exp retrospective study/
- 165. retrospective.ti,ab,kw.
- 166. (associat\* adj3 (with or between)).ti,ab,kw.
- 167. prevalence.ti,ab,kw.
- 168. exp prevalence/
- 169. transversal.ti,ab,kw.
- 170. exp incidence/
- 171. incidence.ti,ab,kw.
- 172. exp observational study/
- 173. (observational adj (study or studies)).ti,ab,kw.
- 174. exp cross-sectional study/
- 175. cross sectional.ti,ab,kw.
- 176. "logistic model\*".ti,ab,kw.
- 177. or/153-176
- 178. 152 and 177
- 179. exp randomized controlled trial/
- 180. exp "systematic review"/
- 181. exp meta analysis/
- 182. exp clinical trial/
- 183. (trial\* or qualitative).ti.
- 184. exp qualitative research/
- 185. (abstract or abstract report or book or business or business article or chapter or conference or conference abstract or conference paper or "conference review" or data or data paper or editorial or erratum or in or letter or note or patent or press or report or "review" or short or tombstone).pt

- 186. (Randomized Controlled Trial or Controlled Clinical Trial or Pragmatic Clinical Trial or Equivalence Trial or Clinical Trial, Phase III).pt.
- 187. Randomized Controlled Trial/
- 188. exp Randomized Controlled Trials as Topic/
- 189. "Randomized Controlled Trial (topic)"/
- 190. Controlled Clinical Trial/
- 191. exp Controlled Clinical Trials as Topic/
- 192. "Controlled Clinical Trial (topic)"/
- 193. Randomization/
- 194. Random Allocation/
- 195. Double-Blind Method/
- 196. Double Blind Procedure/
- 197. Double-Blind Studies/
- 198. Single-Blind Method/
- 199. Single Blind Procedure/
- 200. Single-Blind Studies/
- 201. Placebos/
- 202. Placebo/
- 203. Control Groups/
- 204. Control Group/
- 205. (random\* or sham or placebo\*).ti,ab,hw,kw.
- 206. ((singl\* or doubl\*) adj (blind\* or dumm\* or mask\*)).ti,ab,hw,kw.
- 207. ((tripl\* or trebl\*) adj (blind\* or dumm\* or mask\*)).ti,ab,hw,kw.
- 208. (control\* adj3 (study or studies or trial\* or group\*)).ti,ab,kw.
- 209. (Nonrandom\* or non random\* or non-random\* or quasi-random\* or quasirandom\*).ti,ab,hw,kw.
- 210. allocated.ti,ab,hw.
- 211. ((open label or open-label) adj5 (study or studies or trial\*)).ti,ab,hw,kw.
- 212. ((equivalence or superiority or non-inferiority or noninferiority) adj3 (study or studies or trial\*)).ti,ab,hw,kw.
- 213. (pragmatic study or pragmatic studies).ti,ab,hw,kw.
- 214. ((pragmatic or practical) adj3 trial\*).ti,ab,hw,kw.
- 215. ((quasiexperimental or quasi-experimental) adj3 (study or studies or trial\*)).ti,ab,hw,kw.
- 216. (phase adj3 (III or "3") adj3 (study or studies or trial\*)).ti,hw,kw.
- 217. or/186-216
- 218. meta-analysis.pt.
- 219. meta-analysis/ or systematic review/ or meta-analysis as topic/ or "meta analysis (topic)"/ or "systematic review (topic)"/ or exp technology assessment, biomedical/
- 220. ((systematic\* adj3 (review\* or overview\*)) or (methodologic\* adj3 (review\* or overview\*))).ti,ab,kw.
- 221. ((quantitative adj3 (review\* or overview\* or synthes\*)) or (research adj3 (integrati\* or overview\*))).ti,ab,kw.
- 222. ((integrative adj3 (review\* or overview\*)) or (collaborative adj3 (review\* or overview\*)) or (pool\* adj3 analy\*)).ti,ab,kw.
- 223. (data synthes\* or data extraction\* or data abstraction\*).ti,ab,kw.
- 224. (handsearch\* or hand search\*).ti,ab,kw.
- 225. (mantel haenszel or peto or der simonian or dersimonian or fixed effect\* or latin square\*).ti,ab,kw.
- 226. (met analy\* or metanaly\* or technology assessment\* or HTA or HTAs or technology overview\* or technology appraisal\*).ti,ab,kw.
- 227. (meta regression\* or metaregression\*).ti,ab,kw.

- 228. (meta-analy\* or metaanaly\* or systematic review\* or biomedical technology assessment\* or bio-medical technology assessment\*).mp,hw.
- 229. (medline or cochrane or pubmed or medlars or embase or cinahl).ti,ab,hw.
- 230. (cochrane or (health adj2 technology assessment) or evidence report).jw.
- 231. (comparative adj3 (efficacy or effectiveness)).ti,ab,kw.
- 232. (outcomes research or relative effectiveness).ti,ab,kw.
- 233. ((indirect or indirect treatment or mixed-treatment) adj comparison\*).ti,ab,kw.
- 234. or/218-233
- 235. 179 or 180 or 181 or 182 or 183 or 184 or 185 or 217 or 234
- 236. 178 not 235
- 237. limit 236 to (human and yr="1999 -Current")

# **Medline**

- 1. exp Pregnancy/
- 2. exp Pregnancy Complications/
- 3. exp Pregnant Women/
- 4. exp Pregnancy Trimesters/
- 5. exp Parturition/
- 6. exp Pregnancy Outcome/
- 7. exp Gravidity/
- 8. exp Parity/
- 9. exp Infant, Newborn/
- 10. exp Fetus/
- 11. pregnan\*.ti,ab,kw.
- 12. (prenatal or "pre natal" or antenatal or "ante natal" or antepartum or "ante partum" or postnatal or "post natal" or postpartum or "post partum" or perinatal or "peri natal" or peripartum or "peri partum").ti,ab,kw.
- 13. (matern\* or mother\* or baby or babies or f?etal or f?etus or neonat\* or newborn or "new born").ti,ab,kw.
- 14. matern\*.ti,ab,kw.
- 15. (birth\* or childbirth).ti,ab,kw.
- 16. (preterm or "pre term").ti,ab,kw.
- 17. gestation\*.ti,ab,kw.
- 18. or/1-17
- 19. (equality or equalities or equity).ti,ab,kw.
- 20. (inequality or inequalities or inequity).ti,ab,kw.
- 21. (disparity or disparities).ti,ab,kw.
- 22. unequal.ti,ab,kw.
- 23. disadvantage\*.ti,ab,kw.
- 24. depriv\*.ti,ab,kw.
- 25. (socioeconomic or "socio economic").ti,ab,kw. or exp Socioeconomic Factors/
- 26. ses.ti,ab,kw.
- 27. (sociodemographic or "socio demographic").ti,ab,kw.
- 28. "social adversity".ti,ab,kw.
- 29. "social class\*".ti,ab,kw.
- 30. "social factors".ti,ab,kw.
- 31. "social capital".ti,ab,kw.
- 32. "social disadvantage".ti,ab,kw.
- 33. "social disparit\*".ti,ab,kw.
- 34. "social exclusion".ti,ab,kw.

- 35. "social inclusion".ti,ab,kw.
- 36. "social gradient\*".ti,ab,kw.
- 37. or/19-36
- 38. "adult educat\*".ti,ab,kw.
- 39. "lifelong learn\*".ti,ab,kw.
- 40. "life long learn\*".ti,ab,kw.
- 41. "adult literacy".ti,ab,kw.
- 42. "university education".ti,ab,kw.
- 43. "educational level\*".ti,ab,kw.
- 44. "educational attainment".ti,ab,kw.
- 45. "educational achievement".ti,ab,kw.
- 46. education\*.ti,ab,kw.
- 47. "low education\*".ti,ab,kw.
- 48. empower\*.ti,ab,kw.
- 49. "social mobility".ti,ab,kw.
- 50. "widen\* participat\*".ti,ab,kw.
- 51. exp Education/
- 52. exp Literacy/
- 53. exp Educational Status/
- 54. exp Social Mobility/
- 55. or/38-54
- 56. unemploy\*.ti,ab,kw.
- 57. workless\*.ti,ab,kw.
- 58. jobless\*.ti,ab,kw.
- 59. income.ti,ab,kw.
- 60. occupation\*.ti,ab,kw.
- 61. "jobseeker's allowance".ti,ab,kw.
- 62. employ\*.ti,ab,kw.
- 63. "job opportunit\*".ti,ab,kw.
- 64. "labo?r market polic\*".ti,ab,kw.
- 65. "vocational train\*".ti,ab,kw.
- 66. "vocational education\*".ti,ab,kw.
- 67. "vocational rehabilitation".ti,ab,kw.
- 68. "economic activity".ti,ab,kw.
- 69. "welfare to work".ti,ab,kw.
- 70. "new deal".ti,ab,kw.
- 71. "universal credit".ti,ab,kw.
- 72. "child benefit".ti,ab,kw.
- 73. welfare.ti,ab,kw.
- 74. exp Unemployment/
- 75. exp Income/
- 76. exp Occupations/
- 77. exp Employment/
- 78. exp Vocational Education/
- 79. exp Social Welfare/
- 80. exp Public Assistance/
- 81. or/56-80
- 82. poverty.ti,ab,kw.
- 83. "low income".ti,ab,kw.
- 84. "low pay".ti,ab,kw.
- 85. prosperity.ti,ab,kw.

- 86. "lone parent\*".ti,ab,kw.
- 87. "single parent\*".ti,ab,kw.
- 88. "sole parent\*".ti,ab,kw.
- 89. ("marital separation" or divorce).ti,ab,kw.
- 90. "social security benefit\*".ti,ab,kw.
- 91. "standard of living".ti,ab,kw.
- 92. "minimum wage".ti,ab,kw.
- 93. "tax credit\*".ti,ab,kw.
- 94. "minimum salar\*".ti,ab,kw.
- 95. "financial hardship".ti,ab,kw.
- 96. "welfare benefit".ti,ab,kw.
- 97. "social welfare\*".ti,ab,kw.
- 98. "poverty trap".ti,ab,kw.
- 99. "tax rebate\*".ti,ab,kw.
- 100. "income support".ti,ab,kw.
- 101. deprivation.ti,ab,kw.
- 102. "disposable income".ti,ab,kw.
- 103. debt.ti,ab,kw.
- 104. indebtedness.ti,ab,kw.
- 105. over-indebtedness.ti,ab,kw.
- 106. credit.ti,ab,kw.
- 107. loan.ti,ab,kw.
- 108. borrow.ti,ab,kw.
- 109. "financial problems\*".ti,ab,kw.
- 110. exp Poverty/
- 111. exp Single Parent/
- 112. exp Divorce/
- 113. exp Social Security/
- 114. exp "Salaries and Fringe Benefits"/
- 115. or/82-114
- 116. "social isolation".ti,ab,kw.
- 117. "social mobility".ti,ab,kw.
- 118. "social network\*".ti,ab,kw.
- 119. "social position\*".ti,ab,kw.
- 120. "social relationship\*".ti,ab,kw.
- 121. "social security".ti,ab,kw.
- 122. "social insurance\*".ti,ab,kw.
- 123. "social status".ti,ab,kw.
- 124. "social stigma".ti,ab,kw.
- 125. "social trend\*".ti,ab,kw.
- 126. exp Social Isolation/
- 127. exp Social Mobility/
- 128. exp Social Networking/
- 129. exp Social Security/
- 130. exp Social Stigma/
- 131. or/116-130
- 132. "car ownership".ti,ab,kw.
- 133. "housing affordability".ti,ab,kw.
- 134. "home own\*".ti,ab,kw.
- 135. "property own\*".ti,ab,kw.
- 136. "housing costs".ti,ab,kw.

- 137. "housing tenure".ti,ab,kw.
- 138. "private renting".ti,ab,kw.
- 139. "owner occupied".ti,ab,kw.
- 140. "social housing".ti,ab,kw.
- 141. neglect.ti,ab,kw.
- 142. overcrowd\*.ti,ab,kw.
- 143. "poor environment".ti,ab,kw.
- 144. "poor housing".ti,ab,kw.
- 145. "social integration".ti,ab,kw.
- 146. "social interaction".ti,ab,kw.
- 147. Housing/ or exp Public Housing/
- 148. exp Crowding/
- 149. or/132-148
- 150. ((regenerat\* or redevelop\* or develop\* or renewal or depriv\* or disadvantag\* or affluent or poor) adj5 (area or neighbo?rhood or communit\*)).ti,ab,kw.
- 151. ((local or urban or new deal) adj5 communit\*).ti,ab,kw.
- 152. "single regeneration budget".ti,ab,kw.
- 153. "area based initiative".ti,ab,kw.
- 154. or/150-153
- 155. 55 or 81 or 115 or 131 or 149 or 154
- 156. 18 and 37 and 155
- 157. Epidemiologic studies/ or exp Epidemiologic Methods/ or epidemiolog\*.ti,ab,kw.
- 158. exp case control studies/ or exp Control Groups/ or exp Matched-Pair Analysis/ or (Case adj3 (control or series or report\* or stud\* or comparison)).ti,ab,kw. or case reports.pt.
- 159. exp cohort studies/ or Cohort\*.ti,ab,kw.
- 160. exp Longitudinal Studies/ or Longitudinal.ti,ab,kw.
- 161. exp Follow-Up Studies/ or (Follow up adj (study or studies)).ti,ab,kw.
- 162. exp Prospective Studies/ or prospective.ti,ab,kw.
- 163. exp Retrospective Studies/ or Retrospective.ti,ab,kw.
- 164. (associat\* adj3 (with or between)).ti,ab,kw.
- 165. exp Prevalence/ or prevalence.ti,ab,kw. or transversal.ti,ab,kw.
- 166. exp Incidence/ or incidence.ti,ab,kw.
- 167. exp Observational Study/ or (observational adj (study or studies)).ti,ab,kw. or exp Cross-Sectional Studies/ or cross sectional.ti,ab,kw.
- 168. exp Logistic Models/ or "logistic model\*".ti,ab,kw.
- 169. or/157-168
- 170. 156 and 169
- 171. exp Randomized Controlled Trial/
- 172. exp "Systematic Review"/
- 173. exp Meta-Analysis/
- 174. exp Clinical Trial/
- 175. (trial or qualitative).ti.
- 176. exp Qualitative Research/
- 177. 171 or 172 or 173 or 174 or 175 or 176
- 178. (adaptive clinical trial or address or autobiography or bibliography or biography or case reports or classical article or clinical conference or clinical trial or clinical trial phase i or clinical trial phase ii or clinical trial phase iii or clinical trial phase iii or clinical trial phase iii or clinical trial phase iv or clinical trial protocol or clinical trial veterinary or collected works or comment or comparative study or congress or congresses or consensus development conference or consensus development conference nih or controlled clinical trial or "corrected and republished article" or dataset or dictionary or directory or duplicate publication or editorial or equivalence trial or evaluation studies or "expression of concern" or festschrift or

government document or guideline or historical article or interactive tutorial or interview or introductory journal article or lecture or legal case or legislation or letter or meta analysis or news or newspaper article or observational study veterinary or overall or patient education handout or periodical index or personal narrative or portrait or practice guideline or pragmatic clinical trial or published erratum or randomized controlled trial or "research support american recovery and reinvestment act" or research support nih extramural or research support nih intramural or research support us govt phs or retracted publication or "retraction of publication" or "review" or "scientific integrity review" or "systematic review" or technical report or twin study or validation studies or video audio media or webcasts).pt.

- 179. (Randomized Controlled Trial or Controlled Clinical Trial or Pragmatic Clinical Trial or Equivalence Trial or Clinical Trial, Phase III).pt.
- 180. Randomized Controlled Trial/
- 181. exp Randomized Controlled Trials as Topic/
- 182. "Randomized Controlled Trial (topic)"/
- 183. Controlled Clinical Trial/
- 184. exp Controlled Clinical Trials as Topic/
- 185. "Controlled Clinical Trial (topic)"/
- 186. Randomization/
- 187. Random Allocation/
- 188. Double-Blind Method/
- 189. Double Blind Procedure/
- 190. Double-Blind Studies/
- 191. Single-Blind Method/
- 131. Single-billa Method/
- 192. Single Blind Procedure/
- 193. Single-Blind Studies/
- 194. Placebos/
- 195. Placebo/
- 196. Control Groups/
- 197. Control Group/
- 198. (random\* or sham or placebo\*).ti,ab,hw,kw.
- 199. ((singl\* or doubl\*) adj (blind\* or dumm\* or mask\*)).ti,ab,hw,kw.
- 200. ((tripl\* or trebl\*) adj (blind\* or dumm\* or mask\*)).ti,ab,hw,kw.
- 201. (control\* adj3 (study or studies or trial\* or group\*)).ti,ab,kw.
- 202. (Nonrandom\* or non random\* or non-random\* or quasi-random\* or quasirandom\*).ti,ab,hw,kw.
- 203. allocated.ti,ab,hw.
- 204. ((open label or open-label) adj5 (study or studies or trial\*)).ti,ab,hw,kw.
- 205. ((equivalence or superiority or non-inferiority or noninferiority) adj3 (study or studies or trial\*)).ti,ab,hw,kw.
- 206. (pragmatic study or pragmatic studies).ti,ab,hw,kw.
- 207. ((pragmatic or practical) adj3 trial\*).ti,ab,hw,kw.
- 208. ((quasiexperimental or quasi-experimental) adj3 (study or studies or trial\*)).ti,ab,hw,kw.
- 209. (phase adj3 (III or "3") adj3 (study or studies or trial\*)).ti,hw,kw.
- 210. or/179-209
- 211. meta-analysis.pt.
- 212. meta-analysis/ or systematic review/ or meta-analysis as topic/ or "meta analysis (topic)"/ or "systematic review (topic)"/ or exp technology assessment, biomedical/
- 213. ((systematic\* adj3 (review\* or overview\*)) or (methodologic\* adj3 (review\* or overview\*))).ti,ab,kw.
- 214. ((quantitative adj3 (review\* or overview\* or synthes\*)) or (research adj3 (integrati\* or overview\*))).ti,ab,kw.

- 215. ((integrative adj3 (review\* or overview\*)) or (collaborative adj3 (review\* or overview\*)) or (pool\* adj3 analy\*)).ti,ab,kw.
- 216. (data synthes\* or data extraction\* or data abstraction\*).ti,ab,kw.
- 217. (handsearch\* or hand search\*).ti,ab,kw.
- 218. (mantel haenszel or peto or der simonian or dersimonian or fixed effect\* or latin square\*).ti,ab,kw.
- 219. (met analy\* or metanaly\* or technology assessment\* or HTA or HTAs or technology overview\* or technology appraisal\*).ti,ab,kw.
- 220. (meta regression\* or metaregression\*).ti,ab,kw.
- 221. (meta-analy\* or metaanaly\* or systematic review\* or biomedical technology assessment\* or bio-medical technology assessment\*).mp,hw.
- 222. (medline or cochrane or pubmed or medlars or embase or cinahl).ti,ab,hw.
- 223. (cochrane or (health adj2 technology assessment) or evidence report).jw.
- 224. (comparative adj3 (efficacy or effectiveness)).ti,ab,kw.
- 225. (outcomes research or relative effectiveness).ti,ab,kw.
- 226. ((indirect or indirect treatment or mixed-treatment) adj comparison\*).ti,ab,kw.
- 227. or/211-226
- 228. 178 or 210 or 227
- 229. 170 not 228
- 230. limit 229 to (humans and yr="1999 -Current")

# **PsycInfo**

- 1. exp Pregnancy/
- 2. exp Birth/
- 3. Gravidity.ti,ab.
- 4. Parity.ti,ab.
- 5. exp Fetus/
- 6. pregnan\*.ti,ab.
- 7. (prenatal or "pre natal" or antenatal or "ante natal" or antepartum or "ante partum" or postnatal or "post natal" or postpartum or "post partum" or perinatal or "peri natal" or peripartum or "peri partum").ti,ab.
- 8. (matern\* or mother\* or baby or babies or f?etal or f?etus or neonat\* or newborn or "new born").ti,ab.
- 9. (birth\* or childbirth).ti,ab.
- 10. (preterm or "pre term").ti,ab.
- 11. gestation\*.ti,ab.
- 12. or/1-11
- 13. (equality or equalities or equity).ti,ab.
- 14. (inequality or inequalities or inequity).ti,ab.
- 15. (disparity or disparities).ti,ab.
- 16. unequal.ti,ab.
- 17. disadvantage\*.ti,ab.
- 18. (socioeconomic or "socio economic").ti,ab.
- 19. exp Socioeconomic Status/ or ses.ti,ab.
- 20. (sociodemographic or "socio demographic").ti,ab.
- 21. exp Childhood Adversity/ or exp Adversity/ or "social adversity".ti,ab.
- 22. exp Social Class/ or "social class\*".ti,ab.
- 23. exp Social Influences/ or "social factors".ti,ab.
- 24. exp Social Capital/ or "social capital".ti,ab.
- 25. exp Disadvantaged/ or "social disadvantage\*".ti,ab.

- 26. exp Social Isolation/ or "social exclusion".ti,ab.
- 27. exp Social Integration/ or exp Social Acceptance/ or "social inclusion".ti,ab.
- 28. "social gradient".ti,ab.
- 29. or/13-28
- 30. "lifelong learn\*".ti,ab.
- 31. "life long learn\*".ti,ab.
- 32. exp Adult Education/ or exp Literacy/ or "adult literacy".ti,ab.
- 33. exp College Students/ or exp Higher Education/ or exp Undergraduate Education/ or "university education".ti,ab.
- 34. exp Educational Attainment Level/ or "educational attainment".ti,ab.
- 35. exp Academic Achievement/ or "educational achievement".ti,ab.
- 36. education\*.ti,ab. or exp Education/
- 37. exp Empowerment/ or empower\*.ti,ab.
- 38. "social mobility".ti,ab. or exp Social Mobility/
- 39. exp Education/
- 40. or/30-39
- 41. unemploy\*.ti,ab.
- 42. workless\*.ti,ab.
- 43. jobless\*.ti,ab.
- 44. income.ti,ab.
- 45. occupation\*.ti,ab.
- 46. "jobseeker's allowance".ti,ab.
- 47. employ\*.ti,ab.
- 48. "vocational train\*".ti,ab.
- 49. "vocational education\*".ti,ab.
- 50. "vocational rehabilitation".ti,ab. or exp Vocational Rehabilitation/
- 51. "economic activity".ti,ab.
- 52. "welfare to work".ti,ab.
- 53. "new deal".ti.ab.
- 54. "universal credit".ti,ab.
- 55. "child benefit".ti,ab.
- 56. welfare.ti,ab.
- 57. exp Unemployment/
- 58. exp Income Level/ or "Income (Economic)"/ or exp Lower Income Level/
- 59. exp Occupations/
- 60. exp Employment Status/
- 61. exp Vocational Education/
- 62. or/41-61
- 63. poverty.ti,ab.
- 64. "low income".ti,ab.
- 65. "low pay".ti,ab.
- 66. prosperity.ti,ab.
- 67. "lone parent\*".ti,ab.
- 68. "single parent\*".ti,ab.
- 69. "sole parent\*".ti,ab.
- 70. ("marital separation" or divorce).ti,ab.
- 71. "social security benefit\*".ti,ab.
- 72. "standard of living".ti,ab.
- 73. "minimum wage".ti,ab.
- 74. ("tax credit\*" or "tax rebate").ti,ab.
- 75. exp Financial Strain/ or "financial hardship".ti,ab.

- 76. ("welfare benefit\*" or "social welfare" or "poverty trap" or "income support" or deprivation or "disposable income" or debt or indebtedness or credit or "over-indebtedness" or loan\* or borrow\* or "financial problem\*").ti,ab.
- 77. exp Poverty/
- 78. exp Divorce/
- 79. exp Social Security/
- 80. exp Salaries/
- 81. or/63-80
- 82. (social\* adj (isolate\* or mobility or network\* or position\* or relationship\* or security or insurance or status or stigma or trend\*)).ti,ab.
- 83. exp Social Status/
- 84. exp Social Isolation/
- 85. exp Social Mobility/
- 86. exp Social Security/
- 87. exp Stigma/
- 88. or/82-87
- 89. ("car own\*" or "housing affordability" or "home own\*" or "property own\*" or "housing cost\*" or "housing tenure" or "private renting" or "owner occupied" or "social housing" or neglect\* or "poor environment" or "poor housing" or "social integration" or "social interaction" or housing or crowding).ti,ab.
- 90. exp Social Integration/
- 91. exp Social Interaction/
- 92. exp Housing/
- 93. exp Crowding/
- 94. or/89-93
- 95. ((regenerat\* or redevelop\* or develop\* or renewal or depriv\* or disadvantag\* or affluent or poor) adj5 (area or neighbo?rhood or communit\*)).ti,ab.
- 96. ((local or urban or new deal) adj5 communit\*).ti,ab.
- 97. "single regeneration budget".ti,ab.
- 98. "area based initiative".ti,ab.
- 99. or/95-98
- 100. 40 or 62 or 81 or 88 or 94 or 99
- 101. exp Epidemiology/ or Epidemiolog\*.ti,ab.
- 102. exp Experimental Controls/ or (Case adj3 (control or series or report\* or stud\* or comparison)).ti,ab.
- 103. cohort\*.ti,ab.
- 104. Longitudinal.ti,ab. or exp Longitudinal Studies/
- 105. FollowUp Studies/ or (Follow up adj (study or studies)).ti,ab.
- 106. Prospective.ti,ab. or exp Prospective Studies/
- 107. Retrospective.ti,ab. or exp Retrospective Studies/
- 108. (associat\* adj3 (with or between)).ti,ab.
- 109. (prevalence or transversal or incidence).ti,ab.
- 110. (observational adj (study or studies)).ti,ab.
- 111. "cross sectional".ti,ab.
- 112. "logistic model\*".ti,ab.
- 113. or/101-112
- 114. 12 and 29 and 100
- 115. 113 and 114
- 116. (Randomized Controlled Trial or Controlled Clinical Trial or Pragmatic Clinical Trial or Equivalence Trial or Clinical Trial, Phase III).pt.
- 117. Randomized Controlled Trial/

- 118. exp Randomized Controlled Trials as Topic/
- 119. "Randomized Controlled Trial (topic)"/
- 120. Controlled Clinical Trial/
- 121. exp Controlled Clinical Trials as Topic/
- 122. "Controlled Clinical Trial (topic)"/
- 123. Randomization/
- 124. Random Allocation/
- 125. Double-Blind Method/
- 126. Double Blind Procedure/
- 127. Double-Blind Studies/
- 128. Single-Blind Method/
- 129. Single Blind Procedure/
- 130. Single-Blind Studies/
- 131. Placebos/
- 132. Placebo/
- 133. Control Groups/
- 134. Control Group/
- 135. (random\* or sham or placebo\*).ti,ab,hw,kw.
- 136. ((singl\* or doubl\*) adj (blind\* or dumm\* or mask\*)).ti,ab,hw,kw.
- 137. ((tripl\* or trebl\*) adj (blind\* or dumm\* or mask\*)).ti,ab,hw,kw.
- 138. (control\* adj3 (study or studies or trial\* or group\*)).ti,ab,kw.
- 139. (Nonrandom\* or non random\* or non-random\* or quasi-random\* or quasirandom\*).ti,ab,hw,kw.
- 140. allocated.ti,ab,hw.
- 141. ((open label or open-label) adj5 (study or studies or trial\*)).ti,ab,hw,kw.
- 142. ((equivalence or superiority or non-inferiority or noninferiority) adj3 (study or studies or trial\*)).ti,ab,hw,kw.
- 143. (pragmatic study or pragmatic studies).ti,ab,hw,kw.
- 144. ((pragmatic or practical) adj3 trial\*).ti,ab,hw,kw.
- 145. ((quasiexperimental or quasi-experimental) adj3 (study or studies or trial\*)).ti,ab,hw,kw.
- 146. (phase adj3 (III or "3") adj3 (study or studies or trial\*)).ti,hw,kw.
- 147. or/116-146
- 148. meta-analysis.pt.
- 149. meta-analysis/ or systematic review/ or meta-analysis as topic/ or "meta analysis (topic)"/ or "systematic review (topic)"/ or exp technology assessment, biomedical/
- 150. ((systematic\* adj3 (review\* or overview\*)) or (methodologic\* adj3 (review\* or overview\*))).ti,ab,kw.
- 151. ((quantitative adj3 (review\* or overview\* or synthes\*)) or (research adj3 (integrati\* or overview\*))).ti,ab,kw.
- 152. ((integrative adj3 (review\* or overview\*)) or (collaborative adj3 (review\* or overview\*)) or (pool\* adj3 analy\*)).ti,ab,kw.
- 153. (data synthes\* or data extraction\* or data abstraction\*).ti,ab,kw.
- 154. (handsearch\* or hand search\*).ti,ab,kw.
- 155. (mantel haenszel or peto or der simonian or dersimonian or fixed effect\* or latin square\*).ti,ab,kw.
- 156. (met analy\* or metanaly\* or technology assessment\* or HTA or HTAs or technology overview\* or technology appraisal\*).ti,ab,kw.
- 157. (meta regression\* or metaregression\*).ti,ab,kw.
- 158. (meta-analy\* or metaanaly\* or systematic review\* or biomedical technology assessment\* or bio-medical technology assessment\*).mp,hw.
- 159. (medline or cochrane or pubmed or medlars or embase or cinahl).ti,ab,hw.

- 160. (cochrane or (health adj2 technology assessment) or evidence report).jw.
- 161. (comparative adj3 (efficacy or effectiveness)).ti,ab,kw.
- 162. (outcomes research or relative effectiveness).ti,ab,kw.
- 163. ((indirect or indirect treatment or mixed-treatment) adj comparison\*).ti,ab,kw.
- 164. or/148-163
- 165. 147 or 164
- 166. 115 not 165

#### Scopus search

(((TITLE-ABS(pregnan\* or parturition or gravidity or parity or fetus or foetus or fetal or foetal or prenatal or {pre natal} or antenatal or {ante natal} or antepartum or {ante partum} or postnatal or {post natal} or postpartum or {post partum} or perinatal or {peri natal} or peripartum or {peri partum} or matern\* or mother\* or baby or babies or neonat\* or newborn\* or {new born} or birth\* or childbirth\* or preterm or {pre term} or gestat\*)) and (TITLE-ABS(equality or equalities or equity or inequality or inequalities or inequity or disparity or disparities or gap\* or gradient\* or unequal or disadvantage\* or depriv\* or variation\* or socioeconomic\* or {socio economic} or ses or sociodemographic or {socio demographic}) or TITLE-ABS(social W/1 (adversity or class or factors or capital or disadvantage or disparit\* or exclusion or inclusion or gradient))) and ((TITLE-ABS(educat\* or {lifelong learning} or {life long learning} or literacy or empower\* or {social mobility} or (widen\* W/1 participat\*))) or (TITLE-ABS(unemploy\* or workless\* or jobless\* or occupation\* {jobseeker's allowance) or employ\* or (job W/1 opportunit\*) or {labour market policy} or (vocational W/1 (train\* or education or rehabilitation)) or {economic activity} or {welfare to work} or {new deal} or {universal credit} or {child benefit} or welfare or income or {social welfare} or {public assistance})) or (TITLE-ABS(poverty or income or pay or prosperity or {lone parent} or {single parent} or {sole parent} or {marital separation} or divorce or {social security} or {standard of living} or {minimum wage} or {tax credit} or salary or {financial hardship} or {welfare benefit} or {social welfare} or {tax rebate} or deprivation or debt or indebtedness or {over-indebtedness} or credit or loan or borrow or {financial problems})) or (TITLE-ABS(social W/1 (isolation or mobility or network\* or position\* or relationship or security or insurance or status or stigma or trend))) or (TITLE-ABS({car ownership} or ((home or property) W/1 owner\*) or (housing W/1 (costs or affordability or tenure)) or {private renting} or {owner occupied} or (social W/1 (housing or integration or interaction)) or neglect\* or overcrowd\* or (poor W/1 (environment or housing)) or {public housing} or crowding)) or ((TITLE-ABS((regenerat\* or redevelop\* or develop\* or renewal or depriv\* or disadvantag\* or affluent or poor) W/5 (area or neighbourhood or neighborhood or communit\*))) or (TITLE-ABS(((local or urban or {new deal}) W/5 communit\*) or {single regeneration budget} or {area based initiative}))))) and (PUBYEAR > 1999)) and (TITLE-ABS(epidemiolog\* or (case W/3 (control or series or report or stud\* or comparison)) or {control group} or cohort\* or longitudinal or (follow-up W/1 (study or studies)) or prospective or retrospective or (associat\* W/3 (with or between)) or prevalence or transversal or incidence or (observational W/1 (study or studies)) or {cross sectional} or {logistic model})) AND NOT INDEX(medline)

# Supplementary appendix S3: Grey literature sources

Grey literature searches comprising key data sources were screened for relevance. These were:

- National Perinatal Epidemiology Unit (including the Policy Research Unit in Maternal Health and Care (PRU-MHC) and SHEER (Social Sciences, Health Economics and Epidemiological Research));
- National Maternity and Perinatal Audit;
- ChiMat (the National Child and Maternal Health Unit);
- Royal College of Midwifery;
- Royal College of Obstetricians and Gynaecologists;
- Royal College of Paediatrics and Child Health;
- Centre for Maternal and Child Enquires (CMACE);
- The Confidential Enquiry into Maternal and Child Health (CEMACH).
- Public health organisations and national statistical record offices (e.g. the Office for National Statistics, National Records of Scotland) were also searched using keywords (e.g. pregnancy/deprivation).

Experts in key organisations in each of the countries were also contacted to identify whether there were additional relevant literature not identified in the electronic database or grey literature searches.

# Supplementary appendix S4: Data extraction components

# Study characteristics (reported in Table 1):

- Citation
- Year published
- Country of study
- Study design
- Study period
- Registry/data source
- Population description
- Total sample size
- Inequality exposure
- Pregnancy outcome
- Aims and objectives (not reported in this manuscript)
- Inclusion and exclusion criteria (not reported in this manuscript)
- Contact details of author (not reported in this manuscript)

# Results (reported in supplementary results tables)

- Pregnancy outcome (definition)
- Sample size for each comparison
- Exposure variable comparison group and exposed group (definitions)
- Result (definition of measure, effect size, measure of variance, adjustments made)

**Supplementary appendix S5:** Contact with study authors to request additional information

The following table details contact made with study authors. Contact was sought to obtain additional data not available online, to improve the quality of data extraction, or to increase the number of outcomes from the primary study included in our review (which involved requesting frequency data to recalculate odds ratios). The requests to national statistical organisations proved successful, and pre-2000 data was provided in scanned (or digitised form). However, other data requests querying outcomes or requesting frequency data were generally unsuccessful (only one of the four authors replied).

Author/ publication	Issue and steps taken to contact author
Patel et al. (2005) <sup>1</sup>	Paper described a 'work per week (hours/50)' outcome, with no
	further details provided in the text.
	KT email R. Patel 28.02.2020. Email bounced back. Contacted 'Avon
	Longitudinal Study of Parents and Children'. No reply.
Snelgrove et al. (2015) <sup>2</sup>	Requested raw frequency data for PTB by education, income and
	housing tenure as reference categories were for the most deprived
	groups (e.g. lowest income, unowned/rented housing and below secondary education).
	KT email J. Snelgrove on 29.11.2019 and again on 11.12.2020. No reply.
Niedhammer et al. (2012) <sup>3</sup>	Hazard ratios used in paper for education, rented home and crowded
, ,	home. Requested frequencies to calculate own odds ratios.
	KT emailed I. Niedhammer on 15.01.2020. No reply.
Clemens and Dibben	Clarification required regarding odds ratios for preterm birth.
(2017) <sup>4</sup>	MM email C. Dibben on 21.05.2020. C. Dibben replied on 21.05.2020
	confirming interpretation of Table 1.
National Records of	Contacted National Records Scotland
Scotland (NRS) <sup>5</sup>	(https://www.nrscotland.gov.uk/about-us/contact-us) to obtain a
	bespoke data request.
	KT received unpublished ad-hoc breakdown of death registration data
	on 10.01.20.
Office for National	Requested scanned copies of live births and infant deaths between
Statistics (ONS) <sup>6</sup>	1990 and 2000 (which are only available in printed versions).
	KT received scanned copies of relevant sections of records from the
	ONS (on 9.12.2019).
National Perinatal	Requested scanned copies of live births and infant deaths pre-1993
Reporting System (NPRS) <sup>7</sup>	(which are not available online).
	KT received scanned copies of relevant sections of records from the
	Economic and Social Research Institute (on 19.12.2019).

#### References:

- 1. Patel RR, Peters TJ, Murphy DJ. Prenatal risk factors for Caesarean section. Analyses of the ALSPAC cohort of 12 944 women in England. *International Journal of Epidemiology* 2005;34(2):353-67.
- Snelgrove JW, Murphy KE. Preterm birth and social inequality: assessing the effects of material and psychosocial disadvantage in a UK birth cohort. Acta Obstetricia et GRecords ynecologica Scandinavica 2015;94(7):766-75.

- 3. Niedhammer I, Murrin C, O'Mahony D, et al. Explanations for social inequalities in preterm delivery in the prospective Lifeways cohort in the Republic of Ireland. *European Journal of Public Health* 2012;22(4):533-38.
- 4. Clemens T, Dibben C. Living in stressful neighbourhoods during pregnancy: an observational study of crime rates and birth outcomes. European Journal of Public Health 2017;27(2):197-202.
- 5. National Records of Scotland. Numbers of births, stillbirths and neonatal deaths, registered in Scotland in each year from 1990 to 2018 [bespoke request]. Edinburgh: National Records of Scotland, 2019.
- 6. Office for National Statistics. Mortality Statistics: Childhood, infant and perinatal, England and Wales (1990 2007). Newport, Wales, 1990 - 2017.
- 7. National Perinatal Reporting System. Perinatal Statistics. Dublin, Republic of Ireland, 1990-3, 1999-2016.

# Supplementary appendix S6: Newcastle-Ottawa scale

# Cohort studies

#### **Selection** (note: exposure is individual socio-economic determinants)

- 1) Representativeness of the exposed cohorta
  - a) truly representative of the average maternal population<sup>d</sup> in the community \*
  - b) somewhat representative of the average maternal population<sup>d</sup> in the community \*
  - c) selected group of users e.g. those with low education level or low income etc.<sup>d</sup>
  - d) no description of the derivation of the cohort
- 2) Selection of the non-exposed cohorta
  - a) drawn from the same community as the exposed cohort \*
  - b) drawn from a different source
  - c) no description of the derivation of the non-exposed cohort
- 3) Ascertainment of exposure<sup>b</sup>
  - a) secure record (e.g. explicitly measured inequality d)  $^\star$
  - b) structured interview e.g. validated self-report<sup>d</sup>
  - c) any self-report
  - d) no description

# Comparability

- 4) Comparability of cohorts on the basis of the design or analysis<sup>c,e</sup>
  - a) study controls for smoking<sup>d</sup> \*
  - b) study controls for any additional factor \*
  - c) no adjustments made

# Outcome (note: outcome is pregnancy health outcomes for mother and baby)

- 5) Assessment of outcomeb
  - a) independent blind assessment \*
  - b) record linkage
  - c) self-report
  - d) no description
- 6) Was follow-up long enough for outcomes to occur<sup>b</sup>
  - a) yes (select an adequate follow up period for outcome of interest: all women followed up until 28 days after delivery<sup>d</sup>) \*
  - b) no
- 7) Adequacy of follow up of cohorts<sup>a</sup>
  - a) complete follow up all subjects accounted for \*
  - b) subjects lost to follow up unlikely to introduce bias small number lost >80%<sup>d</sup> follow up, or description provided of those lost) \*
  - c) follow up rate < 80%<sup>d</sup> and no description of those lost
  - d) no statement

Total number of stars (out of a possible 8 stars):

Note: A study can be awarded a maximum of one star for each numbered item within the Selection and Outcome categories. A maximum of two stars can be given for Comparability.

# Footnote:

- a) Questions assessing selection bias
- b) Questions assessing information bias
- c) Questions assessing confounding
- d) Red font indicates where the form was adapted to make questions relevant to this systematic review.
- e) Original question 4 "Demonstration that outcome of interest was not present at start of study" in the original scale is not applicable to this review as the outcomes relate to pregnancy and therefore by nature did not exist at the start of the study. Therefore, this item has been removed from the scale. The denominator value for the maximum number of stars a study can be awarded has been reduced from 9 to 8 due to the removal of the original question 4.

#### Case-control studies

Selection (note: outcome is pregnancy health outcomes for mother and baby)

- 1) Is the case definition adequate<sup>a</sup>
  - a) yes, with independent validation \*
  - b) yes, e.g. record linkage or based on self-reports
  - c) no description
- 2) Representativeness of the cases<sup>a</sup>
  - a) consecutive or obviously representative series of cases \*
  - b) potential for selection biases or not stated.
- 3) Selection of controls<sup>a</sup>
  - a) community controls \*
  - b) hospital controls
  - c) no description
- 4) Definition of controls<sup>a</sup>
  - a) no history of disease (endpoint) \*
  - b) no description of source

#### Comparability

- 5) Comparability of cases and controls on the basis of the design or analysis<sup>c</sup>
  - a) study controls for smoking<sup>d</sup> \*
  - b) study controls for any additional factor\*
  - c) no adjustments<sup>d</sup>

# Exposure (note: exposure is individual socio-economic determinants)

- 6) Assessment of exposureb
  - a) secure record \*
  - b) structured interview where blind to case/control status\*
  - c) interview not blinded to case/control status
  - d) written self-report or medical record only
  - e) no description
- 7) Same method of ascertainment for cases and controls<sup>b</sup>
  - a) yes \*
  - b) no
- 8) Non response rateb
  - a) same rate for both groups \*
  - b) non respondents described
  - c) rate different and no designation

Total number of stars (out of a possible 9 stars):

Note: A study can be awarded a maximum of one star for each numbered item within the Selection and Outcome categories. A maximum of two stars can be given for Comparability.

#### Footnote:

- a) Questions assessing selection bias.
- b) Questions assessing comparability.
- c) Questions assessing confounding.
- d) Red font indicates where the form was adapted to make questions relevant to this systematic review.

#### References:

 Wells GA, Shea B, O'Connell D, Peterson J, Welch V, Losos M, et al. The Newcastle-Ottawa Scale (NOS) for assessing the quality of nonrandomised studies in meta-analyses 2019 [Available from: http://www.ohri.ca/programs/clinical\_epidemiology/oxford.a

# Supplementary appendix S7: List of excluded articles

No articles were excluded based on language alone. All publications were screened at title/abstract level, regardless of language. Google Translate was used to assess study if title/abstract was not available in English. As the focus of this paper was studies from the UK/ROI, all included studies were in English. If abstracts were screened at title/abstract stage, without full accompanying papers, then contact with study authors would have been sought if the paper looked potentially relevant.

Detailed below are full references for all excluded articles. Articles are excluded for one of the following reasons (in order of hierarchical importance as set out below):

- 1. The paper focuses on an excluded patient population (n=121)
- 2. The paper only details data from a restricted population/sub-group (n=180)
- 3. The paper details a study conducted in an excluded setting (n=279)
- 4. No deprivation indicators included (n=233)
- 5. The paper reports aggregate-level measures of deprivation reported only (n=70)
- 6. No health outcomes of relevance are described (n=434)
- 7. The paper is not a primary observational study (includes systematic reviews) (n=67)
- 8. The paper is an exact duplicate (n=4)
- 9. The paper describes a conference abstract only (n=10)

Reason for	References
exclusion	Herefelices
	Abdollahi, F., Agajani-Delavar, M., Zarghami, M., Lye, M.S., 2016. Postpartum mental health in first-time mothers: A cohort
The paper focuses	study. Iranian Journal of Psychiatry and Behavioral Sciences 10 (1) (no pagination).
on an excluded	Acquavita, S.P., Talks, A., Fiser, K., 2017. Facilitators and Barriers to Cigarette Smoking While Pregnant for Women With Substance Use Disorders. Nicotine & Tobacco Research 19:555-61.
patient population	Adamek, R., Florek, E., Piekoszowski, W., Breborowicz, G.H., 2004. The socio-economic status of women smoking during
(n=121)	pregnancy and birth weight of their newborns. [Polish]. Przeglad Lekarski 61:1006-11.
	Adynski, H., Zimmer, C., Thorp, J., Santos, H.P., 2019. Predictors of psychological distress in low-income mothers over the first postpartum year. Research in Nursing & Health 42:205-16.
	Ajami, M., Abdollahi, M., Salehi, F., Oldewage-Theron, W., Jamshidi-Naeini, Y., 2018. The association between household socioeconomic status, breastfeeding, and infants' anthropometric indices. International Journal of Preventive Medicine 9 (1) (no pagination).
	Akkaya, H., Buke, B., 2018a. Characteristic of first fetal movement maternal perception and the relationship with pregnancy outcomes at term. [Turkish]. Zeynep Kamil Tip Bulteni 49:214-17.
	Akkaya, H., Buke, B., 2018b. A frequently asked question: Is it normal not to feel my baby's movements yet? Journal of the Chinese Medical Association 81:742-46.
	Akman, C., Uguz, F., Kaya, N., 2007. Postpartum-onset major depression is associated with personality disorders.  Comprehensive Psychiatry 48:343-47.
	Al-Shahethi, A.H., Bulgiba, A., Zaki, R.A., Radman Al-Dubai, S.A., Al-Surimi, K.M., Al-Serouri, A.A., 2018. Neonatal Mortality in the Eastern Mediterranean Region: Socio-Demographic, Economic and Perinatal Factors, 1990-2013. Iranian Journal of Pediatrics 28:Jan-13.
	Alessie, R., Angelini, V., Mierau, J.O., Viluma, L., 2018. Economic downturns and infant health. Economics & Human Biology 30:162-71.
	Alhusen, J.L., Gross, D., Hayat, M.J., Rose, L., Sharps, P., 2012. The Role of Mental Health on Maternal-Fetal Attachment in Low-Income Women. JOGNN: Journal of Obstetric, Gynecologic & Neonatal Nursing 41:E71-81.
	Alhusen, J.L., Hayat, M.J., Gross, D., 2013. A longitudinal study of maternal attachment and infant developmental outcomes.  Archives of Women's Mental Health 16:521.
	Alleman, B.W., Bell, E.F., Li, L., Dagle, J.M., Smith, P.B., Ambalavanan, N., Laughon, M.M., Stoll, B.J., Goldberg, R.N., et al., 2013. Individual and center-level factors affecting mortality among extremely low birth weight infants. Pediatrics 132:e175-e84.
	Althabe, F., Sosa, C., Belizán, J.M., Gibbons, L., Jacquerioz, F., Bergel, E., 2006. Cesarean section rates and maternal and neonatal mortality in low-, medium-, and high-income countries: an ecological study. Birth: Issues in Perinatal Care 33:270-77.
	Ammerman, R., Altaye, M., Putnam, F., Teeters, A., Zou, Y., Ginkel, J., 2015. Depression improvement and parenting in low-income mothers in home visiting. Archives of Women's Mental Health 18:555-63.
	Ancel, P.Y., Saurel-Cubizolles, M.J., Di Renzo, G.C., Papiernik, E., Breart, G., 1999. Social differences of very preterm birth in Europe: interaction with obstetric history. Europop Group. American Journal of Epidemiology 149:908-15.
	Anderson, C., Perez, C., 2015. Adolescent Psychological Birth Trauma Following Cesarean Birth. Pediatric Nursing 41:78-83. Andersson, S.W., Niklasson, A., Lapidus, L., Hallberg, L., Bengtsson, C., Hulthén, L., 2000. Sociodemographic characteristics
	influencing birth outcome in Sweden, 1908-1930. Birth variables in the Population Study of Women in Gothenburg.  Journal of Epidemiology & Community Health: 269-78.
	Andersson, T., Bergstrom, S., Hogberg, U., 2000a. Swedish maternal mortality in the 19th century by different definitions:  Previous stillbirths but not multiparity risk factor for maternal death. Acta Obstetricia et Gynecologica Scandinavica
	79:679-86.

- Andersson, T., Hogberg, U., Bergstrom, S., 2000b. Community-based prevention of perinatal deaths: Lessons from nineteenth-century Sweden. International Journal of Epidemiology 29:542-48.
- Anonymous, 2005. Infant and perinatal mortality by social and biological factors, 2004. Health statistics quarterly / Office for National Statistics:62-66.
- Appleton, A.A., Kiley, K., Holdsworth, E.A., Schell, L.M., 2019. Social Support During Pregnancy Modifies the Association Between Maternal Adverse Childhood Experiences and Infant Birth Size. Maternal & Child Health Journal 23:408-15.
- Archanjo Ferraro, A., Rohde, L.A., Vanoni Polanczyk, G., Argeu, A., Miguel, E.C., Ferraz Ellero Grisi, S.J., Fleitlich-Bilyk, B., Ferraro, A.A., Polanczyk, G.V., et al., 2017. The specific and combined role of domestic violence and mental health disorders during pregnancy on new-born health. BMC Pregnancy & Childbirth 17:01-Oct.
- Arikan, I., Barut, A., Gezer, S., Basaran, M., Harma, M., Bayar, U., 2010. Evaluation of the cesarean section cases: A 5-year experience. [Turkish]. Turkiye Klinikleri Jinekoloji Obstetrik 20:155-60.
- Arntzen, A., Mortensen, L., Schnor, O., Cnattingius, S., Gissler, M., Andersen, A.M.N., 2008. Neonatal and postneonatal mortality by maternal education A population-based study of trends in the Nordic countries, 1981-2000. European Journal of Public Health 18:245-51.
- Arntzen, A., Samuelsen, S.O., Bakketeig, L.S., Stoltenberg, C., 2004. Socioeconomic status and risk of infant death: A population-based study of trends in Norway, 1967-1998. [Norwegian]. Tidsskrift for den Norske Laegeforening 124:2904-06.
- Arntzen, A., Samuelsen, S.O., Daltveit, A.K., Stoltenberg, C., 2006. Post-neonatal mortality in Norway 1969-95: A cause-specific analysis. International Journal of Epidemiology 35:1083-89.
- Astone, N.M., Misra, D., Lynch, C., 2007. The effect of maternal socio-economic status throughout the lifespan on infant birthweight. Paediatric and Perinatal Epidemiology 21:310-18.
- Atar Gurel, S., Gurel, H., 2000. The evaluation of determinants of early postpartum low mood: The importance of parity and inter-pregnancy interval. European Journal of Obstetrics and Gynecology and Reproductive Biology 91:21-24.
- Atreya, M., Muglia, L., Greenberg, J., DeFranco, E., 2017. Racial Differences in the Influence of Interpregnancy Interval on Fetal Growth. Maternal & Child Health Journal 21:562-70.
- Attanasio, L.B., Kozhimannil, K.B., Srinivas, S.K., Kjerulff, K.H., 2017. Concordance between Women's Self-Reported Reasons for Cesarean Delivery and Hospital Discharge Records. Womens Health Issues 27:329-35.
- Attar, M.A., Hanrahan, K., Lang, S.W., Gates, M.R., Bratton, S.L., 2006. Pregnant mothers out of the perinatal regionalization's reach. Journal of Perinatology 26:210-14.
- Auger, N., Abrahamowicz, M., Wynant, W., Lo, E., 2014. Gestational age-dependent risk factors for preterm birth: associations with maternal education and age early in gestation. European Journal of Obstetrics & Gynecology & Reproductive Biology 176:132-36.
- Auger, N., Park, A.L., Harper, S., Daniel, M., Roncarolo, F., Platt, R.W., 2012. Educational inequalities in preterm and term small-for-gestational-age birth over time. Annals of Epidemiology 22:160-7.
- Bai, J., Wong, F.W., Bauman, A., Mohsin, M., 2002. Parity and pregnancy outcomes. American Journal of Obstetrics and Gynecology 186:274-78.
- Bal, M., Şahin Ersoy, G., Demirtaş, Ö., Kurt, S., Taşyurt, A., 2016. Vitamin D deficiency in pregnancy is not associated with diabetes mellitus development in pregnant women at low risk for gestational diabetes. Turk Jinekoloji ve Obstetrik Dernegi Dergisi 13:23-26.
- Balik, G., Tekin, Y.B., Kağıtcı, M., 2015. Is there relationship between social support, psychological distress, mood disorders and emesis gravidarum? Journal of Obstetrics & Gynaecology 35:737-40.
- Basso, O., Olsen, J., Christensen, K., 1999. Study of environmental, social, and paternal factors in preterm delivery using sibs and half sibs. A population-based study in Denmark. Journal of Epidemiology & Community Health:20-23.
- Basso, O., Olsen, J., Johansen, A.M.T., Christensen, K., 1997. Change in social status and risk of low birth weight in Denmark: population based cohort study. BMJ 315:1498-502.
- Beeghly, M., Olson, K.L., Weinberg, M.K., Pierre, S.C., Downey, N., Tronick, E.Z., 2003. Prevalence, stability, and sociodemographic correlates of depressive symptoms in black mothers during the first 18 months postpartum. Maternal & Child Health Journal 7:157-68.
- Bell, R., Glinianaia, S.V., Tennant, P.W.G., Bilous, R.W., Rankin, J., 2012. Peri-conception hyperglycaemia and nephropathy are associated with risk of congenital anomaly in women with pre-existing diabetes: A population-based cohort study Diabetologia 55:936-47.
- Birkeland, R., Thompson, J., Phares, V., 2005. Adolescent Motherhood and Postpartum Depression. Journal of Clinical Child and Adolescent Psychology 34:292-300.
- Borkowski, W., Mielniczuk, H., 2006. Length of postpartum women hospital stay. [Polish]. Przeglad Epidemiologiczny 60:163-70.
- Boss, D.J., Timbrook, R.E., Fort Wayne Medical Education Research, G., 2001. Clinical obstetric outcomes related to continuity in prenatal care. Journal of the American Board of Family Practice 14:418-23.
- Cage, R.A., Foster, J., 2002. Overcrowding and infant mortality: A tale of two cities. Scottish Journal of Political Economy 49:129-49.
- Campana, H., Rittler, M., Gili, J.A., Poletta, F.A., Pawluk, M.S., Gimenez, L.G., Cosentino, V.R., Castilla, E.E., Camelo, J.S., 2017. Association between a Maternal History of Miscarriages and Birth Defects. Birth Defects Research 109:254-61.
- Castiglioni, L., Schmiedeberg, C., 2018. Joint effect of education and age at childbirth on the risk of caesarean delivery: findings from Germany 2008-2015. Public Health (Elsevier) 155:01-Jul.
- Catalano, R., Hansen, H.T., Hartig, T., 1999. The ecological effect of unemployment on the incidence of very low birthweight in Norway and Sweden. Journal of Health and Social Behavior 40:422-28.

  Collingwood Bakeo, A., Clarke, L., 2006. Risk factors for low birthweight based on birth registration and census information,
- Collingwood Bakeo, A., Clarke, L., 2006. Risk factors for low birthweight based on birth registration and census information, England and Wales, 1981-2000, Health Statistics Quarterly / Office for National Statistics. Office for National Statistics, pp. 15-21.
- D'Onfrio, B.M., Class, Q.A., Rickert, M.E., Larsson, H., Långström, N., Lichtenstein, P., 2013. Preterm birth and mortality and morbidity: a population-based quasi-experimental study. JAMA Psychiatry 70:1231-40.
- Dolatian, M., Sharifi, N., Mahmoodi, Z., 2018. Relationship of socioeconomic status, psychosocial factors, and food insecurity with preterm labor: A longitudinal study. International Journal of Reproductive BioMedicine 16:563-70.
- Dominguez-Berjon, M.F., Benach, J., Garcia-Arcal, M.D., Borrell, C., 1999. Infant and perinatal mortality in Spain 1981-1991: Interprovincial variations in Autonomous Communities with extreme economic levels. European Journal of Epidemiology 15:723-29.
- Dummer, T.J.B., Dickinson, H.O., Parker, L., 2003. Prevalence of adverse pregnancy outcomes around hazardous industrial sites in Cumbria. north-west England. 1950-93. Paediatric and Perinatal Epidemiology 17:250-55.
- Eizaguirre-Garcia, D., Rodriguez-Andres, C., Watt, G.C., 2000. Congenital anomalies in Glasgow between 1982 and 1989 and chromium waste. Journal of Public Health Medicine 22:54-8.

- Elovainio, M., Hakulinen, C., Pulkki-Råback, L., Virtanen, M., Josefsson, K., Jokela, M., Vahtera, J., Kivimäki, M., 2017.
  Contribution of risk factors to excess mortality in isolated and lonely individuals: an analysis of data from the UK
  Biobank cohort study. The Lancet Public Health 2:e260-e66.
- Evans, M.A., Rosen, L.N., 2000. Demographic and psychosocial risk factors for preterm delivery in an active duty pregnant population. Military Medicine 165:49-53.
- Fardin Fiorotti, K., Marques Goulart, J., Ferreira de Almeida Barbosa, B.L., Canicali Primo, C., de Fátima Almeida Lima, E., Marabotti Costa Leite, F., 2019. Anxiety in puerperae in high risk maternity hospital Journal of Nursing UFPE / Revista de Enfermagem UFPE 13:1300-07.
- Fonseca, S.C., Flores, P.V.G., Camargo, K.R., Pinheiro, R.S., Coeli, C.M., 2017. Maternal education and age: inequalities in neonatal death. Revista de Saude Publica 51:94.
- Froen, J.F., Arnestad, M., Frey, K., Vege, A., Saugstad, O.D., Stray-Pedersen, B., 2001. Risk factors for sudden intrauterine unexplained death: epidemiologic characteristics of singleton cases in Oslo, Norway, 1986-1995. American Journal of Obstetrics & Gynecology 184:694-702.
- Gavin, A.R., Thompson, E., Rue, T., Guo, Y., Gavin, A.R., Thompson, E., Rue, T., Guo, Y., 2012. Maternal early life risk factors for offspring birth weight: findings from the add health study. Prevention Science 13:162-72.

  Giani, U., Bruzzese, D., Pugliese, A., Saporito, M., Triassi, M., 2011. [Risk factors analysis for elective caesarean section in
- Giani, U., Bruzzese, D., Pugliese, A., Saporito, M., Triassi, M., 2011. [Risk factors analysis for elective caesarean section in Campania region (Italy)]. [Italian]. Epidemiologia e Prevenzione 35:101-10.
- Gisselmann, M.D., Hemström, O., 2008. The contribution of maternal working conditions to socio-economic inequalities in birth outcome. Social Science & Medicine 66:1297-309.
- Gnavi, R., Costa, G., 2002. Pregnancy outcome, infant mortality and mother's education in Piedmont from 1980 to 1995. [Italian]. Epidemiologia e Prevenzione 26:225-33.
- Guihard, P., Blondel, B., 2001. [Factors associated with cesarean section in France. Results from the 1995 National Perinatal Survey]. Journal de Gynecologie, Obstetrique et Biologie de la Reproduction 30:444-543.
- Health, C.E.i.M.a.C., 2008. Why Children Die: A Pilot Study, in: Gale, P. (Ed.). Confidential Enquiry into Maternal and Child Health, London, pp. 1-113.
- Hunker, D.F., Patrick, T.E., Albrecht, S.A., Wisner, K.L., 2009. Is difficult childbirth related to postpartum maternal outcomes in the early postpartum period? Archives of Women's Mental Health 12:211-19.
- Jansen, P.W., Tiemeier, H., Jaddoe, V.W., Hofman, A., Steegers, E.A., Verhulst, F.C., Mackenbach, J.P., Raat, H., 2009. Explaining educational inequalities in preterm birth: the generation r study. Archives of Disease in Childhood -- Fetal & Neonatal Edition 94:F28-34.
- Juárez, S., Revuelta-Eugercios, B.A., Ramiro-Fariñas, D., Viciana-Fernández, F., 2014. Maternal Education and Perinatal Outcomes Among Spanish Women Residing in Southern Spain (2001-2011). Maternal and Child Health Journal 18:1814-22.
- Kambale Mastaki, J., 2012. Social predictors of caesarean section births in Italy. African Health Sciences 11:560-65. Koller, D., Lack, N., Mielck, A., 2009. [Social differences in the utilisation of prenatal screening, smoking during pregnancy
- and birth weight--empirical analysis of data from the Perinatal Study in Bavaria (Germany)]. Gesundheitswesen 71:10Aug.
- Kottwitz, A., 2014. Mode of birth and social inequalities in health: The effect of maternal education and access to hospital care on cesarean delivery. Health & Place 27:Sep-21.
- Kumar, A., Agarwal, K., Devi, S.G., Gupta, R.K., Batra, S., 2010. Hypocalcemia in pregnant women. Biological Trace Element Research 136:26-32.
- Maconochie, N., Doyle, P., Prior, S., Simmons, R., 2007. Risk factors for first trimester miscarriage--results from a UK-population-based case-control study. BJOG 114:170.

  Marquez-Calderon, S., Ruiz-Ramos, M., Juarez, S., Librero Lopez, J., 2011. [Caesarean delivery in Andalusia, Spain:
- Marquez-Caideron, S., Kuiz-Kamos, M., Juarez, S., Librero Lopez, J., 2011. [Caesarean delivery in Andaiusia, spain: relationship with social, clinical and health services factors (2007-2009)]. Revista Espanola de Salud Publica 85:205-15.
- Marvin-Dowle, K., Kilner, K., Burley, V.J., Soltani, H., 2018. Impact of adolescent age on maternal and neonatal outcomes in the Born in Bradford cohort. BMJ open 8:e016258.
- McCall, S.J., Green, D.R., Macfarlane, G.J., Bhattacharya, S., 2019. Spontaneous very preterm birth in relation to social class, and smoking: a temporal-spatial analysis of routinely collected data in Aberdeen, Scotland (1985-2010). Journal of Public Health 24.
- Meis, P.J., Michielutte, R., Peters, T.J., Wells, H.B., Sands, R.E., Coles, E., Johns, K., 1997. Factors associated with term low birthweight in Cardiff, Wales. Paediatric and Perinatal Epidemiology 11:287-97.
- Möller, L., Josefsson, A., Bladh, M., Lilliecreutz, C., Sydsjö, G., 2015. Reproduction and mode of delivery in women with vaginismus or localised provoked vestibulodynia: a Swedish register-based study. BJOG: An International Journal of Obstetrics & Gynaecology 122:329-34.
- Mortensen, L.H., Diderichsen, F., Arntzen, A., Gissler, M., Cnattingius, S., Schnor, O., Davey-Smith, G., Nybo Andersen, A., 2008. Social inequality in fetal growth: a comparative study of Denmark, Finland, Norway and Sweden in the period 1981-2000 [corrected] [published erratum appears in J EPIDEMIOL COMMUNITY HEALTH 2008 May//62(5):472]. Journal of Epidemiology & Community Health 62:325-31.
- Mortensen, L.H., Lauridsen, J.T., Diderichsen, F., Kaplan, G.A., Gissler, M., Andersen, A., 2010. Income-related and educational inequality in small-for-gestational age and preterm birth in Denmark and Finland 1987-2003. Scandinavian Journal of Public Health 38:40-45.
- Najdawi, F., Faouri, M., 1999. Maternal smoking and breastfeeding. Eastern Mediterranean Health Journal 5:450-56. O'Brien, M., Buikstra, E., Hegney, D., 2008. The influence of psychological factors on breastfeeding duration. Journal of Advanced Nursing 63:397.
- Ozdin, S., Boke, O., Kocak, M.B., 2015. Sociodemographic features and treatments of pregnant psychiatric inpatients in an university hospital: A retrospective chart review. Dusunen Adam 28:96-102.
- Pattenden, S., Dolk, H., Vrijheid, M., 1999. Inequalities in low birth weight: parental social class, area deprivation, and 'lone mother' status. Journal of Epidemiology & Community Health: 355-58.
- Peacock, J.L., Bland, J.M., Anderson, H.R., 1995. Preterm delivery: effects of socioeconomic factors, psychological stress, smoking, alcohol, and caffeine. BMJ 311:531-35.
- Petersen, C.B., Mortensen, L.H., Morgen, C.S., Madsen, M., Schnor, O., Arntzen, A., Gissler, M., Cnattingius, S., Nybo Andersen, A.M., 2009. Socio-economic inequality in preterm birth: a comparative study of the Nordic countries from 1981 to 2000. Paediatric and Perinatal Epidemiology 23:66-75.
- Power, C., Li, L., 2000. Cohort study of birthweight, mortality, and disability. BMJ 320:840-41.
- Prochazka, M., Kudela, M., Lubusky, M., Vetr, M., Hrachovec, P., Zielina, P., 2005. Premature separation of the placenta-Etiology and risk factors. [Czech]. Ceska Gynekologie 70:175-79.
- Racape, J., Schoenborn, C., Sow, M., Alexander, S., De Spiegelaere, M., 2016. Are all immigrant mothers really at risk of low birth weight and perinatal mortality? The crucial role of socio-economic status. BMC Pregnancy & Childbirth 16:01-Oct.
- Rahmqvist, M., 2006. The close relation between birth, abortion and employment rates in Sweden from 1980 to 2004. Social Science & Medicine 63:1262-66.

- Räisänen, S., Randell, K., Nielsen, H.S., Gissler, M., Kramer, M.R., Klemetti, R., Heinonen, S., 2013. Socioeconomic status 28:3118-25
- Rauchfuss, M., Altrogge, C., 2002. Partnership and pregnancy. [German]. Sexuologie 9:61-74. Reeske, A., Kutschmann, M., Razum, O., Spallek, J., 2011. Stillbirth differences according to regions of origin: An analysis of the German perinatal database, 2004-2007. BMC Pregnancy and Childbirth 11 (no pagination)
- Rendall, M.S., Smallwood, S., 2003. Higher qualifications, first-birth timing and further childbearing in England and Wales. Population Trends-London-:18-26.
- Romero Gutierrez, G., Baron Vazquez, S., Avecilla Hernandez, A.A., Ponce de Leon, A.L.P., 2003. Unsuspected molar pregnancy in first trimester spontaneous abortion. [Spanish]. Ginecologia y Obstetricia de Mexico 71:55-59
- Ronda, E., Hernandez-Mora, A., Garcia, A.M., Regidor, E., 2009. [Maternal occupation, pregnancy length and low birth weight]. Gaceta Sanitaria 23:179-85.
- Rosen, D., Seng, J.S., Tolman, R.M., Mallinger, G., 2007. Intimate Partner Violence, Depression, and Posttraumatic Stress Disorder as Additional Predictors of Low Birth Weight Infants Among Low-Income Mothers. Journal of Interpersonal Violence 22:1305-14.
- Rymkiewicz, L., Leibschang, J., Filipp, E., Mazur, J., 2003. Demographic and socioeconomic risk factors of preterm delivery. [Polish]. Medycyna Wieku Rozwojowego 7:149-56
- Salazar-Pousada, D., Astudillo, C., Gonzaga, M., Hidalgo, L., Pérez-López, F.R., Chedraui, P., Salazar-Pousada, D., Astudillo, C., Gonzaga, M., et al., 2012. Intimate partner violence and psychoemotional disturbance among pregnant women admitted to hospital with prenatal complications. International Journal of Gynecology & Obstetrics 118:194-97.
- Sidebottom, A.C., 2017. Prenatal depressive symptoms and social support: An examination of their roles in prenatal care adequacy, birth outcomes, and postpartum depressive symptoms among low-income urban women. Dissertation Abstracts International: Section B: The Sciences and Engineering 77:No Pagination Specified.
- Silva, L.M., Steegers, E.A.P., Burdorf, A., Jaddoe, V.W.V., Arends, L.R., Hofman, A., Mackenbach, J.P., Raat, H., 2008. No midpregnancy fall in diastolic blood pressure in women with a low educational level: The generation R study. Hypertension 52:645-51.
- Skorzynska, H., Rudnicka-Drozak, E., 1999. Social and medical factors of risk of premature births and prematurity. Annales Universitatis Mariae Curie-Sklodowska - Sectio d - Medicina 54:345-50.
- Sloggett, A., Joshi, H., 1994. Higher mortality in deprived areas: community or personal disadvantage? BMJ 309:1470-74. Smith, G.D., Hart, C., Hole, D., MacKinnon, P., Gillis, C., Watt, G., Blane, D., Hawthorne, V., 1998. Education and occupational social class: which is the more important indicator of mortality risk? Journal of Epidemiology & Community Health
- Sole, K.B., Staff, A.C., Laine, K., 2018. The association of maternal country of birth and education with hypertensive disorders of pregnancy: A population-based study of 960 516 deliveries in Norway. Acta Obstetricia et Gynecologica Scandinavica 97:1237-47
- Spencer, N.J., Logan, S., Gill, L., 1999. Trends and social patterning of birthweight in Sheffield, 1985-94. Archives of Disease in Childhood: Fetal and Neonatal Edition 81:F138-F40.
- Stolberg, C., Becker, S., 2015. Health inequality at the beginning of life: The influence of maternal education on the probability of preterm birth. Kolner Zeitschrift fur Soziologie und Sozialpsychologie 67:321-54
- Taveras, E.M., Capra, A.M., Braveman, P.A., Jensvold, N.G., Escobar, G.J., Lieu, T.A., 2003. Clinician support and psychosocial risk factors associated with breastfeeding discontinuation. Pediatrics 112:108-15.
- Tessier, V., Leroux, S., Guseva-Canu, I., 2017, Maternal deaths related to social vulnerabilities, Results from the French confidential enquiry into maternal deaths, 2010-2012. Gynecologie Obstetrique Fertilite et Senologie 45:S84-S88
- Tutkuviene, J., Morkuniene, R., Bartkute, K., Drazdiene, N., 2011. Body size of newborns in relation to mother's ethnicity and education: a pilot study from Vilnius City (Lithuania), 2005-2010. Anthropologischer Anzeiger 68:471-84.
- Uria, M., Mosquera, C., 1999. Legal abortion in Asturias (Spain) after the 1985 law: Sociodemographic characteristics of women applying for abortion. European Journal of Epidemiology 15:59-64.
- van Dillen, J., Stekelenburg, J., Schutte, J., Walraven, G., van Roosmalen, J., 2007. The use of audit to identify maternal mortality in different settings: is it just a difference between the rich and the poor? Healthcare Quarterly 10:131-37.
- Van Hagen, I.M., Baart, S., Fong Soe Khioe, R., Sliwa-Hahnle, K., Taha, N., Lelonek, M., Tavazzi, L., Maggioni, A.P., Johnson, M.R., et al., 2018. Influence of socioeconomic factors on pregnancy outcome in women with structural heart disease. Heart 104:745-52.
- Vikanes, Å., Grjibovski, A., Vangen, S., Magnus, P., 2008. Variations in prevalence of hyperemesis gravidarum by country of birth; a study of 900.074 pregnancies in Norway, 1967-2005, Scandinavian Journal of Public Health 36:135-42.
- Vikanes, A., Grjibovski, A.M., Vangen, S., Gunnes, N., Samuelsen, S.O., Magnus, P., 2010. Maternal body composition, smoking, and hyperemesis gravidarum. Annals of Epidemiology 20:592-98.
- $Wang, S., \ Guendelman, S., \ Harley, \ K., \ Eskenazi, B., \ 2018. \ When \ Fathers \ are \ Perceived \ to \ Share \ in \ the \ Maternal \ Decision \ to \ Perceived \ to \ Share \ in \ the \ Maternal \ Decision \ to \ Perceived \ to \ Share \ in \ the \ Maternal \ Decision \ to \ Perceived \ to \ Share \ in \ the \ Maternal \ Decision \ to \ Perceived \ to \ Share \ in \ the \ Maternal \ Decision \ to \ Perceived \ to \ Share \ in \ the \ Maternal \ Decision \ to \ Perceived \ to \ Share \ in \ the \ Maternal \ Decision \ to \ Perceived \ to \ Share \ in \ the \ Maternal \ Decision \ to \ Perceived \ to \ Share \ the \ Perceived \ the \ Perceived \ to \ Share \ the \ Perceived \ the \ P$ Breastfeed: Outcomes from the Infant Feeding Practices Study II. Maternal & Child Health Journal 22:1676-84
- Whitehead, M., Drever, F., 1999. Narrowing social inequalities in health? Analysis of trends in mortality among babies of loan mothers: short version 2. British Medical Journal 318:912-14. Whitehead, M., Drever, F., 1999. Short version 1: Narrowing social inequalities in health? Analysis of trends in mortality
- among babies of lone mothers: BMJ BMJ. British Medical Journal 318:908-12. Zeitlin, J., Blondel, B., Ananth, C., 2015. Characteristics of Childbearing Women, Obstetrical Interventions and Preterm
- Delivery: A Comparison of the US and France. Maternal & Child Health Journal 19:1107-14.
- Zhu, J.L., Hjollund, N.H., Andersen, A.M., Olsen, J., 2004. Shift work, job stress, and late fetal loss: The National Birth Cohort in Denmark. Journal of Occupational & Environmental Medicine 46:1144-9.

#### The paper only details data from a restricted population/subgroup (n=180)

- Addor, V., Narring, F., Michaud, P.A., 2003. Abortion trends 1990-1999 in a Swiss region and determinants of abortion recurrence. Swiss Medical Weekly 133:219-26
- Allen, J., Hippisley-Cox, J., Pringle, M., Groom, L., 2003, Assisted delivery in the teenage population: the effect of interhospital variation, deprivation, and age. International Journal of Adolescent Medicine & Health 15:341-47. Alonso Cuesta, R., Moreno, R., 2000. Motherhood in adolescent ages: Consequences. Revista de Psiquiatria Infanto-Juvenil
- 1:06-Nov Arendt, L.H., Lindhard, M.S., Henriksen, T.B., Olsen, J., Cnattingius, S., Petersson, G., Parner, E.T., Ramlau-Hansen, C.H., 2018. Maternal Diabetes Mellitus and Genital Anomalies in Male Offspring: A Nationwide Cohort Study in 2 Nordic
- Countries. Epidemiology 29:280-89. lin, A., Lehtonen, L., Pelander, T., Salanterä, S., 2010. Mothers' Different Styles of Involvement in Preterm Infant Pain Care, JOGNN - Journal of Obstetric, Gynecologic, and Neonatal Nursing 39:415-24.
- Balázs, P., Rákóczi, I., Grenczer, A., Foley, K.L., 2014. Birth-weight differences of Roma and non-Roma neonates--public health implications from a population-based study in Hungary. Central European Journal of Public Health 22:24-28

- Bales, M., Pambrun, E., Melchior, M., Glangeaud-Freudenthal, N.M., Charles, M.A., Verdoux, H., Sutter-Dallay, A.L., 2015.

  Prenatal psychological distress and access to mental health care in the ELFE cohort. European Psychiatry: the Journal of the Association of European Psychiatrists 30:322-8.
- Baron, M.A., Solano, L., Llovera, D., Pena, E., 2003. Vitamin A status in pregnant adolescents of low socioeconomic income. [Spanish]. Archivos Latinoamericanos de Nutricion 53:364-68.
- Barrell, M., 2000. Educational experiences of adolescent mothers. Practising Midwife 3:30-2.
- Barton, K., Redshaw, M., Quigley, M.A., Carson, C., 2017. Unplanned pregnancy and subsequent psychological distress in partnered women: a cross-sectional study of the role of relationship quality and wider social support. BMC Pregnancy & Childbirth 17:01-Sep.
- Basso, O., Olsen, J., Christensen, K., 1999. Recurrence risk of congenital anomalies The impact of paternal, social, and environmental factors: A population-based study in Denmark. American Journal of Epidemiology 150:598-604.
- Baste, V., Moen, B.E., Riise, T., Hollund, B.E., Øyen, N., 2008. Infertility and spontaneous abortion among female hairdressers: the Hordaland Health Study. Journal of Occupational & Environmental Medicine 50:1371-77.
- Bech, B.H., Kjaersgaard, M.I.S., Pedersen, H.S., Howards, P.P., Sorensen, M.J., Olsen, J., Parner, E.T., Pedersen, L.H., Vestergaard, M., et al., 2014. Use of antiepileptic drugs during pregnancy and risk of spontaneous abortion and stillbirth: Population based cohort study. BMJ (Online) 349 (no pagination).
- Bereczky, L.K., Kiss Sz, L., Szabo, B., 2015. Increased frequency of gestational and delivery-related complications in women of 35 years of age and above. Journal of Obstetrics and Gynaecology 35:115-20.
- Bhandari, S., Raja, E.A., Shetty, A., Bhattacharya, S., 2014. Maternal and perinatal consequences of antepartum haemorrhage of unknown origin. BJOG 121:44-52.
- Blanquet-Garcia, J., Montoya-Cazarez, A., Carranza-Lira, S., 2016. Sociodemographic characteristics of the pregnant adolescent in a high specialty hospital. [Spanish]. Revista medica del Instituto Mexicano del Seguro Social 54:S238-S41.
- Blatter, B.M., Roeleveld, N., Bermejo, E., Martinez-Frias, M.L., Siffel, C., Czeizel, A.E., 2000. Spina bifida and parental occupation: results from three malformation monitoring programs in Europe. European Journal of Epidemiology 16:343-51.
- Bobak, M., Dejmek, J., Solansky, I., Sram, R.J., 2005. Unfavourable birth outcomes of the Roma women in the Czech Republic and the potential explanations: A population-based study. BMC Public Health 5 (no pagination).
- Bodén, R., Lundgren, M., Brandt, L., Reutfors, J., Andersen, M., Kieler, H., 2012. Risks of adverse pregnancy and birth outcomes in women treated or not treated with mood stabilisers for bipolar disorder: population based cohort study. BMJ: British Medical Journal (Online) 345:n.
- Bonzini, M., Coggon, D., Godfrey, K., Inskip, H., Crozier, S., Palmer, K., 2009. Occupational physical activities, working hours and outcome of pregnancy: findings from the Southampton Women's Survey. Occupational and environmental medicine 66:685-90.
- Borkowski, W., Mielniczuk, H., 2007. Social and health factors of respiratory distress syndrome in preterm infants. [Polish]. Ginekologia Polska 78:856-60.
- Brick, A., Layte, R., Nolan, A., Turner, M.J., 2016. Differences in nulliparous caesarean section rates across models of care: a decomposition analysis. BMC health services research 16:239.
- Bruckner, T.A., Mortensen, L.H., Catalano, R.A., 2017. Social and demographic drivers of trend and seasonality in elective abortions in Denmark. BMC Pregnancy and Childbirth 17 (1) (no pagination).
- Budd, J.L.S., Draper, E.S., Lotto, R.R., Berry, L.E., Smith, L.K., 2015. Socioeconomic inequalities in pregnancy outcome associated with Down syndrome: a population-based study. Archives of Disease in Childhood. Fetal and Neonatal Edition 100:F400.
- Burdorf, A., Brand, T., Jaddoe, V.W., Hofman, A., Mackenbach, J.P., Steegers, E.A., 2011a. The effects of work-related maternal risk factors on time to pregnancy, preterm birth and birth weight: the Generation R Study. Occupational & Environmental Medicine 68:197-204.
- Burdorf, A., Brand, T., Jaddoe, V.W., Hofman, A., Mackenbach, J.P., Steegers, E.A.P., 2011b. The effects of work-related maternal risk factors on time to pregnancy, preterm birth and birth weight: The seneration R study. Occupational and Environmental Medicine 68:197-204.
- Burke, N., Burke, G., Breathnach, F., McAuliffe, F., Morrison, J.J., Turner, M., Dornan, S., Higgins, J.R., Cotter, A., et al., 2017. Prediction of cesarean delivery in the term nulliparous woman: results from the prospective, multicenter Genesis study. American Journal of Obstetrics and Gynecology 216:598. e1-98. e11.
- Cameron, S.T., Riddell, J., Brown, A., Thomson, A., Melville, C., Flett, G., Caird, L., Laird, G., 2016. Characteristics of women who present for abortion towards the end of the mid-trimester in Scotland: national audit 2013-2014. European Journal of Contraception & Reproductive Health Care 21:183-88.
- Candel Pau, J., Perapoch López, J., Castillo Salinas, F., Sánchez Garcia, O., Pérez Hoyos, S., Llurba Olivé, E., 2016.

  Neurodevelopment in preterm infants with and without placenta-related intrauterine growth restriction and its relation to perinatal and postnatal factors. Journal of Maternal-Fetal & Neonatal Medicine 29:2268-74.
- Carayol, M., Zeitlin, J., Roman, H., Le Ray, C., Breart, G., Goffinet, F., Premoda Study, G., 2007. Non-clinical determinants of planned cesarean delivery in cases of term breech presentation in France. Acta Obstetricia et Gynecologica Scandinavica 86:1071-8.
- Cieminski, A., 2011. Mode of delivery in women with prior cesarean section the effect of non medical factors and obstetric history. Ginekologia i Poloznictwo 21:57-64.
- Cosson, E., Bihan, H., Reach, G., Vittaz, L., Carbillon, L., Valensi, P., 2015. Psychosocial deprivation in women with gestational diabetes mellitus is associated with poor fetomaternal prognoses: An observational study. BMJ Open 5 (3) (no pagination).
- de Carvalho Alves, N.C., Feitosa, K.M.A., Mendes, M.E.S., de Fátima Costa Caminha, M., 2017. Complications in pregnancy in women aged 35 or older. Revista Gaucha de Enfermagem 38:01-Jul.
- Dejin-Karlsson, E., Östergren, P., 2004. Country of origin, social support and the risk of small for gestational age birth. Scandinavian Journal of Public Health 32:442-49.
- Dimitriu, M., Ionescu, C.A., Matei, A., Viezuina, R., Rosu, G., Ilinca, C., Banacu, M., Ples, L., 2019. The problems associated with adolescent pregnancy in Romania: A cross-sectional study. Journal of Evaluation in Clinical Practice 25:117-24.

  Dingemann, C., Sonne, M., Ure, B., Bohnhorst, B., Von Kaisenberg, C., Pirr, S., 2019. Impact of maternal education on the
- outcome of newborns requiring surgery for congenital malformations. PLoS One 14 (4) (no pagination).

  Domanski, G., Lange, A.E., Ittermann, T., Allenberg, H., Spoo, R.A., Zygmunt, M., Heckmann, M., 2018. Evaluation of
- neonatal and maternal morbidity in mothers with gestational diabetes: a population-based study. BMC Pregnancy and Childbirth 18:367.
- Draper, E., Gallimore, I., Kurinczuk, J., Smith, P., Boby, T., Smith, L., Manktelow, B., 2018. MBRRACE-UK perinatal mortality surveillance report, UK perinatal deaths for births from January to December 2016. Leicester: The Infant Mortality and Morbidity Studies, Department of Health Sciences, University of Leicester.
- Duma, O., Puflea, G., 2007. Perinatal mortality issues in Botosani County. [Romanian]. Revista medico-chirurgicala a Societatii de Medici si Naturalisti din Iasi 111:250-54.

- Edvardsson, K., Lindkvist, M., Eurenius, E., Mogren, I., Small, R., Ivarsson, A., 2013. A population-based study of overweight and obesity in expectant parents: socio-demographic patterns and within-couple associations. BMC Public Health 13:923.
- Eskild, A., Nesheim, B.I., Busund, B., Vatten, L., Vangen, S., 2007. Childbearing or induced abortion: The impact of education and ethnic background. Population study of Norwegian and Pakistani women in Oslo, Norway. Acta Obstetricia et Gynecologica Scandinavica 86:298-303.
- Esscher, A., Binder-Finnema, P., Bodker, B., Hogberg, U., Mulic-Lutvica, A., Essen, B., 2014. Suboptimal care and maternal mortality among foreign-born women in Sweden: Maternal death audit with application of the 'migration three delays' model. BMC Pregnancy and Childbirth 14 (1) (no pagination).
- Facchinetti, F., Ottolini, F., Fazzio, M., Rigatelli, M., Volpe, A., 2007. Psychosocial factors associated with preterm uterine contractions. Psychotherapy and Psychosomatics 76:391-94.
- Facciola, A., A, D.I.P., Visalli, G., Panagia, P., Raffa, R., Triolo, O., Denaro, A., Riso, R., 2018. Risk factors for voluntary interruption of pregnancy and possible preventive public health actions. Journal of Preventive Medicine and Hygiene 59:E311-E14.
- Flory, F., Manouana, M., Janky, E., Kadhel, P., 2014. Sociodemographic and medical features of abortion among underage people in Guadeloupe (French West Indies). [French]. Gynecologie Obstetrique et Fertilite 42:240-45.
- Font-Ribera, L., Perez, G., Espelt, A., Salvador, J., Borrell, C., 2009. Determinants of induced abortion delay. [Spanish]. Gaceta Sanitaria 23:415-19.
- Fuster, V., Santos, C., 2016. Determinants of birth weight in Portugal: 1988 to 2011. Anthropologischer Anzeiger// Bericht uber die biologisch-anthropologische Literatur 73:33-43.
- Fuster, V., Zuluaga, P., Román-Busto, J., 2014. Stillbirth incidence in Spain: A comparison of native and recent immigrant mother. Demographic Research 31:889-912.
- Gante, I., Ferreira, A.C., Pestana, G., Pires, D., Amaral, N., Dores, J., do Ceu Almeida, M., Sandoval, J.L., 2018. Maternal educational level and the risk of persistent post-partum glucose metabolism disorders in women with gestational diabetes mellitus. Acta Diabetologica 55:243-51.
- Garlantézec, R., Monfort, C., Rouget, F., Cordier, S., 2009. Maternal occupational exposure to solvents and congenital malformations: a prospective study in the general population. Occupational & Environmental Medicine 66:456-63. Gissler, M., Pakkanen, M., Olausson, P.O., 2003. Fertility and perinatal health among Finnish immigrants in Sweden. Social Science & Medicine 57:1443-54.
- Goedhart, G., Van Eijsden, M., Van Der Wal, M.F., Bonsel, G.J., 2008. Ethnic differences in term birthweight: The role of constitutional and environmental factors. Paediatric and Perinatal Epidemiology 22:360-68.
- González-Rábago, Y., Rodriguez-Alvarez, E., Borrell, L.N., Martín, U., 2017. The role of birthplace and educational attainment on induced abortion inequalities. BMC Public Health 17:01-Jul.
- Gueron-Sela, N., Atzaba-Poria, N., Meiri, G., Marks, K., 2013. Prematurity, ethnicity and personality: risk for postpartum emotional distress among Bedouin-Arab and Jewish women. Journal of Reproductive & Infant Psychology 31:81-93.
- Harding, S., Boroujerdi, M., Santana, P., Cruickshank, J.K., 2006a. Decline in, and lack of difference between, average birth weights among African and Portuguese babies in Portugal. International Journal of Epidemiology 35:270-76.
- Harding, S., Santana, P., Cruickshank, J.K., Boroujerdi, M., Harding, S., Santana, P., Cruickshank, J.K., Boroujerdi, M., 2006b.

  Birth weights of black African babies of migrant and nonmigrant mothers compared with those of babies of European mothers in Portugal. Annals of Epidemiology 16:572-79.
- Heidecker, B., Spencer, R.M., Hayes, V., Hall, S., Parikh, N., Stock, E.O., Redberg, R., 2017. High Prevalence and Clinical/Sociodemographic Correlates of Miscarriages Among Flight Attendants. American Journal of Medicine 130:1397-401.
- Hemminki, E., Klemetti, R., Gissler, M., 2009. Cesarean section rates among health professionals in Finland, 1990-2006. Acta Obstetricia et Gynecologica Scandinavica 88:1138-44.
- Henderson, J.M.P., Jomeen, J.P.M.A.R.M.R.G.N., Redshaw, M.B.A.P., 2018. Care and self-reported outcomes of care experienced by women with mental health problems in pregnancy: Findings from a national survey. Midwifery 56:171
- Higgins, J.R., Walshe, J.J., Conroy, R.M., Darling, M.R.N., 2002. The relation between maternal work, ambulatory blood pressure, and pregnancy hypertension. Journal of Epidemiology & Community Health:389-93.
- Humphrey, T., Tucker, J.S., 2009. Rising rates of obstetric interventions: exploring the determinants of induction of labour. Journal of Public Health 31:88-94.
- Jacquemyn, Y., Benjahia, N., Martens, G., Yuksel, H., Van Egmond, K., Temmerman, M., 2012. Pregnancy outcome of Moroccan and Turkish women in Belgium. Clinical and Experimental Obstetrics and Gynecology 39:181-85.
- Joyce, R., Webb, R., Peacock, J., 1999. Social class and census-based deprivation scores: which is the best predictor of stillbirth rates? Paediatric and Perinatal Epidemiology 13:269-77.
- Justad-Berg, R.T., Eskild, A., Strøm-Roum, E.M., 2015. Characteristics of women with repeat termination of pregnancy: a study of all requests for pregnancy termination in Norway during 2007-2011. Acta Obstetricia et Gynecologica Scandinavica 94:1175-80.
- Kalafat, E., Morales-Rosello, J., Thilaganathan, B., Tahera, F., Khalil, A., 2018. Risk of operative delivery for intrapartum fetal compromise in small-for-gestational-age fetuses at term: an internally validated prediction model. American Journal of Obstetrics and Gynecology 218:134. e1-34. e8.
- Kara, N., Kalem, M.N., Balci, H., Kalem, Z., Yuce, E., Iltemir Duvan, Z.C., 2016. Psychiatric Symptoms, Perceived Social Support, Coping Styles, and Dyadic Adjustment in Pregnant Women with Hyperemesis Gravidarum. Dusunen Adam: Journal of Psychiatry & Neurological Sciences 29:307-16.
- Karlstroem, A., Raadestad, I., Eriksson, C., Rubertsson, C., Nystedt, A., Hildingsson, I., 2010. Cesarean Section without Medical Reason, 1997 to 2006: A Swedish Register Study. Birth: Issues in Perinatal Care 37:Nov-20.
- Kelly, Y., Panico, L., Bartley, M., Marmot, M., Nazroo, J., Sacher, A., 2009. Why Does Birthweight Vary Among Ethnic Groups in the UK?: Findings from the Millennium Cohort Study. Journal of Public Health 31:131-37.
- Khabouze, S., Berrada, R., Ferhati, D., Bouchikhi, C., El Hanchi, Z., Kharbach, A., Bouguern, H., Chahtane, A., Chaoui, A., 1999. Rupture of the uterus. A review of 292 cases. [French]. Revue Francaise de Gynecologie et d'Obstetrique 94:399-404.
- Khanolkar, A.R., Wedren, S., Essen, B., Sparen, P., Koupil, I., 2015. Preterm and postterm birth in immigrant- and Swedishborn parents: a population register-based study. European Journal of Epidemiology 30:435-47.
- Khoshnood, B., De Vigan, C., Blondel, B., Vodovar, V., Cadio, E., Goffinet, F., 2008. Long-term trends for socio-economic differences in prenatal diagnosis of Down syndrome: diffusion of services or persistence of disparities? BJOG 115:1087.
- Khoshnood, B., Lelong, N., Andrieu, T., Houyel, L., Bonnet, D., Jouannic, J.M., Goffinet, F., Calderon, J., Candilis, D., et al., 2016. Assessing sociodemographic differences (or lack thereof) in prenatal diagnosis of congenital heart defects: A population-based study. BMJ Open 6 (3) (no pagination).
- Knudsen, T.M., Hansen, A.V., Garne, E., Andersen, A.M., 2014a. Increased risk of severe congenital heart defects in offspring exposed to selective serotonin-reuptake inhibitors in early pregnancy--an epidemiological study using validated EUROCAT data. BMC Pregnancy & Childbirth 14:333.

- Knudsen, T.M., Hansen, A.V., Garne, E., Andersen, A.M.N., 2014b. Increased risk of severe congenital heart defects in offspring exposed to selective serotonin-reuptake inhibitors in early pregnancy an epidemiological study using validated EUROCAT data. BMC Pregnancy and Childbirth 14 (1) (no pagination).
- Kolstad, E., Gilhus, N.E., Veiby, G., Reiter, S.F., Lossius, M.I., Bjork, M., 2015. Epilepsy and eating disorders during pregnancy: Prevalence, complications and birth outcome. Seizure 28:81-84.
- Kopec, J., Ogonowski, J., Rahman, M., Miazgowski, T., 2015. Patient-reported outcomes in women with gestational diabetes: A longitudinal study. International Journal of Behavioral Medicine 22:206-13.
- Kringeland, T., Daltveit, A.K., Møller, A., 2010. How does preference for natural childbirth relate to the actual mode of delivery? A population-based cohort study from Norway. Birth: Issues in Perinatal Care 37:21-27.
- Kumari, S., Joshi, S., 2013. Neonatal outcomes in women with depression during pregnancy. Journal of Projective Psychology & Mental Health 20:141-45.
- Kwegyir-Afful, E., Lamminpää, R., Selander, T., Gissler, M., Vehviläinen-Julkunen, K., Heinonen, S., Sallmen, M., Räsänen, K., 2018. Manual handling of burdens as a predictor of birth outcome—a Finnish Birth Register Study. European Journal of Public Health 28:1122-26.
- Laanpere, M., Ringmets, I., Part, K., Allvee, K., Veerus, P., Karro, H., 2014. Abortion trends from 1996 to 2011 in Estonia: Special emphasis on repeat abortion. BMC Women's Health 14 (1) (no pagination).
- Lanting, C.I., Buitendijk, S.E., Crone, M.R., Segaar, D., Gravenhorst, J.B., van Wouwe, J.P., 2009. Clustering of socioeconomic, behavioural, and neonatal risk factors for infant health in pregnant smokers. PLoS One 4 (12) (no pagination).
- Lauenborg, J., Mathiesen, E., Ovesen, P., Westergaard, J.G., Ekbom, P., Mølsted-Pedersen, L., Damm, P., Lauenborg, J., Mathiesen, E., et al., 2003. Audit on stillbirths in women with pregestational type 1 diabetes. Diabetes Care 26:1385-89.
- Lavin, C.G., Martinez, V.U., Garcia, R.Z., 2018. Precedents of induced abortion in women with post-abortion syndrome. [Spanish]. Salud(i)Ciencia 23:27-33.
- Leggate, J., 2008. Improving pregnancy outcomes: mothers and substance misuse. British Journal of Midwifery 16:160-65. Leppalahti, S., Gissler, M., Mentula, M., Heikinheimo, O., 2013. Is teenage pregnancy an obstetric risk in a welfare society? A population-based study in Finland, from 2006 to 2011. BMJ Open 3 (8) (no pagination).
- Lerner-Geva, L., Glasser, S., Levitan, G., Boyko, V., Golan, A., Beloosesky, R., Lunenfeld, E., Many, A., Samueloff, A., et al., 2016. A case-control study of caesarean delivery on maternal request: who and why? Journal of Maternal-Fetal & Neonatal Medicine 29:2780-85.
- Li, X., Sundquist, J., Sundquist, K., 2013. Immigrants and preterm births: a nationwide epidemiological study in Sweden. Maternal and Child Health Journal 17:1052-58.
- Linard, M., Deneux-Tharaux, C., Luton, D., Schmitz, T., Mandelbrot, L., Estellat, C., Sauvegrain, P., Azria, E., Blondel, B., et al., 2019. Differential rates of cesarean delivery by maternal geographical origin: a cohort study in France. BMC Pregnancy and Childbirth 19 (1) (no pagination).
- Linehan, L.A., Walsh, J., Morris, A., Kenny, L., O'Donoghue, K., Dempsey, E., Russell, N., 2016. Neonatal and maternal outcomes following midtrimester preterm premature rupture of the membranes: a retrospective cohort study. BMC Pregnancy and Childbirth 16:25.
- Makenzius, M., Tyden, T., Darj, E., Larsson, M., 2011. Repeat induced abortion a matter of individual behaviour or societal factors? A cross-sectional study among Swedish women. European Journal of Contraception and Reproductive Health Care 16:369-77.
- Männistö, J., Mentula, M., Bloigu, A., Hemminki, E., Gissler, M., Heikinheimo, O., Niinimäki, M., 2013. Medical versus surgical termination of pregnancy in primigravid women—is the next delivery differently at risk? A population-based register study. BJOG 120:331.
- Mehler, K., Wendrich, D., Kissgen, R., Roth, B., Oberthuer, A., Pillekamp, F., Kribs, A., 2011. Mothers seeing their VLBW infants within 3 h after birth are more likely to establish a secure attachment behavior: evidence of a sensitive period with preterm infants? Journal of Perinatology 31:404-10.

  Meltzer-Brody, S., Boschloo, L., Jones, I., Sullivan, P.F., Penninx, B.W., 2013. The EPDS-Lifetime: Assessment of lifetime
- Meltzer-Brody, S., Boschloo, L., Jones, I., Sullivan, P.F., Penninx, B.W., 2013. The EPDS-Lifetime: Assessment of lifetime prevalence and risk factors for perinatal depression in a large cohort of depressed women. Archives of Women's Mental Health 16:465-73.
- Mendoza T, L.A., Arias G, M., Mendoza T, L.I., 2012. Children of adolescent mothers: Neonatal risks, morbidity and mortality. Revista Chilena de Obstetricia y Ginecologia 77:375-82.
- Morales-Suarez-Varela, M., Kaerlev, L., Zhu, J.L., Llopis-Gonzalez, A., Gimeno-Clemente, N., Nohr, E.A., Bonde, J.P., Olsen, J. 2010. Risk of infection and adverse outcomes among pregnant working women in selected occupational groups: A study in the Danish National Birth Cohort. Environmental Health: A Global Access Science Source 9 (1) (no pagination).
- Negro, R., Negro, F., 2000. Relationship between neonatal birthweight variation in respect to 50 degrees percentile and maternal education level in a high selected and homogeneous population. Minerva pediatrica 52:367-73.
- Nguyen, R.H.N., Wilcox, A.J., Moen, B.E., McConnaughey, D.R., Lie, R.T., 2007. Parent's occupation and isolated orofacial clefts in Norway: a population-based case-control study. Annals of Epidemiology 17:763-71.
- Oberg, A.S., Frisell, T., Svensson, A.C., Iliadou, A.N., 2013. Maternal and Fetal Genetic Contributions to Postterm Birth: Familial Clustering in a Population-Based Sample of 475,429 Swedish Births. American Journal of Epidemiology 177:531-37.
- Orvos, H., Hoffmann, I., Frank, I., Katona, M., Pal, A., Kovacs, L., 2002. The perinatal outcome of pregnancy without prenatal care. A retrospective study in Szeged, Hungary. European Journal of Obstetrics, Gynecology, & Reproductive Biology 100:171-3.
- Orvos, H., Nyirati, I., Hajdu, J., Pal, A., Nyari, T., Kovacs, L., 1999. Is adolescent pregnancy associated with adverse perinatal outcome? Journal of Perinatal Medicine 27:199-203.
- Panagopoulos, P., Tsoukalos, G., Economou, A., Zikopoulos, M., Koutras, I., Petrakos, G., Pachakis, M., 2005. Delivery and immigration: The experience of a Greek hospital. Clinical and Experimental Obstetrics and Gynecology 32:55-57.
- Pastor Rodríguez, J.D., Roche, F.P., Sánchez Ortuño, M.M., Pastor Bravo, M.d.M., Barberá Ortega, M.d.C., Almansa Martínez, M.P., 2014. Consecuencias psicológicas en los padres de niños prematuros ingresados en una unidad de cuidados intensivos neonatal. Evidentia 11:09-Sep.
- Patel, R.R., Steer, P., Doyle, P., Little, M.P., Elliott, P., 2004. Does gestation vary by ethnic group? A London-based study of over 122 000 pregnancies with spontaneous onset of labour. International Journal of Epidemiology 33:107-13.
- Pereira, J., Pires, R., Araújo Pedrosa, A., Vicente, L., Bombas, T., Canavarro, M.C., 2017. Sociodemographic, sexual, reproductive and relationship characteristics of adolescents having an abortion in Portugal: a homogeneous or a heterogeneous group? European Journal of Contraception & Reproductive Health Care 22:53-61.
- Pérez-Ramírez, F., García-García, I., Caparros-Gonzalez, R.A., Peralta-Ramírez, M.I., 2017. Psychological assessment among immigrant and Spanish women during the postpartum period in Spain. Journal of Reproductive & Infant Psychology 35:159-71.
- Pérez, G., García-Subirats, I., Rodríguez-Sanz, M., Díez, E., Borrell, C., 2010. Trends in Inequalities in Induced Abortion According to Educational Level among Urban Women. Journal of Urban Health 87:524-30.

- Perez, G., Ruiz-Munoz, D., Gotsens, M., Cases, M.C., Rodriguez-Sanz, M., 2014. Social and economic inequalities in induced abortion in Spain as a function of individual and contextual factors. European Journal of Public Health 24:162-69.
- Persson, M., Shah, P.S., Rusconi, F., Reichman, B., Modi, N., Kusuda, S., Lehtonen, L., Håkansson, S., Yang, J., et al., 2018.
  Association of Maternal Diabetes With Neonatal Outcomes of Very Preterm and Very Low-Birth-Weight Infants: An International Cohort Study. JAMA Pediatrics 172:867-75.
- Quansah, R., Gissler, M., Jaakkola, J.J.K., 2009. Work as a physician and adverse pregnancy outcomes: A Finnish nationwide population-based registry study. European Journal of Epidemiology 24:531-36.
- Raisanen, S., Sankilampi, Ü., Gissler, M., Kramer, M.R., Hakulinen-Viitanen, T., Saari, J., Heinonen, S., 2014. Smoking cessation in the first trimester reduces most obstetric risks, but not the risks of major congenital anomalies and admission to neonatal care: A population-based cohort study of 1 164 953 singleton pregnancies in Finland. Journal of Epidemiology and Community Health 68:159-64.
- Rasmussen, S., Irgens, L.M., Skjaerven, R., Melve, K.K., 2009. Prior adverse pregnancy outcome and the risk of stillbirth. Obstetrics and Gynecology 114:1259-70.
- Reime, B., Janssen, P.A., Farris, L., Borde, T., Hellmers, C., Myezwa, H., Wenzlaff, P., 2012. Maternal near-miss among women with a migrant background in Germany. Acta Obstetricia et Gynecologica Scandinavica 91:824-29.

  Restrepo-Mesa, S.L., Estrada-Restrepo, A., Gonzalez-Zapata, L.I., Agudelo-Suarez, A.A., Ronda-Perez, E., 2010. Factors
- Restrepo-Mesa, S.L., Estrada-Restrepo, A., Gonzalez-Zapata, L.I., Agudelo-Suarez, A.A., Ronda-Perez, E., 2010. Factors related to birth weight: A comparison of related factors between newborns of Spanish and Colombian immigrant women in Spain. [Spanish]. Archivos Latinoamericanos de Nutricion 60:15-22.
- Rodríguez Olalla, L., Muela Martínez, J.A., García León, A., Albín Rodríguez, R., 2004. Treatment compliance in pregnant women with gestational diabetes after an education program: relationship with anxiety and sociodemographic variables. Enfermeria Clinica 14:318-27.
- Rogoszewski, M., Grudzien, J., Szuscik, P., Krzak-Bienkowska, A., 2001. Analysis of stillbirths in Rybnik in the years 1991-2000. [Polish]. Ginekologia Polska 72:972-76.
- Roman, H., Robillard, P., Verspyck, E., Hulsey, T.C., Marpeau, L., Barau, G., 2004. Obstetric and neonatal outcomes in grand multiparity. Obstetrics & Gynecology 103:1294-99.
- Salakos, N., Koumousidis, A., Bakalianou, K., Paltoglou, G., Kalampokas, T., lavazzo, C., 2010. Unwanted pregnancy and induced abortion among young women 16-22 years old in Greece: a retrospective study of the risk factors. Clinical & Experimental Obstetrics & Gynecology 37:303-9.
- Santos, H.P., Bhattacharya, A., Martin, E.M., Addo, K., Psioda, M., Smeester, L., Joseph, R.M., Hooper, S.R., Frazier, J.A., et al., 2019. Epigenome-wide DNA methylation in placentas from preterm infants: association with maternal socioeconomic status. Epigenetics 14:751-65.
- Scott, R.H., Bajos, N., Slaymaker, E., Wellings, K., Mercer, C.H., 2017. Understanding differences in conception and abortion rates among under-20 year olds in Britain and France: Examining the contribution of social disadvantage. PLoS One 12 (10) (no pagination).
- Siedlecka, J., Makowiec-Dabrowska, T., 2000. Risk factors for preterm birth in a group of unemployed women. II. Analysis of independent variables. [Polish]. Medycyna Pracy 51:609-14.
- Sletner, L., Nakstad, B., Yajnik, C.S., Morkrid, K., Vangen, S., Vardal, M.H., Holme, I.M., Birkeland, K.I., Jenum, A.K., 2013. Ethnic Differences in Neonatal Body Composition in a Multi-Ethnic Population and the Impact of Parental Factors: A Population-Based Cohort Study. PLoS One 8 (8) (no pagination).
- Smillie, I., Yong, K., Harris, K., Wynne, D.M., Russell, C.J.H., 2015. Socioeconomic influence on orofacial cleft patient care. Scottish Medical Journal 60:70-74.
- Soysal, S., Sarioz, A., Anik Ilhan, G., Kocagoz, A., Dizi, A., Gursoy, I., Celik, I., Ozmen, D., 2019. Evaluation of late adolescent pregnancies: Is late adolescence a risk factor for preterm labor? Journal of Maternal-Fetal and Neonatal Medicine 32:851-56.
- Štípková, M., 2016. Immigrant disadvantage or the healthy immigrant effect? Evidence about low birth weight differences in the Czech Republic. European Journal of Public Health 26:662-66.
- Stivanello, E., Rucci, P., Lenzi, J., Fantini, M.P., 2014. Determinants of cesarean delivery: a classification tree analysis. BMC Pregnancy and Childbirth 14:215.
- Stokkeland, K., Ebrahim, F., Hultcrantz, R., Ekbom, A., Stephansson, O., 2013. Mothers with Alcoholic Liver Disease and the Risk for Preterm and Small-for-gestational-age Birth. Alcohol and Alcoholism 48:166-71.
- Stone, N., Ingham, R., 2011. Who presents more than once? Repeat abortion among women in Britain. Journal of Family Planning & Reproductive Health Care 37:209-15.
- Suciu, L.M., Pasc, A.L., Cucerea, M., Bell, E.F., 2016. Teenage Pregnancies: Risk Factors and Associated Neonatal Outcomes in an Eastern-European Academic Perinatal Care Center. American Journal of Perinatology 33:409-14.
- Sydsjö, A., Brynhildsen, J., Selling, K.E., Josefsson, A., Sydsjö, G., 2006. Influence of rest during pregnancy on birth weight in working women. Obstetrics & Gynecology 107:991-96.
- Sydsjo, G., Moller, L., Lilliecreutz, C., Bladh, M., Andolf, E., Josefsson, A., 2015. Psychiatric illness in women requesting caesarean section. BJOG: An International Journal of Obstetrics and Gynaecology 122:351-58.
- Sze, K.Y.S., Bolaji, I., 2013. Evaluation of current termination of pregnancy and related services at Grimsby (UK) and recommendations for service improvement. Journal of Reproduction and Contraception 24:181-93.
- Tararbit, K., Bui, T.T., Lelong, N., Thieulin, A.C., Goffinet, F., Khoshnood, B., 2013. Clinical and socioeconomic predictors of pregnancy termination for fetuses with congenital heart defects: a population-based evaluation. Prenatal Diagnosis 33:179-86.
- Tsakiridu, D.O., Vidal, A.F., Valdes, F.V., Junquera Llaneza, M.L., Varela Uria, J.A., Cuesta Rodriguez, M., Lopez Sanchez, C., Busto Folgosa, M., Fernandez Ollero, M.J., 2008. Factors associated with induced abortion in women prostitutes in Asturias (Spain). PLoS One 3 (6) (no pagination).
- Ulizzi, L., Zonta, L.A., 2002. Sex differential patterns in perinatal deaths in Italy. Human Biology 74:879-88.
- Uphoff, E.P., Pickett, K.E., Wright, J., 2016. Social gradients in health for Pakistani and White British women and infants in two UK birth cohorts. Ethnicity & Health 21:452-67.
- Vaisanen, H., Murphy, M., 2014. Social Inequalities in Teenage Fertility Outcomes: Childbearing and Abortion Trends of Three Birth Cohorts In Finland. Perspectives on Sexual and Reproductive Health 46:109-16.
- Van Hanegem, N., Miltenburg, A.S., Zwart, J.J., Bloemenkamp, K.W.M., Van Roosmalen, J., 2011. Severe acute maternal morbidity in asylum seekers: A two-year nationwide cohort study in the Netherlands. Acta Obstetricia et Gynecologica Scandinavica 90:1010-16.
- Vangen, S., Eskild, A., Forsen, L., 2008. Termination of pregnancy according to immigration status: A population-based registry linkage study. BJOG: An International Journal of Obstetrics and Gynaecology 115:1309-15.
- Vatten, L.J., Skjærven, R., 2003. Effect on pregnancy outcome of changing partner between first two births: prospective population study. BMJ: British Medical Journal (International Edition) 327:1138-41.
- Verbeek, T., Bockting, C.L.H., Beijers, C., Meijer, J.L., van Pampus, M.G., Burger, H., 2019. Low socioeconomic status increases effects of negative life events on antenatal anxiety and depression. Women & Birth 32:e138-e43.

- Villadsen, S.F., Mortensen, L.H., Andersen, A.M., 2009. Ethnic disparity in stillbirth and infant mortality in Denmark 1981-2003. Journal of Epidemiology & Community Health 63:106-12.
- Villar, M., Santa-Marina, L., Murcia, M., Amiano, P., Gimeno, S., Ballester, F., Julvez, J., Romaguera, D., Fernández-Somoano, A., et al., 2018. Social Factors Associated with Non-initiation and Cessation of Predominant Breastfeeding in a Mother-Child Cohort in Spain. Maternal & Child Health Journal 22:725-34.
- Voigt, M., Heineck, G., Hesse, V., 2004. The relationship between maternal characteristics, birth weight and pre-term delivery: Evidence from Germany at the end of the 20th century. Economics and Human Biology 2:265-80.
- Vollebregt, K.C., van der Wal, M.F., Wolf, H., Vrijkotte, T.G.M., Boer, K., Bonsel, G.J., 2008. Is psychosocial stress in first ongoing pregnancies associated with pre-eclampsia and gestational hypertension? BJOG 115:607.
- Vrijheid, M., Armstrong, B., Dolk, H., van Tongeren, M., Botting, B., 2003. Risk of hypospadias in relation to maternal occupational exposure to potential endocrine disrupting chemicals. Occupational & Environmental Medicine 60:543-50.
- Wahlberg, A., Rööst, M., Haglund, B., Högberg, U., Essén, B., 2013. Increased risk of severe maternal morbidity (near-miss) among immigrant women in Sweden: a population register-based study. BJOG: An International Journal of Obstetrics & Gynaecology 120:1605-12.
- Walsh, J., Mahony, R., Armstrong, F., Ryan, G., O'Herlihy, C., Foley, M., 2011. Ethnic variation between white European women in labor outcomes in a setting in which the management of labor is standardized—a healthy migrant effect? BIOG 118:713
- Wemaux-Denis, C., Garabedian, C., Huc, A., Cailleret, O., Depoortere, M.H., Hammou, Y., Subtil, D., 2017. Pregnancy and delivery of teenagers: Is the obstetrical prognosis worst between 13-15 years old? Gynecologie Obstetrique Fertilite et Senologie 45:05-Aug.
- Wikstrom, A.K., Stephansson, O., Cnattingius, S., 2010. Tobacco use during pregnancy and preeclampsia risk: effects of cigarette smoking and snuff. Hypertension 55:1254-9.
- Wilkinson, P., French, R., Kane, R., Lachowycz, K., Stephenson, J., Grundy, C., Jacklin, P., Kingori, P., Stevens, M., et al., 2006. Teenage conceptions, abortions, and births in England, 1994-2003, and the national teenage pregnancy strategy. The Lancet 368 North American Edition:1879-86.
- Wokoma, T.T., Jampala, M., Bexhell, H., Guthrie, K., Lindow, S., 2014. A comparative study of the prevalence of domestic violence in women requesting a termination of pregnancy and those attending the antenatal clinic. BJOG: An International Journal of Obstetrics and Gynaecology 121:627-33.
- Zwart, J.J., Jonkers, M.D., Richters, A., Öry, F., Bloemenkamp, K.W., Duvekot, J.J., van Roosmalen, J., 2011. Ethnic disparity in severe acute maternal morbidity: a nationwide cohort study in the Netherlands. European Journal of Public Health 21:279-34.

## The paper details a study conducted in an excluded setting (n=279)

- Abdollahi, F., Zarghami, M., Azhar, M.Z., Sazlina, S.G., Lye, M.S., 2014. Predictors and incidence of post-partum depression: A longitudinal cohort study. Journal of Obstetrics and Gynaecology Research 40:2191-200.
- Adhikari, K., McNeil, D.A., McDonald, S., Patel, A.B., Metcalfe, A., 2018. Differences in caesarean rates across women's socioeconomic status by diverse obstetric indications: Cross-sectional study. Paediatric and Perinatal Epidemiology 32:309-17.
- Agha, M.M., Glazier, R.H., Moineddin, R., Moore, A.M., Guttmann, A., 2011. Socioeconomic status and prevalence of congenital heart defects: does universal access to health care system eliminate the gap? Birth Defects Research 91:1011-8.
- Ahmed, A., Feng, C., Bowen, A., Muhajarine, N., 2018. Latent trajectory groups of perinatal depressive and anxiety symptoms from pregnancy to early postpartum and their antenatal risk factors. Archives of Women's Mental Health 21:689-98.
- Ahn, S., 2000. Effects of maternal employment and infant's prematurity on postpartum health. Case Western Reserve University, pp. 222 p-22 p.
- Al-Zirqi, I., Vangen, S., Forsen, L., Stray-Pedersen, B., 2008. Prevalence and risk factors of severe obstetric haemorrhage. BJOG: An International Journal of Obstetrics & Gynaecology 115:1265-72.
- Al Mamun, A., Mannan, M., O'Callaghan, M.J., Williams, G.M., Najman, J.M., Callaway, L.K., 2013. Association between gestational weight gain and postpartum diabetes: evidence from a community based large cohort study. PloS one 8:e75679.
- Albouy-Llaty, M., Limousi, F., Carles, C., Dupuis, A., Rabouan, S., Migeot, V., 2016. Association between exposure to endocrine disruptors in drinking water and preterm birth, taking neighborhood deprivation into account: A historic cohort study. International Journal of Environmental Research and Public Health 13 (8) (no pagination).
- Albuquerque Queiroz, P.M., Menezes De Souza, N.N., Pessoa De Araújo Burgos, M.G., 2016. Nutritional profile and associated factors in women with gestational diabetes. Nutricion Clinica y Dietetica Hospitalaria 36:96-102.
- Alderman, H., Headey, D., 2018. The timing of growth faltering has important implications for observational analyses of the underlying determinants of nutrition outcomes. PLoS One 13 (4) (no pagination).
- Alford, S.M.H., Lappin, R.E., Peterson, L., Johnson, C.C., 2009. Pregnancy associated smoking behavior and six year postpartum recall. Maternal & Child Health Journal 13:865-72.
- Alhusen, J.L., Bullock, L., Sharps, P., Schminkey, D., Comstock, E., Campbell, J., 2014. Intimate Partner Violence During Pregnancy and Adverse Neonatal Outcomes in Low-Income Women. Journal of Women's Health 23:920-26.
- Altenhöner, T., Köhler, M., Philippi, M., 2016. The Relevance of Maternal Socioeconomic Characteristics for Low Birth Weight A Case-Control Study. Geburtshilfe und Frauenheilkunde 76:248-54.
- Alvarenga, P., Bitencourt Frizzo, G., 2017. Stressful Life Events and Women's Mental Health During Pregnancy and Postpartum Period. Paideia (0103863X) 27:51-59.
- Alves, E., Azevedo, A., Rodrigues, T., Santos, A.C., Barros, H., 2013. Impact of risk factors on hypertensive disorders in pregnancy, in primiparae and multiparae. Annals of Human Biology 40:377-84.
- Aminian, O., Sharifian, S.A.A., Izadi, N., Sadeghniiat, K., Rashedi, A., 2014. Association between maternal work activity on birth weight and gestational age. Asian Pacific Journal of Reproduction 3:200-03.
- Ancel, P., Suarel-Cubizolles, M., Di Renzo, G.C., Papiernik, E., Bréart, G., 1999. Social differences of very preterm birth in Europe: interaction with obstetric history. American Journal of Epidemiology 149:908-15.
- Ancel, P.Y., Bréart, G., 2000. Epidemiology and risk factors in preterm deliveries. Gynakologe 33:356-60.
- Ancel, P.Y., Saurel-Cubizolles, M.J., Carlo Di Renzo, G., Papiernik, E., Bréart, G., page, A.c.l.o.m.o.t.E.G.m.b.f.o., 1999. Very and moderate preterm births: are the risk factors different? BJOG: An International Journal of Obstetrics & Gynaecology 106:1162-70.
- Anderson, J.G., Rogers, E.E., Baer, R.J., Oltman, S.P., Paynter, R., Partridge, J.C., Rand, L., Jelliffe-Pawlowski, L.L., Steurer, M.A., 2018. Racial and ethnic disparities in preterm infant mortality and severe morbidity: a population-based study. Neonatology 113:44-54.
- Andrejevic, A., Cvetkovic, S., Vitosevic, Z., Andrejevic, L., Relic, G., 2011. Multiparity, perinatal morbidity and mortality. Clinical and Experimental Obstetrics and Gynecology 38:71-75.

- Arama, V., Vladareanu, R., Mihailescu, R., Streinu Cercel, A., Mihai, C., Hristea, A., Iosipenco, M., Arama, S.S., Rabilloud, M. 2008. Seroprevalence and risk factors associated with herpes simplex virus infection among pregnant women. Journa of Perinatal Medicine 36:206-12
- Aras, N., Oral, E., Aydin, N., Gulec, M., 2013. Maternal age and number of children are risk factors for depressive disorders in non-perinatal women of reproductive age. International Journal of Psychiatry in Clinical Practice 17:298-306.
- Arizo-Luque, V., Garcia, A.M., Estarlich, M., Ballester, F., Fernandez-Tardon, G., Tardon, A., Guxens, M., Vrijheid, M. Lertxundi, A., et al., 2018. [Effect of employment and domestic load on fetal development and length of gestation in a birth cohort study]. Revista Espanola de Salud Publica 92:17.
- Astolfi, P., De Pasquale, A., Zonta, L.A., 2004. Late paternity and stillbirth risk. Human Reproduction 19:2497-501
- Astolfi, P., Zonta, L.A., 2002. Delayed maternity and risk at delivery. Paediatric and Perinatal Epidemiology 16:67-72. Attanasio, L., Kozhimannil, K.B., McGovern, P., Gjerdingen, D., Johnson, P.J., 2013. The Impact of Prenatal Employment on Breastfeeding Intentions and Breastfeeding Status at 1 Week Postpartum. Journal of Human Lactation 29:620-28.
- Auger, N., Abrahamowicz, M., Park, A.L., Wynant, W., 2013. Extreme maternal education and preterm birth: time-to-event analysis of age and nativity-dependent risks. Annals of Epidemiology 23:1-6.
- Auger, N., Luo, Z., Platt, R., Daniel, M., 2008. Do mother's education and foreign born status interact to influence birth outcomes? Clarifying the epidemiological paradox and the healthy migrant effect. Journal of Epidemiology & Community Health 62:402-09
- Avelino, M.M., Campos, D., Jr., do Carmo Barbosa de Parada, J., de Castro, A.M., Medical School of the Federal University of, G., Institute of Tropical, P., Public Health of the Federal University of, G., National Foundation of Support to, R., State Secretary of Health of, G., et al., 2003. Pregnancy as a risk factor for acute toxoplasmosis seroconversion. European Journal of Obstetrics, Gynecology, & Reproductive Biology 108:19-24
- Baba, S., Wikstrom, A.K., Stephansson, O., Cnattingius, S., 2014. Influence of snuff and smoking habits in early pregnancy on risks for stillbirth and early neonatal mortality. Nicotine and Tobacco Research 16:78-83.
- Baba, S., Wikström, A.K., Stephansson, O., Cnattingius, S., 2013. Changes in snuff and smoking habits in Swedish pregnant women and risk for small for gestational age births. BJOG: An International Journal of Obstetrics & Gynaecology 120:456-62
- Bai, Y., Middlestadt, S.E., Peng, C., Fly, A.D., 2010. Predictors of continuation of exclusive breastfeeding for the first six months of life. Journal of Human Lactation 26:26-75.
- Bailit, J.L., Landon, M.B., Thom, E., Rouse, D.J., Spong, C.Y., Varner, M.W., Moawad, A.H., Caritis, S.N., Harper, M., et al., 2006. The MFMU Cesarean Registry: impact of time of day on cesarean complications. American Journal of Obstetrics & Gynecology 195:1132-37.
- Barros, A.J.D., Ronsmans, C., Axelson, H., Loaiza, E., Bertoldi, A.D., França, G.V.A., Bryce, J., Boerma, J.T., Victora, C.G., 2012. Equity in maternal, newborn, and child health interventions in Countdown to 2015: a retrospective review of survey data from 54 countries. The Lancet 379:1225-33.
- Bartick, M., Tomori, C., 2019. Sudden infant death and social justice: A syndemics approach. Maternal & Child Nutrition 15:N.PAG-N.PAG
- ckman, K., Van De Putte, S., Putman, K., Louckx, F., 2009. Predictive social factors in relation to preterm birth in a metropolitan region. Acta Obstetricia et Gynecologica Scandinavica 88:787-92
- Bell, J.F., Zimmerman, F.J., Diehr, P.K., 2008. Maternal work and birth outcome disparities. Maternal and Child Health Journal
- Benoit, C., Westfall, R., Treloar, A.E.B., Phillips, R., Jansson, S.M., 2007. Social factors linked to postpartum depression: A mixed-methods longitudinal study. Journal of Mental Health 16:719.
- Berg, G., Eijsden, M., Vrijkotte, T., Gemke, R., 2013. Suboptimal maternal vitamin D status and low education level as determinants of small-for-gestational-age birth weight. European Journal of Nutrition 52:273-79
- Bertin, M., Chevrier, C., Serrano, T., Monfort, C., Rouget, F., Cordier, S., Viel, J.F., 2015a. Association between prenatal exposure to traffic-related air pollution and preterm birth in the PELAGIE mother-child cohort, Brittany, France. Does the urban-rural context matter? Environmental Research 142:17-24.
- Bertin, M., Viel, J.F., Monfort, C., Cordier, S., Chevrier, C., 2015b. Socioeconomic Disparities in Adverse Birth Outcomes in Urban and Rural Contexts: A French Mother-Child Cohort. Paediatric and Perinatal Epidemiology 29:426-35 Bicalho, G.G., Barros Filho Ade, A., 2002. [Birthweight and caffeine consumption]. Revista de Saude Publica 36:180-7
- Bienertova-Vasku, J., Zlamal, F., Prusa, T., Novak, J., Mikes, O., Cupr, P., Pohorala, A., Svancara, J., Andryskova, L., et al., 2017.
- Parental heights and maternal education as predictors of length/height of children at birth, age 3 and 19 years, independently on diet: the ELSPAC study. European Journal of Clinical Nutrition 71:1193-99.
- Bilsteen, J.F., Andresen, J.B., Mortensen, L.H., Hansen, A.V., Andersen, A.M.N., 2018, Educational disparities in perinatal health in Denmark in the first decade of the 21st century: A register-based cohort study. BMJ Open 8 (11) (no
- Bittencourt Leite de Carvalho, J., Alves Teixeira, G., Cândido de Morais, P., Vasconcelos de Sena, A., de Morais Alves, T.R., 2018. Socioeconomic conditions of the gestation of preterm infants. Journal of Nursing UFPE / Revista de Enfermagem
- Bloch, J.R., Webb, D.A., Mathews, L., Dennis, E.F., Bennett, I.M., Culhane, J.F., 2010. Beyond marital status: the quality of the mother-father relationship and its influence on reproductive health behaviors and outcomes among unmarried low income pregnant women. Maternal and Child Health Journal 14:726-34
- Blondel, B., Marshall, B., 1998. Poor antenatal care in 20 French districts: risk factors and pregnancy outcome. Journal of Epidemiology & Community Health 52:501-06.
- Bodin, L., Axelsson, G., Ahlborg Jr, G., 1999. The association of shift work and nitrous oxide exposure in pregnancy with birth weight and gestational age. Epidemiology:429-36.
- Boggess, K.A., Berggren, E.K., Koskenoja, V., Urlaub, D., Lorenz, C., Boggess, K.A., Berggren, E.K., Koskenoja, V., Urlaub, D., et al., 2013. Severe preeclampsia and maternal self-report of oral health, hygiene, and dental care. Journal of Periodontology 84:143-51.
- Bouckaert, A., 2000. Smoking during pregnancy: foetal growth retardation and other risks for the newborn. Statistics in Medicine 19:239-54
- Bouthoorn, S.H., Silva, L.M., Murray, S.E., Steegers, E.A.P., Jaddoe, V.W.V., Moll, H., Hofman, A., Mackenbach, J.P., Raat, H., 2015. Low-educated women have an increased risk of gestational diabetes mellitus: the Generation R Study. Acta Diabetologica 52:445-52.
- Bryant, A.S., Worjoloh, A., Caughey, A.B., Washington, A.E., 2010. Racial/ethnic disparities in obstetric outcomes and care: prevalence and determinants. American Journal of Obstetrics and Gynecology 202:335-43.

  Bryant, J., Waller, A., Cameron, E., Hure, A., Sanson-Fisher, R., 2017. Diet during pregnancy: Women's knowledge of and
- adherence to food safety guidelines. Australian & New Zealand Journal of Obstetrics & Gynaecology 57:315-22.
- Bublitz, M.H., Vergara-Lopez, C., O'Reilly Treter, M., Stroud, L.R., 2016. Association of Lower Socioeconomic Position in Pregnancy with Lower Diurnal Cortisol Production and Lower Birthweight in Male Infants. Clinical Therapeutics 38:265-

- Butwick, A.J., Ramachandran, B., Hegde, P., Riley, E.T., El-Sayed, Y.Y., Nelson, L.M., 2017. Risk factors for severe postpartum hemorrhage after cesarean delivery: case-control studies. Anesthesia and Analgesia 125:523.
- Caetano Lira, J.A., Bezerra Cunha, K.J., Francisco Ribeiro, J., 2017. LOW WEIGHT AT BIRTH WITH A FOCUS ON MATERNAL DETERMINANTS. Journal of Nursing UFPE / Revista de Enfermagem UFPE 11:3732-40.
- Cammu, H., Martens, G., Keirse, M., 2011. Mothers' level of education and childbirth interventions in a population-based study in Flanders, Northern Belgium. Birth 38:191-99.
- Cammu, H., Martens, G., Van Maele, G., Amy, J.J., 2010. The higher the educational level of the first-time mother, the lower the fetal and post-neonatal but not the neonatal mortality in Belgium (Flanders). European Journal of Obstetrics and Gynecology and Reproductive Biology 148:13-16.
- Canakci, V., Canakci, C.F., Yildirim, A., Ingec, M., Eltas, A., Erturk, A., 2007. Periodontal disease increases the risk of severe pre-eclampsia among pregnant women. Journal of Clinical Periodontology 34:639-45.
- Cantarutti, A., Franchi, M., Compagnoni, M.M., Merlino, L., Corrao, G., Monzio Compagnoni, M., 2017. Mother's education and the risk of several neonatal outcomes: an evidence from an Italian population-based study. BMC Pregnancy & Childbirth 17:1-10.
- Capasso, F., Vozza, I., Capuccio, V., Vestri, A.R., Polimeni, A., Ottolenghi, L., 2016. Correlation among periodontal health status, maternal age and pre-term low birth weight. American Journal of Dentistry 29:197-200.
- Carlsen, F., Grytten, J., Eskild, A., 2014. Maternal education and risk of offspring death; changing patterns from 16 weeks of gestation until one year after birth. European Journal of Public Health 24:157-62.
- Carmichael, S.L., Ma, C., Tinker, S., Rasmussen, S.A., Shaw, G.M., 2014. Maternal stressors and social support as risks for delivering babies with structural birth defects. Paediatric & Perinatal Epidemiology 28:338-44.
- Caserta, D., Ralli, E., Matteucci, E., Bordi, G., Soave, I., Marci, R., Moscarini, F., 2015. The Influence of Socio-Demographic Factors on Miscarriage Incidence Among Italian and Immigrant Women: A Critical Analysis from Italy. Journal of Immigrant & Minority Health 17:843-51.
- Cernadas, J.M.C., Noceda, G., Barrera, L., Martinez, A.M., Garsd, A., 2003. Maternal and perinatal factors influencing the duration of exclusive breastfeeding during the first 6 months of life. Journal of Human Lactation 19:136-44.
- Cesaroni, G., Forastiere, F., Perucci, C.A., 2008. Are Cesarean Deliveries More Likely for Poorly Educated Parents? A Brief Report from Italy. Birth: Issues in Perinatal Care 35:241-44.
- Chappell, L.C., Seed, P.T., Myers, J., Taylor, R.S., Kenny, L.C., Dekker, G.A., Walker, J.J., McCowan, L.M.E., North, R.A., et al., 2013. Exploration and confirmation of factors associated with uncomplicated pregnancy in nulliparous women: prospective cohort study. BMJ: British Medical Journal (Online) 347:n.
- Chen, H.M., Chen, S.F., Chen, Y.H., Lin, H.C., 2010. Increased risk of adverse pregnancy outcomes for women with migraines: A nationwide population-based study. Cephalalgia 30:433-38.
- Chiavarini, M., Bartolucci, F., Gili, A., Pieroni, L., Minelli, L., Chiavarini, M., Bartolucci, F., Gili, A., Pieroni, L., et al., 2012. Effects of individual and social factors on preterm birth and low birth weight: empirical evidence from regional data in Italy. International Journal of Public Health 57:261-68.
- Chiavarini, M., Minelli, L., 2015. Maternal and Perinatal Health in Umbria region in 2012. Annali di Igiene: medicina preventiva e di comunita 27:580-89.
- Chotnopparatpattara, P., Limpongsanurak, S., Charnngam, P., 2003. The Prevalence and Risk Factors of Anemia in Pregnant Women. Journal of the Medical Association of Thailand 86:1001-07.
- Claridge, A.M., Chaviano, C.L., 2013. Consideration of Abortion in Pregnancy: Demographic Characteristics, Mental Health, and Protective Factors. Women & Health 53:777-94.
- Claussen, B., Smith, G.D., Thelle, D., 2003. Impact of childhood and adulthood socioeconomic position on cause specific mortality: the Oslo Mortality Study. Journal of Epidemiology & Community Health 57:40-45.
- Cnattingius, S., 2004. The epidemiology of smoking during pregnancy: smoking prevalence, maternal characteristics, and pregnancy outcomes. Nicotine & Tobacco Research 6:S125-S40.
- Cnattingius, S., Villamor, E., Johansson, S., Edstedt Bonamy, A.K., Persson, M., Wikstrom, A.K., Granath, F., 2013. Maternal obesity and risk of preterm delivery. JAMA Journal of the American Medical Association 309:2362-70.

  Correia, S., Barros, H., 2015. Small-for-gestational age Portuguese babies: The effect of childhood social environment,
- Correia, S., Barros, H., 2015. Small-tor-gestational age Portuguese babies: The effect of childhood social environment growth and adult socioeconomic conditions. Preventive Medicine 70:102-07.
- Corwin, E.J., Guo, Y., Pajer, K., Lowe, N., McCarthy, D., Schmiege, S., Weber, M., Pace, T., Stafford, B., 2013. Immune dysregulation and glucocorticoid resistance in minority and low income pregnant women. Psychoneuroendocrinology 38:1786-96.
- Currie, J., 2011. Inequality at birth: Some causes and consequences. American Economic Review 101:1-22.
- Dadvand, P., Figueras, F., Basagana, X., Beelen, R., Martinez, D., Cirach, M., Schembari, A., Hoek, G., Brunekreef, B., et al., 2013. Ambient air pollution and preeclampsia: a spatiotemporal analysis. Environmental Health Perspectives 121:1365-71.
- Dai, L., Hu, W., Luo, X., Shen, Y., 2014. [Interaction of prenatal care and level of maternal education on the risk of neonatal low birth weight]. Chung-Hua Liu Hsing Ping Hsueh Tsa Chih Chinese Journal of Epidemiology 35:533-6.
- David, M., Borde, T., Brenne, S., Ramsauer, B., Henrich, W., Breckenkamp, J., Razum, O., 2017. Obstetric and perinatal outcomes among immigrant and non-immigrant women in Berlin, Germany. Archives of Gynecology & Obstetrics 296:745-62.
- de Miranda, M.J., Costa, C., Santana, P., Barrozo, L.V., 2014. Spatial association between socioeconomic variables and risk related to pre-term births in metropolitan region of Sao Paulo (MRSP) and Lisbon metropolitan area (AML). Saude e Sociedade 23:1142-53.
- Dede, F.S., Ulucay, U., Kose, M.F., Dede, H., Dilbaz, S., 2010. Fetal loss in threatened abortion after demonstration of fetal cardiac activity in a low socioeconomic population. Journal of Obstetrics & Gynaecology 30:622-5.
- Dejin-Karlsson, E., Hanson, B.S., Ostergren, P.O., Lindgren, A., Sjoberg, N.O., Marsal, K., 2000. Association of a lack of psychosocial resources and the risk of giving birth to small for gestational age infants: a stress hypothesis. BJOG: An International Journal of Obstetrics & Gynaecology 107:89-100.

  Delnord, M., Blondel, B., Prunet, C., Zeitlin, J., 2018. Are risk factors for preterm and early-term live singleton birth the same?
- Delnord, M., Blondel, B., Prunet, C., Zeitlin, J., 2018. Are risk factors for preterm and early-term live singleton birth the same: A population-based study in France. BMJ Open 8 (1) (no pagination).
- Demircan, N., Ozmen, U., Kokturk, F., Kucuk, H., Ata, S., Harma, M., Arikan, I.I., 2016. What are the probable predictors of urinary incontinence during pregnancy? PeerJ 2016 (7) (no pagination).
- Demirci, O., Selçuk, S., Kumru, P., Asoğlu, M.R., Mahmutoğlu, D., Boza, B., Türkyılmaz, G., Bütün, Z., Arısoy, R., et al., 2015. Maternal and fetal risk factors affecting perinatal mortality in early and late fetal growth restriction. Taiwanese Journal of Obstetrics and Gynecology 54:700-04.
- Department of Health and Children, 1993. Perinatal statistics 1993. Department of Health and Children, Dublin.
- Deputy, N.P., Sharma, A.J., Kim, S.Y., Hinkle, S.N., 2015. Prevalence and characteristics associated with gestational weight gain adequacy. Obstetrics & Gynecology 125:773-81.

- Desrosiers, T.A., Lawson, C.C., Meyer, R.E., Richardson, D.B., Daniels, J.L., Waters, M.A., Van Wijngaarden, E., Langlois, P.H., Romitti, P.A., et al., 2012. Maternal occupational exposure to organic solvents during early pregnancy and risks of neural tube defects and orofacial clefts. Occupational and Environmental Medicine 69:493-99.
- Devlieger, H., Martens, G., Bekaert, A., 2005. Social inequalities in perinatal and infant mortality in the northern region of Belgium (the Flanders). European Journal of Public Health 15:15-19.
- Di Renzo, G.C., Giardina, I., Rosati, A., Clerici, G., Torricelli, M., Petraglia, F., Italian Preterm Network Study, G., 2011.

  Maternal risk factors for preterm birth: a country-based population analysis. European Journal of Obstetrics,
  Gynecology, & Reproductive Biology 159:342-6.
- Dickute, J., Padaiga, Z., Grabauskas, V., Gaizauskiene, A., Basys, V., Obelenis, V., 2002. Do maternal social factors, health behavior and work conditions during pregnancy increase the risk of low birth weight in Lithuania?. [Lithuanian]. Medicina (Kaunas, Lithuania) 38:321-32.
- Dolatian, M., Mirabzadeh, A., Setareh Forouzan, A., Sajjadi, H., Alavimajd, H., Mahmoodi, Z., Moafi, F., 2014. Relationship between Structural and Intermediary Determinants of Health and Preterm Delivery. Journal of Reproduction & Infertility 15:78-86.
- Dummer, T.J.B., Pearce, M.S., Dickinson, H.O., Charlton, M.E., Salotti, J., Parker, L., 1999. Stillbirths in relation to the coastline of Cumbria, 1950-89. Paediatric and Perinatal Epidemiology 13:131-37.
- Duque, P.A., Valencia Rico, C.L., Araujo, J.J., 2018. Socio-demographic and preconception risk factors in parents of children suffering from congenital cardiopathy. Enfermeria Clinica 28:300-08.
- Egbe, A., Uppu, S., Lee, S., Ho, D., Srivastava, S., 2014. Changing Prevalence of Severe Congenital Heart Disease: A Population-Based Study. Pediatric Cardiology 35:1232-38.
- Ekeus, C., Cnattingius, S., Essen, B., Hjern, A., 2011. Stillbirth among foreign-born women in Sweden. European Journal of Public Health 21:788-92.
- Ekwo, E.E., Moawad, A., 2000. Maternal age and preterm births in a black population. Paediatric and Perinatal Epidemiology 14:145-51.
- El-Sayed, A.M., Galea, S., 2012. Temporal Changes in Socioeconomic Influences on Health: Maternal Education and Preterm Birth. American Journal of Public Health 102:1715-21.
- Emond, J.A., Karagas, M.R., Baker, E.R., Gilbert-Diamond, D., 2018. Better diet quality during pregnancy is associated with a reduced likelihood of an infant born small for gestational age: An analysis of the prospective New Hampshire birth cohort study. Journal of Nutrition 148:22-30.
- Escartin, L., Samper, M.P., Santabarbara, J., Labayen, I., Alvarez, M.L., Ayerza, A., Oves, B., Moreno, L.A., Rodriguez, G., 2014. Determinants of birth size in Northeast Spain. Journal of Maternal-Fetal and Neonatal Medicine 27:677-82.
- Faisal-Cury, A., Menezes, P.R., Quayle, J., Santiago, K., Matijasevich, A., 2017. The relationship between indicators of socioeconomic status and cesarean section in public hospitals. Revista de Saude Publica 51:14.
- Feldman, P.J., Dunkel-Schetter, C., Sandman, C.A., Wadhwa, P.D., 2000. Maternal social support predicts birth weight and fetal growth in human pregnancy. Psychosomatic Medicine 62:715-25.
- Ferrari, R.A.P., Bertolozzi, M.R., 2012. Maternal age and characteristics of infants who died at the neonatal period, 2000 to 2009. Ciencia, Cuidado e Saude 11:16-22.
- Field, T., Hernandez-Reif, M., Diego, M., 2006. Risk factors and stress variables that differentiate depressed from nondepressed pregnant women. Infant Behavior and Development 29:169-74.
- Figueiredo, R., Figueiredo, N., Feguri, A., Bieski, I., Mello, R., Espinosa, M., Damazo, A., 2015. The role of the folic acid to the prevention of orofacial cleft: an epidemiological study. Oral Diseases 21:240-47.
- Finch, B.K., 2003. Socioeconomic gradients and low birth-weight: empirical and policy considerations. Health Services Research 38:1819-42.
- Firdaus, U., Manazir Ali, S., Sachdeva, S., 2013. Meconium stained amniotic fluid: A clinical study of maternal and neonatal attributes. Current Pediatric Research 17:37-40.
- Firmin, M., Carles, G., Mence, B., Madhusudan, N., Faurous, E., Jolivet, A., 2019. Postpartum hemorrhage: incidence, risk factors, and causes in Western French Guiana. Journal of Gynecology Obstetrics and Human Reproduction 48:55-60.
- Flacking, R., Nyqvist, K.H., Ewald, U., 2007. Effects of socioeconomic status on breastfeeding duration in mothers of preterm and term infants. European Journal of Public Health 17:579-84.

  Florescu, L., Temneanu, O.R., Mindru, D.E., 2015. The socioeconomic status A risk factor for the low birth weight. Revista
- Florescu, L., Temneanu, O.R., Mindru, D.E., 2015. The socioeconomic status A risk factor for the low birth weight. Revista de Cercetare si Interventie Sociala 49:98-112.
- Fonseca, V.R., Silva, G.A., Otta, E., 2010. [The relationship between postpartum depression and maternal emotional availability]. Cadernos de Saude Publica 26:738-46.
- Font-Ribera, L., Pérez, G., Salvador, J., Borrell, C., 2008. Socioeconomic inequalities in unintended pregnancy and abortion decision. Journal of Urban Health 85:125-35.
- Ford, J.H., 2011. Preconception risk factors and SGA babies: Papilloma virus, omega 3 and fat soluble vitamin deficiencies. Early Human Development 87:785-9.
- Foster, D.G., Kimport, K., 2013. Who seeks abortions at or after 20 weeks? Perspectives on Sexual & Reproductive Health 45:210-8.
- Fransson, E.M., Örtenstrand, A.R.N.P., Hjelmstedt, A.R.N.R.M.P., 2011. Antenatal Depressive Symptoms and Preterm Birth: A Prospective Study of a Swedish National Sample. Birth 38:10.
- Gareen, I.F., Morgenstern, H., Greenland, S., Gifford, D.S., 2003. Explaining the association of maternal age with Cesarean delivery for nulliparous and parous women. Journal of Clinical Epidemiology 56:1100-10.
- Gawade, P.L., Oeffinger, K.C., Sklar, C.A., Green, D.M., Krull, K.R., Chemaitilly, W., Stovall, M., Leisenring, W., Armstrong, G.T., et al., 2015. Lifestyle, distress, and pregnancy outcomes in the Childhood Cancer Survivor Study cohort. American Journal of Obstetrics and Gynecology 212:47e1-47e10.
- Gaysina, D., Fergusson, D.M., Leve, L.D., Horwood, J., Reiss, D., Shaw, D.S., Elam, K.K., Natsuaki, M.N., Neiderhiser, J.M., et al., 2013. Maternal smoking during pregnancy and offspring conduct problems: evidence from 3 independent genetically sensitive research designs. JAMA Psychiatry 70:956-63.
- Genereux, M., Auger, N., Goneau, M., Daniel, M., 2008. Neighbourhood socioeconomic status, maternal education and adverse birth outcomes among mothers living near highways. Journal of Epidemiology & Community Health 62:695-
- Genowska, A., Fryc, J., Szpak, A., Tyszko, P., 2019. Is socio-economic status associated with adverse birth outcomes in Poland? Annals of agricultural and environmental medicine: AAEM 26:369-74.
- Ghaemmaghami, S.J., Nikniaz, L., Mahdavi, R., Nikniaz, Z., Razmifard, F., Afsharnia, F., 2013. Effects of infants' birth order, maternal age, and socio- economic status on birth weight. Saudi Medical Journal 34:949-53.
- Gissler, M., Meriläinen, J., Vuori, E., Hemminki, E., 2003. Register based monitoring shows decreasing socioeconomic differences in Finnish perinatal health. Journal of Epidemiology & Community Health 57:433-39.
- Gissler, M., Rahkonen, O., Arntzen, A., Cnattingius, S., Nybo Andersen, A., Hemminki, E., 2009. Trends in socioeconomic differences in Finnish perinatal health 1991-2006. Journal of Epidemiology & Community Health 63:420-25.

- Goffman, D., Madden, R.C., Harrison, E.A., Merkatz, I.R., Chazotte, C., 2007. Predictors of maternal mortality and near-miss maternal morbidity. Journal of Perinatology 27:597.
- Gray, K.E., Wallace, E.R., Nelson, K.R., Reed, S.D., Schiff, M.A., 2012. Population-based study of risk factors for severe maternal morbidity. Paediatric and Perinatal Epidemiology 26:506-14.
- Group, S.C.R.N.W., 2011. Association between stillbirth and risk factors known at pregnancy confirmation. JAMA: the Journal of the American Medical Association 306.
- Haelterman, E., Marcoux, S., Croteau, A., Dramaix, M., 2007. Population-based study on occupational risk factors for preeclampsia and gestational hypertension. Scandinavian Journal of Work, Environment & Health:304-17.
- Hagues, R.J., Bae, D., Wickrama, K.K.A.S., 2017. Mediational pathways connecting secondary education and age at marriage to maternal mortality: A comparison between developing and developed countries. Women & Health 57:189-207.
- Haider, G., Zehra, N., Munir, A.A., Haider, A., 2010. Risk factors of urinary tract infection in pregnancy. JPMA Journal of the Pakistan Medical Association 60:213-6.
- Halileh, S., Abu-Rmeileh, N., Watt, G., Spencer, N., Gordon, N., 2008. Determinants of birthweight// gender based analysis. Maternal & Child Health Journal 12:606-12.
- Harville, E.W., Knoepp, L.R., Wallace, M.E., Miller, K.S., 2018. Cervical pathways for racial disparities in preterm births: the Preterm Prediction Study. Journal of Maternal-Fetal and Neonatal Medicine:01-Jul.
- Hayward, I., Malcoe, L.H., Cleathero, L.A., Janssen, P.A., Lanphear, B.P., Hayes, M.V., Mattman, A., Pampalon, R., Venners, S.A., 2012. Investigating maternal risk factors as potential targets of intervention to reduce socioeconomic inequality in small for gestational age: a population-based study. BMC Public Health 12:333.
- Hegelund, E.R., Poulsen, G.J., Mortensen, L.H., 2019. Educational Attainment and Pregnancy Outcomes: A Danish Register-Based Study of the Influence of Childhood Social Disadvantage on Later Socioeconomic Disparities in Induced Abortion, Spontaneous Abortion, Stillbirth and Preterm Delivery. Maternal & Child Health Journal 23:839-46.
- Henriksen, L., Schei, B., Vangen, S., Lukasse, M., 2014. Sexual violence and neonatal outcomes: A Norwegian population-based cohort study. BMJ Open 4 (10) (no pagination).
- Herrera, L.R., Kakehashi, M., 2001. An international data analysis on the level of maternal and child health in relation to socioeconomic factors. Hiroshima Journal of Medical Sciences 50:Sep-16.
- Herstad, L., Klungsoyr, K., Skjaerven, R., Tanbo, T., Forsen, L., Abyholm, T., Vangen, S., 2015. Maternal age and emergency operative deliveries at term: a population-based registry study among low-risk primiparous women. BJOG 122:1642.
- Heshmati, A., Mishra, G., Koupil, I., 2013. Childhood and adulthood socio-economic position and hypertensive disorders in pregnancy: the Uppsala Birth Cohort Multigenerational Study. Journal of Epidemiology & Community Health 67:939-
- Hidalgo-Lopezosa, P., Cobo-Cuenca, A.I., Carmona-Torres, J.M., Luque-Carrillo, P., Rodriguez-Munoz, P.M., Rodriguez-Borrego, M.A., 2018. Factors associated with late fetal mortality. Archives of Gynecology and Obstetrics 297:1415-20.
- Hidalgo-Lopezosa, P., Jimenez-Ruz, A., Carmona-Torres, J.M., Hidalgo-Maestre, M., Rodriguez-Borrego, M.A., Lopez-Soto P.J., 2019. Sociodemographic factors associated with preterm birth and low birth weight: A cross-sectional study. Women and Birth.
- Hirst, J.E., Villar, J., Victora, C.G., Papageorghiou, A.T., Finkton, D., Barros, F.C., Gravett, M.G., Giuliani, F., Purwar, M., et al., 2018. The antepartum stillbirth syndrome: risk factors and pregnancy conditions identified from the INTERGROWTH-21 Project. BJOG 125:1145.
- Holst, S., Kjaer, S.K., Jorgensen, M.E., Damm, P., Jensen, A., 2016. Fertility problems and risk of gestational diabetes mellitus: a nationwide cohort study. Fertility and Sterility 106:427-34.e1.
- Hoyt, A.T., Canfield, M.A., Romitti, P.A., Botto, L.D., Anderka, M.T., Krikov, S.V., Feldkamp, M.L., 2018. Does Maternal Exposure to Secondhand Tobacco Smoke During Pregnancy Increase the Risk for Preterm or Small-for-Gestational Age Birth? Maternal and Child Health Journal 22:1418-29.
- Hunter, J.E., Allen, E.G., Shin, M., Bean, L.J.H., Correa, A., Druschel, C., Hobbs, C.A., O'Leary, L.A., Romitti, P.A., et al., 2013. The association of low socioeconomic status and the risk of having a child with Down syndrome: A report from the National Down Syndrome Project. Genetics in Medicine 15:698-705.
- Huy, C., Loerbroks, A., Hornemann, A., Rohrig, S., Schneider, S., 2012. Prevalence, trend and determining factors of gestational diabetes in Germany. Geburtshilfe und Frauenheilkunde 72:311-15.
- Huynh, M., Parker, J.D., Harper, S., Pamuk, E., Schoendorf, K.C., 2005. Contextual effect of income inequality on birth outcomes. International Journal of Epidemiology 34:888-95.
- Ismail, L.C., Bishop, D.C., Pang, R., Ohuma, E.O., Kac, G., Abrams, B., Rasmussen, K., Barros, F.C., Hirst, J.E., et al., 2016. Gestational weight gain standards based on women enrolled in the Fetal Growth Longitudinal Study of the INTERGROWTH-21st project: A Prospective longitudinal cohort study. BMJ (Online) 352 (no pagination).
- Jaddoe, V.W., Bakker, R., Hofman, A., Mackenbach, J.P., Moll, H.A., Steegers, E.A., Witteman, J.C., 2007. Moderate alcohol consumption during pregnancy and the risk of low birth weight and preterm birth. The generation R study. Annals of Epidemiology 17:834-40.
- Jain, S., Guleria, K., Vaid, N.B., Suneja, A., Ahuja, S., 2016. Predictors and outcome of obstetric admissions to intensive care unit: A comparative study. Indian Journal of Public Health 60:159.
- Jansen, P.W., Tiemeier, H., Looman, C.W.N., Jaddoe, V.W.V., Hofman, A., Moll, H.A., Steegers, E.A.P., Verhulst, F.C., MacKenbach, J.P., et al., 2009. Explaining educational inequalities in birthweight: The Generation R Study. Paediatric and Perinatal Epidemiology 23:216-28.
- Jansen, P.W., Tiemeier, H., Verhulst, F.C., Burdorf, A., Jaddoe, V.W., Hofman, A., Moll, H.A., Verburg, B.O., Steegers, E.A., et al., 2010. Employment status and the risk of pregnancy complications: the Generation R Study. Occupational & Environmental Medicine 67:387-94.
- Johansson, S., Villamor, E., Altman, M., Bonamy, A.K.E., Granath, F., Cnattingius, S., 2014. Maternal overweight and obesity in early pregnancy and risk of infant mortality: A Population based cohort study in Sweden. BMJ (Online) 349 (no pagination)
- Johnson, C.Y., Honein, M.A., Hobbs, C.A., Rasmussen, S.A., 2009. Prenatal diagnosis of orofacial clefts, National Birth Defects Prevention Study, 1998-2004. Prenatal Diagnosis 29:833-39.
- Joseph, K., Liston, R.M., Dodds, L., Dahlgren, L., Allen, A.C., 2007. Socioeconomic status and perinatal outcomes in a setting with universal access to essential health care services. CMAJ 177:583-90.
- Juárez, S., Revuelta Eugercios, B., 2013. Socioeconomic differences in low birth weight: Revisiting epidemiological approaches. Revista Espanola de Investigaciones Sociologicas 144:73-96.
- Juarez, S.P., Wagner, P., Merlo, J., 2014. Applying measures of discriminatory accuracy to revisit traditional risk factors for being small for gestational age in Sweden: a national cross-sectional study. BMJ Open 4:e005388.

  Kars, B., Tasligedik, G., Karsidag, Y.K., Byukbayrak, E.E., Pirimoglu, Z.M., Sargin, M., Turan, C., Unal, O., 2011. Between the
- Kars, B., Tasligedik, G., Karsidag, Y.K., Byukbayrak, E.E., Pirimoglu, Z.M., Sargin, M., Turan, C., Unal, O., 2011. Between the years 2005-2009 FOR molar pregnancy treatment of patients with tracking and degerlendrimes. Turk Jinekolojik Onkoloji Dergisi 14:26-32.
- Kaur, M., Chauhan, A., Manzar, M.D., Rajput, M.M., 2015. Maternal anaemia and neonatal outcome: A prospective study on urban pregnant women. Journal of Clinical and Diagnostic Research 9:QC04-QC08.

- Kelly, L.E., Shah, P.S., Hakansson, S., Kusuda, S., Adams, M., Lee, S.K., Sjors, G., Vento, M., Rusconi, F., et al., 2017. Perinatal health services organization for preterm births: A multinational comparison. Journal of Perinatology 37:762-68.
- Kershenbaum, A.D., Langston, M.A., Levine, R.S., Saxton, A.M., Oyana, T.J., Kilbourne, B.J., Rogers, G.L., Gittner, L.S., Baktash, S.H., et al., 2014. Exploration of preterm birth rates using the public health exposome database and computational analysis methods. International Journal of Environmental Research and Public Health 11:12346-66.
- Khashan, A.S., Everard, C., McCowan, L.M.E., Dekker, G., Moss-Morris, R., Baker, P.N., Poston, L., Walker, J.J., Kenny, L.C., 2014. Second-trimester maternal distress increases the risk of small for gestational age. Psychological Medicine 44:2799-810.
- Kimelman, M., Zitko, P., Hernandez, D., Vidal, N., 2017. Prenatal risk factors for the mother-newborn attachment process. Acta Psiquiatrica y Psicologica de America Latina 63:32-40.
- Kodla, C.S., 2015. A study of prevalence, causes, risk factors and outcome of severe obstetrics haemorrhage. Journal of Science and Innovative Research 4:83-87.
- Koupilova, I., Rahu, K., Rahu, M., Karro, H., Leon, D.A., 2000. Social determinants of birthweight and length of gestation in Estonia during the transition to democracy. International Journal of Epidemiology 29:118-24.
- Kramer, M.S., Goulet, L., Lydon, J., Seguin, L., McNamara, H., Dassa, C., Platt, R.W., Fong Chen, M., Gauthier, H., et al., 2001. Socio-economic disparities in preterm birth: causal pathways and mechanisms. Paediatric and Perinatal Epidemiology 15:104-23.
- Kramer, M.S., Wilkins, R., Goulet, L., Séguin, L., Lydon, J., Kahn, S.R., McNamara, H., Dassa, C., Dahhou, M., et al., 2009. Investigating socio-economic disparities in preterm birth: evidence for selective study participation and selection bias. Paediatric and Perinatal Epidemiology 23:301-09.
- Kraschnewski, J.L., Chuang, C.H., Downs, D.S., Weisman, C.S., McCamant, E.L., Baptiste-Roberts, K., Zhu, J., Kjerulff, K.H., 2013. Association of prenatal physical activity and gestational weight gain: results from the first baby study. Women's Health Issues 23:e233-e38.
- Kyriopoulos, I., Nikoloski, Z., Mossialos, E., 2019. Does economic recession impact newborn health? Evidence from Greece. Social Science & Medicine 237:112451.
- Kyrklund-Blomberg, N.B., Gennser, G., Cnattingius, S., 2001. Placental abruption and perinatal death. Paediatric and Perinatal Epidemiology 15:290-7.
- Lagerros, Y.T., Cnattingius, S., Granath, F., Hanson, U., Wikstrom, A.K., 2012. From infancy to pregnancy: Birth weight, body mass index, and the risk of gestational diabetes. European Journal of Epidemiology 27:799-805.
- Lambertini, L., Li, Q., Ma, Y., Zhang, W., Hao, K., Marsit, C., Chen, J., Nomura, Y., 2019. Placental imprinted gene expression mediates the effects of maternal psychosocial stress during pregnancy on fetal growth. Journal of Developmental Origins of Health and Disease:01-Oct.
- Lasbeur, L., Kaminski, M., Ancel, P.Y., du Mazaubrun, C., Zeitlin, J., Bréart, G., Dehan, M., Vodovar, M., Voyer, M., et al., 2006. Analysis of social inequalities in perinatal health using census data: The risk of very preterm birth in the Paris region. Population 61:485-502.
- Lee, B.E., Ha, M., Park, H., Hong, Y.C., Kim, Y.J., Ha, E.H., 2011. Psychosocial work stress during pregnancy and birthweight. Paediatric and Perinatal Epidemiology 25:246-54.
- Lee, K.A., Chang, M.H., Park, M.-H., Park, H., Ha, E.H., Park, E.A., Kim, Y.J., 2011. A Model for Prediction of Spontaneous Preterm Birth in Asymptomatic Women. Journal of Women's Health (15409996) 20:1825-31.
- Leigh, B., Milgrom, J., 2008. Risk factors for antenatal depression, postnatal depression and parenting stress. BMC Psychiatry 8:24.
- Lekea-Karanika, V., Tzoumaka-Bakoula, C., Matsaniotis, N.S., 1999. Sociodemographic determinants of low birthweight in Greece: A population study. Paediatric and Perinatal Epidemiology 13:65-77.
- Lelong, A., Jiroff, L., Blanquet, M., Mourgues, C., Leymarie, M.C., Gerbaud, L., Lémery, D., Vendittelli, F., 2015. Is individual social deprivation associated with adverse perinatal outcomes? Results of a French multicentre cross-sectional survey Journal of Preventive Medicine and Hygiene 56:E95-E101.
- Li, C., 2013. Examining the relationship between maternal central fat patterning and infant body composition. University of Kansas.
- Li, X., Sundquist, J., Sundquist, K., 2010. Parental occupation and risk of small-for-gestational-age births: A nationwide epidemiological study in Sweden. Human Reproduction 25:1044-50.
- Lin, H.C., Chiu, C.C.J., Chen, S.F., Lou, H.Y., Chiu, W.T., Chen, Y.H., 2010. Ulcerative colitis and pregnancy outcomes in an Asian population. American Journal of Gastroenterology 105:387-94.
- Lin, L., Chen, Y.-H., Sun, W., Gong, J.-J., Li, P., Chen, J.-J., Yan, H., Ren, L.-W., Chen, D.-J., 2019. Risk factors of obstetric admissions to the intensive care unit: An 8-year retrospective study. Medicine 98.
- Lin, S., Herdt-Losavio, M.L., Chapman, B.R., Munsie, J.-P., Olshan, A.F., Druschel, C.M., 2013. Maternal occupation and the risk of major birth defects: a follow-up analysis from the National Birth Defects Prevention Study. International Journal of Hygiene & Environmental Health 216:317-23.
- Lin, Y.C., Chen, M.H., Hsieh, C.J., Chen, P.C., 2011. Effect of rotating shift work on childbearing and birth weight: A study of women working in a semiconductor manufacturing factory. World Journal of Pediatrics 7:129-35.
- Lina, W., Bo, Y., Shiyuan, Z., Huafang, G., Fengyu, W., Jiping, Z., Haili, W., Yanli, W., 2018. Risk factors and methylenetetrahydrofolate reductase gene in congenital heart disease. Journal of Thoracic Disease 10:441-47.
- Lindqvist, M., Persson, M., Lindkvist, M., Mogren, I., 2014. No consensus on gestational diabetes mellitus screening regimes in Sweden: Pregnancy outcomes in relation to different screening regimes 2011 to 2012, a cross-sectional study. BMC Pregnancy and Childbirth 14 (1) (no pagination).
- Liu, L., Setse, R., Grogan, R., Powe, N.R., Nicholson, W.K., 2013. The effect of depression symptoms and social support on black-white differences in health-related quality of life in early pregnancy: the health status in pregnancy (HIP) study. BMC Pregnancy and Childbirth 13:9.
- Liu, Y., Murphy, S.K., Murtha, A.P., Fuemmeler, B.F., Schildkraut, J., Huang, Z., Overcash, F., Kurtzberg, J., Jirtle, R., et al., 2012. Depression in pregnancy, infant birth weight and DNA methylation of imprint regulatory elements. Epigenetics 7:735-46.
- Longo, D.R., Kruse, R.L., LeFevre, M.L., Schramm, W.F., Stockbauer, J.W., Howell, V., 1999. An investigation of social and class differences in very-low-birth-weight outcomes: a continuing public health concern. Journal of Health Care Finance 25:75-89.
- Lorente, C., Cordier, S., Bergeret, A., De Walle, H.E.K., Goujard, J., Ayme, S., Knill-Jones, R., Calzolari, E., Bianchi, F., et al., 2000. Maternal occupational risk factors for oral clefts. Scandinavian Journal of Work, Environment and Health 26:137-45.
- Luo, B., Ma, X., 2013. Risk factors for preeclampsia: a case–control study. Hypertension in Pregnancy 32:432-38.
- Luo, Z.-C., Wilkins, R., Kramer, M.S., 2006. Effect of neighbourhood income and maternal education on birth outcomes: a population-based study. CMAJ 174:1415-20.

- Luque-Fernandez, M.A., Franco, M., Gelaye, B., Schomaker, M., Garitano, I.G., D'Este, C., Williams, M.A., 2013.

  Unemployment and stillbirth risk among foreign-born and Spanish pregnant women in Spain, 2007-2010: A multilevel analysis study. European Journal of Epidemiology 28:991-99.
- Luque-Fernandez, M.A., Lone, N.I., Gutierrez-Garitano, I., Bueno-Cavanillas, A., 2012. Stillbirth risk by maternal socioeconomic status and country of origin: a population-based observational study in Spain, 2007-08. European Journal of Public Health 22:524-29.
- Luque-Fernandez, M.A., Thomas, A., Gelaye, B., Racape, J., Sanchez, M.J., Williams, M.A., 2019. Secular trends in stillbirth by maternal socioeconomic status in Spain 2007-15: a population-based study of 4 million births. European journal of public health. 23.
- Magnussen, E.B., Vatten, L.J., Lund-Nilsen, T.I., Salvesen, K.A., Davey Smith, G., Romundstad, P.R., 2007. Prepregnancy Cardiovascular Risk Factors as Predictors of Pre-Eclampsia: Population Based Cohort Study. BMJ (British Medical Journal) 335:978-81.
- Maleckiene, L., Nadisauskiene, R., Bergstrom, S., 2001. Socio-economic, demographic and obstetric risk factors for late fetal death of unknown etiology in Lithuania: A case Referent study. Acta Obstetricia et Gynecologica Scandinavica 80:321-25.
- Mannocci, A., Vaschetto, C., Semyonov, L., Poppa, G., Massimi, A., Rabacchi, G., Boccia, A., La Torre, G., 2014. Maternal smoking and socio-demographic characteristics in correlation with low birth weight: A Turin (piedmont) study. Zdravstveno Varstvo 53:221-25.
- Marcoux, S., Bérubé, S., Brisson, C., Mondor, M., 1999. Job strain and pregnancy-induced hypertension. Epidemiology: 376-82.
- Margerison-Zilko, C.E., Shrimali, B.P., Eskenazi, B., Lahiff, M., Lindquist, A.R., Abrams, B.F., 2012. Trimester of maternal gestational weight gain and offspring body weight at birth and age five. Maternal and Child Health Journal 16:1215-23.
- Marquez-Calderon, S., Ruiz-Ramos, M., Juarez, S., Lopez, J.L., 2011. Caesarean delivery in Andalusia, Spain. Relationship with social, clinical and health services factors (2007-2009). [Spanish]. Revista Espanola de Salud Publica 85:205-15.
- Martins, M.E.P., Esmeraldo, C.U.P., Sabia, J.P.D., Carvalho, J.H.L., Suano-Souza, F.I., Sarni, R.O.S., 2018. Vitamin D Postpartum Concentrations: Relationship with Nutritional Condition and Morbidities during Pregnancy. Journal of Pregnancy 2018:1070528.
- Masukume, G., Khashan, A.S., Kenny, L.C., Baker, P.N., Nelson, G., 2015. Risk factors and birth outcomes of anaemia in early pregnancy in a nulliparous cohort. PLoS One 10 (4) (no pagination).
- Mathews, M.E., Leerkes, E.M., Lovelady, C.A., Labban, J.D., 2014. Psychosocial predictors of primiparous breastfeeding initiation and duration. Journal of Human Lactation: official journal of International Lactation Consultant Association 30:480-87.
- McCowan, L.M., Dekker, G.A., Chan, E., Stewart, A., Chappell, L.C., Hunter, M., Moss-Morris, R., North, R.A., 2009. Spontaneous preterm birth and small for gestational age infants in women who stop smoking early in pregnancy: prospective cohort study. BMJ 338:b1081.
- McCowan, L.M., Groom, K.M., 2013. Identifying risk factors for stillbirth. BMJ.
- McGovern, M.E., 2016. Progress and the lack of progress in addressing infant health and infant health inequalities in Ireland during the 20th century. Statistical and Social Inquiry Society of Ireland, Barrington Lecture. www. ssisi. ie/McGovern Infant Mortality. pdf.
- Mealing, N., Roberts, C., Ford, J., Simpson, J., Morris, J., 2009. Trends in induction of labour, 1998–2007: a population-based study. Australian and New Zealand Journal of Obstetrics and Gynaecology 49:599-605.
- Medveczky, E., Puhó, E., 2004. Relationship of the parental socio-economic status and the prevention of neural-tube defects in Hungary. Magyar Noorvosok Lapja 67:35-43.
- Meltzer-Brody, S., Maegbaek, M.L., Medland, S.E., Miller, W.C., Sullivan, P., Munk-Olsen, T., 2017. Obstetrical, pregnancy and socio-economic predictors for new-onset severe postpartum psychiatric disorders in primiparous women. Psychological Medicine 47:1427-41.
- Messer, L.C., Kaufman, J.S., Dole, N., Savitz, D.A., Laraia, B.A., 2006. Neighborhood crime, deprivation, and preterm birth. Annals of Epidemiology 16:455-62.
- Messer, L.C., Vinikoor, L.C., Laraia, B.A., Kaufman, J.S., Eyster, J., Holzman, C., Culhane, J., Elo, I., Burke, J.G., et al., 2008. Socioeconomic domains and associations with preterm birth. Social science & Medicine 67:1247-57.
- Miller, E.C., Yaghi, S., Boehme, A.K., Willey, J.Z., Elkind, M.S., Marshall, R.S., 2016. Mechanisms and outcomes of stroke during pregnancy and the postpartum period: a cross-sectional study. Neurology: Clinical Practice 6:29-39.
- Miranda Amorim, F.C., do Nascimento Neves, A.C., de Sousa Moreira, F., da Silva Oliveira, A.D., Sampaio Nery, I., 2017.
  Profile of pregnant women with pre-eclampsia. Journal of Nursing UFPE / Revista de Enfermagem UFPE 11:1574-82.
- Mitchell, A., Christian, L., 2017. Financial strain and birth weight: the mediating role of psychological distress. Archives of Women's Mental Health 20:201-08.
- Mitchell, E.A., Robinson, E., Clark, P.M., Becroft, D.M.O., Glavish, N., Pattison, N.S., Pryor, J.E., Thompson, J.M.D., Wild, C.J., 2004. Maternal nutritional risk factor for small for gestational age babies in a developed country: a case-control study. Archives of Disease in Childhood -- Fetal & Neonatal Edition 89:F431-5.
- Morales-Suárez-Varela, M., Kaerlev, L., Jin Liang, Z., Bonde, J.P., Nohr, E.A., Llopis-González, A., Gimeno-Clemente, N., Olsen, J., 2011. Unemployment and pregnancy outcomes: A study within the Danish National Birth Cohort. Scandinavian Journal of Public Health 39:449-56.
- Moreira, M.E.F.H., Silva, C.L., Freitas, R.F., Macedo, M.S., Lessa, A.D.C., 2017a. Socioeconomic and gestational determinants of birth weight of term infants. [Portuguese]. Medicina (Brazil) 50:83-90.
- Moreira, M.E.F.H., Silva, C.L., Freitas, R.F., Macêdo, M.S., Lessa, A.D.C., 2017b. Socioeconomic and gestational determinants of birth weight of term infants. Medicina (Brazil) 50:83-90.
- Morgen, C.S., Bjork, C., Andersen, P.K., Mortensen, L.H., Nybo Andersen, A.M., 2008. Socioeconomic position and the risk of preterm birth A study within the Danish National Birth Cohort. International Journal of Epidemiology 37:1109-20.

  Mortensen, L.H., 2013. Socioeconomic inequality in birth weight and gestational age in Denmark 1996–2007: Using a family-
- based approach to explore alternative explanations. Social Science & Medicine 76:1-7.

  Mortensen, L.H., Diderichsen, F., Arntzen, A., Gissler, M., Cnattingius, S., Schnor, O., Davey-Smith, G., Nybo Andersen, A.M.,
- 2008. Social inequality in fetal growth: A comparative study of Denmark, Finland, Norway and Sweden in the period 1981-2000. Journal of Epidemiology and Community Health 62:325-31.
- Mortensen, L.H., Diderichsen, F., Smith, G.D., Andersen, A.M.N., 2009. The social gradient in birthweight at term:

  Quantification of the mediating role of maternal smoking and body mass index. Human Reproduction 24:2629-35.
- Mott, S., Schiller, C., Richards, J., O'Hara, M., Stuart, S., 2011. Depression and anxiety among postpartum and adoptive mothers. Archives of Women's Mental Health 14:335-43.
- Moutquin, J.-M., 2003. Socio-economic and psychosocial factors in the management and prevention of preterm labour. BJOG: An International Journal of Obstetrics and Gynaecology 110:56-60.
- Murphy, D.J., Fahey, T., 2013. A retrospective cohort study of mode of delivery among public and private patients in an integrated maternity hospital setting. BMJ open 3:e003865.

- Murthy, B.K., Murthy, M.B., Prabhu, P.M., 2013. Maternal mortality in a tertiary care hospital: A 10-year review. International Journal of Preventive Medicine 4:105-09.
- Neggers, Y., Goldenberg, R.L., 2003. Some thoughts on body mass index, micronutrient intakes and pregnancy outcome. The Journal of Nutrition 133:1737S-40S.
- Neogi, S.B., Sharma, J., Negandhi, P., Chauhan, M., Reddy, S., Sethy, G., 2018. Risk factors for stillbirths: how much can a responsive health system prevent? BMC Pregnancy and Childbirth 18:33.
- Nepomnyaschy, L., 2009. Socioeconomic gradients in infant health across race and ethnicity. Maternal and Child Health Journal 13:720-31.
- Neves da Silva Velho, L., Aparecida Vieira, M., de Almeida Lima, C., Marques da Costa, F., Almeida Carneiro, J., Veloso Dias, O., 2014. Sociodemographic characteristics of women who suffered miscarriages. Journal of Nursing UFPE / Revista de Enfermagem UFPE 8:2983-90.
- Newman, R.B., Goldenberg, R.L., Moawad, A.H., Iams, J., Meis, P., Das, A., Miodovnik, M., Caritis, S., Thurnau, G., et al., 2001.
  Occupational fatigue and preterm premature rupture of membranes. American Journal of Obstetrics and Gynecology 184:438-46.
- Nilses, C., Persson, M., Lindkvist, M., Petersson, K., Mogren, I., 2017. High weight gain during pregnancy increases the risk for emergency caesarean section - Population-based data from the Swedish Maternal Health Care Register 2011-2012. Sexual and Reproductive Healthcare 11:47-52.
- Nilsson, E., Lichtenstein, P., Cnattingius, S., Murray, R.M., Hultman, C.M., 2002. Women with schizophrenia: pregnancy outcome and infant death among their offspring. Schizophrenia Research 58:221-29
- outcome and infant death among their offspring. Schizophrenia Research 58:221-29.

  Noronha, J.A., Bhaduri, A., Vinod Bhat, H., Kamath, A., 2010. Maternal risk factors and anaemia in pregnancy: a prospective retrospective cohort study. Journal of Obstetrics & Gynaecology 30:132-6.
- Norsker, F.N., Espenhain, L., Rogvi, S.A., Morgen, C.S., Andersen, P.K., Andersen, A.M.N., 2012. Socioeconomic position and the risk of spontaneous abortion: A study within the Danish National Birth Cohort. BMJ Open 2 (3) (no pagination).
- O'donnell, M.J., Xavier, D., Liu, L., Zhang, H., Chin, S.L., Rao-Melacini, P., Rangarajan, S., Islam, S., Pais, P., et al., 2010. Risk factors for ischaemic and intracerebral haemorrhagic stroke in 22 countries (the INTERSTROKE study): a case-control study. The Lancet 376:112-23.
- Odd, D., Lewis, G., Gunnell, D., Rasmussen, F., 2014. Risk of low Apgar scores and socioeconomic status over a 30-year period. Journal of Maternal-Fetal & Neonatal Medicine 27:603-07.
- Oftedal, A.M., Busterud, K., Irgens, L.M., Haug, K., Rasmussen, S., 2016. Socio-economic risk factors for preterm birth in Norway 1999-2009. Scandinavian Journal of Public Health 44:587-92.
- Olesen, C., Thrane, N., Rønholt, A., Olsen, J., Henriksen, T.B., 2009. Association between social position and congenital anomalies: a population-based study among 19,874 Danish women. Scandinavian Journal of Public Health 37:246-51.
- Oliveira, C., Seleme, M., Cansi, P.F., Consentino, R.F., Kumakura, F.Y., Moreira, G.A., Berghmans, B., 2013. Urinary incontinence in pregnant women and its relation with socio-demographic variables and quality of life. Revista Da Associacao Medica Brasileira 59:460-6.
- Olsen, O., Madsen, M., 1999. Effects of maternal education on infant mortality and stillbirths in Denmark: original article. Scandinavian Journal of Public Health 27:128-36.
- Osborn, J.F., Cattaruzza, M.S., Spinelli, A., 2000. Risk of spontaneous abortion in Italy, 1978-1995, and the effect of maternal age, gravidity, marital status, and education. American Journal of Epidemiology 151:98-105.
- Oskoui, M., Messerlian, C., Blair, A., Gamache, P., Shevell, M., 2016. Variation in cerebral palsy profile by socio-economic status. Developmental Medicine & Child Neurology 58:160-66.
- Ota, E., Ganchimeg, T., Morisaki, N., Vogel, J.P., Pileggi, C., Ortiz-Panozo, E., Souza, J.P., Mori, R., Maternal, W.M.-C.S.o., et al., 2014. Risk factors and adverse perinatal outcomes among term and preterm infants born small-for-gestational-age: secondary analyses of the WHO Multi-Country Survey on Maternal and Newborn Health. PLoS One 9:e105155.
- Paarlberg, K.M., Vingerhoets, A.J., Passchier, J., Dekker, G.A., Heinen, A.G., van Geijn, H.P., 1999. Psychosocial predictors of low birthweight: a prospective study. British Journal of Obstetrics & Gynaecology 106:834-41.

  Paauw, J.D., Bierling, S., Cook, C.R., Davis, A.T., Paauw, J.D., Bierling, S., Cook, C.R., Davis, A.T., 2005. Hyperemesis gravidarum
- Paauw, J.D., Bierling, S., Cook, C.R., Davis, A.T., Paauw, J.D., Bierling, S., Cook, C.R., Davis, A.T., 2005. Hyperemesis gravidarum and fetal outcome. JPEN Journal of Parenteral & Enteral Nutrition 29:93-96.
- Pallasmaa, N., Ekblad, U., AITOKALLIO-TALLBERG, A., Uotila, J., Raudaskoski, T., ULANDER, V.M., Hurme, S., 2010. Cesarean delivery in Finland: maternal complications and obstetric risk factors. Acta obstetricia et Gynecologica Scandinavica 89:896-902.
- Pandolfo, M.C., Catania, M., Dardanoni, G., Rinoldo, C., Bertolazzi, G., Ferrara, C., Palumbo, E., D'Anna, M.R., 2016. Epidemiology of preeclampsia in a Sicilian Hospital. Giornale Italiano di Ostetricia e Ginecologia 38:171-75.
- Paputo, L., Banhidy, F., Czeizel, A.E., 2011. Maternal characteristics and birth outcomes of pregnant women who had offspring with congenital ear abnormalities a population-based casecontrol study. Journal of Maternal-Fetal and Neonatal Medicine 24:1107-14.
- Parazzini, F., Cipriani, S., Chiaffarino, F., Sandretti, F., Bortolus, R., Chiantera, V., 2007. Induced abortion and risk of small-forgestational-age birth. BJOG 114:1414.
- Patiño Suárez, J.T., Campos-Uscanga, Y., 2018. Las semanas de gestación como factor asociado a la práctica de la lactancia materna inmediata. Avances en Enfermeria 36:153-60.
- Pevalin, D.J., Wade, T.J., Brannigan, A., Sauve, R., 2001. Beyond biology: The social context of prenatal behaviour and birth outcomes. Sozial- und Praventivmedizin 46:233-39.
- Peyvandi, S., Rychik, J., Zhang, X., Shea, J.A., Goldmuntz, E., 2015. Preconceptual Folic Acid Use and Recurrence Risk Counseling for Congenital Heart Disease. Congenital Heart Disease 10:219-25.
- Phillips, G.S., Wise, L.A., Rich-Edwards, J.W., Stampfer, M.J., Rosenberg, L., 2009. Income incongruity, relative household income, and preterm birth in the Black Women's Health Study. Social Science & Medicine 68:2122-28.
- Pierik, F.H., Burdorf, A., Deddens, J.A., Juttmann, R.E., Weber, R.F.A., 2004. Maternal and paternal risk factors for cryptorchidism and hypospadias: a case-control study in newborn boys. Environmental Health Perspectives 112:1570-76.
- Poulsen, G., Andersen, A.M.N., Mortensen, L.H., Jaddoe, V.W.V., Raat, H., Magnus, P., Stoltenberg, C., Osler, M., Andersen, A.-M.N., 2019. Does smoking during pregnancy mediate educational disparities in preterm delivery? Findings from three large birth cohorts. Paediatric & Perinatal Epidemiology 33:164-71.
- Profit, J., Zupancic, J.A.F., McCormick, M.C., Richardson, D.K., Escobar, G.J., Tucker, J., Tarnow-Mordi, W., Parry, G., 2006. Moderately premature infants at Kaiser Permanente Medical Care Program in California are discharged home earlier than their peers in Massachusetts and the United Kingdom. Archives of Disease in Childhood: Fetal and Neonatal Edition 91:F245-F50.
- Prunet, C., Delnord, M., Saurel-Cubizolles, M.J., Goffinet, F., Blondel, B., 2017. Risk factors of preterm birth in France in 2010 and changes since 1995: Results from the French National Perinatal Surveys. Journal of Gynecology Obstetrics and Human Reproduction 46:19-28.
- Pschirrer, E.R., Monga, M., 2000. Risk factors for preterm labor. Clinical Obstetrics and Gynecology 43:727-34

- Raatikainen, K., Heiskanen, N., Heinonen, S., 2006. Does unemployment in family affect pregnancy outcome in conditions of high quality maternity care? BMC Public Health 6:46.
- Racape, J., De Spiegelaere, M., Alexander, S., Dramaix, M., Buekens, P., Haelterman, E., 2010. High perinatal mortality rate among immigrants in Brussels. European Journal of Public Health 20:536-42.
- Räisänen, S., Gissler, M., Sankilampi, U., Saari, J., Kramer, M.R., Heinonen, S., 2013. Contribution of socioeconomic status to the risk of small for gestational age infants—a population-based study of 1,390,165 singleton live births in Finland. International Journal for Equity in Health 12:28.
- Rasch, V., Gammeltoft, T., Knudsen, L.B., Tobiassen, C., Ginzel, A., Kempf, L., 2008. Induced abortion in Denmark: effect of socio-economic situation and country of birth. European Journal of Public Health 18:144-49.
- Rasch, V., Knudsen, L.B., Wielandt, H., 2001. Pregnancy planning and acceptance among Danish pregnant women. Acta Obstetricia et Gynecologica Scandinavica 80:1030-35.
- Rasch, V., Wielandt, H., Knudsen, L.B., 2002. Living conditions, contraceptive use and the choice of induced abortion among pregnant women in Denmark. Scandinavian Journal of Public Health 30:293-99.
- Ray, J., Vermeulen, M., Shapiro, J., Kenshole, A., 2001. Maternal and neonatal outcomes in pregestational and gestational diabetes mellitus, and the influence of maternal obesity and weight gain: the DEPOSIT\* study. QJM 94:347-56.
- Read, A.W., Stanley, F.J., 1993. Small-for-gestational-age term birth: the contribution of socio-economic, behavioural and biological factors to recurrence. Paediatric and Perinatal Epidemiology 7:177-94.
- Reading, R., 2008. Explaining educational inequalities in preterm birth. The Generation R Study. Child Care, Health and Development 34:700.
- Reime, B., Ratner, P.A., Tomaselli-Reime, S.N., Kelly, A., Schuecking, B.A., Wenzlaff, P., 2006. The Role of Mediating Factors in the Association between Social Deprivation and Low Birth Weight in Germany. Social Science & Medicine 62:1731-44.
- Renes, L., Barka, N., Gyurkovits, Z., Paulik, E., Nemeth, G., Orvos, H., 2018. Predictors of caesarean section-a cross-sectional study in Hungary. Journal of Maternal-Fetal and Neonatal Medicine 31:320-24.
- Restall, A., Taylor, R.S., Thompson, J., Flower, D., Dekker, G.A., Kenny, L.C., Poston, L., McCowan, L.M., 2014. Risk factors for excessive gestational weight gain in a healthy, nulliparous cohort. Journal of Obesity 2014.
- Ribeiro, J.F., Oliveira Rodrigues, C., Rodrigues Bezerra, V.o., de Almeida Chaves Soares, M.d.S., Germano Sousa, P., 2015. Sociodemographic and clinical characteristics of parturients with preeclampsia. Journal of Nursing UFPE / Revista de Enfermagem UFPE 9:7917-23.
- Ribeiro Lages, C.D., Oliveira de Sousa, J.C., Bezerra Cunha, K.J., da Costa Silva, N., Melo Guimarães dos Santos, T.M., 2014. Fatores preditores para a admissão do recém-nascido na unidade de terapia intensiva...Predictive factors for the admission of a newborn in an intensive care unit. Rev Rene 15:03-Nov.
- Rifas-Shiman, S.L., Fleisch, A., Hivert, M.F., Mantzoros, C., Gillman, M.W., Oken, E., 2017. First and second trimester gestational weight gains are most strongly associated with cord blood levels of hormones at delivery important for glycemic control and somatic growth. Metabolism: Clinical and Experimental 69:112-19.
- Robert, E., Despiegelaere, M., Dramaix, M., Swennen, B., 2014. Breastfeeding in the French-speaking community of Belgium (2009). [French]. Archives de Pediatrie 21:355-62.
- Roberts, C.L., Algert, C.S., Carnegie, M., Peat, B., 2002. Operative delivery during labour: trends and predictive factors Paediatric and Perinatal Epidemiology 16:115-23.
- Roberts, C.L., Ford, J.B., Algert, C.S., Bell, J.C., Simpson, J.M., Morris, J.M., 2009. Trends in adverse maternal outcomes during childbirth: a population-based study of severe maternal morbidity. BMC Pregnancy and Childbirth 9:7.
- Robertson, E., Malmstrom, M., Johansson, S.E., 2005. Do foreign-born women in Sweden have an increased risk of nonnormal childbirth? Acta Obstetricia et Gynecologica Scandinavica 84:825-32.
- Rocheleau, C.M., Bertke, S.J., Lawson, C.C., Romitti, P.A., Desrosiers, T.A., Agopian, A.J., Bell, E., Gilboa, S.M., National Birth Defects Prevention, S., 2017. Factors associated with employment status before and during pregnancy: Implications for studies of pregnancy outcomes. American Journal of Industrial Medicine 60:329-41.
- Rodrigues, T., Barros, H., 2008. Short interpregnancy interval and risk of spontaneous preterm delivery. European Journal of Obstetrics and Gynecology and Reproductive Biology 136:184-88.
- Rodríguez, C., Regidor, E., Gutiérrez-Fisac, J.L., 1995. Low birth weight in Spain associated with sociodemographic factors. Journal of Epidemiology & Community Health 49:38-42.
  Rojas, G., Fritsch, R., Solis, J., Gonzalez, M., Guajardo, V., Araya, R., 2006. [Quality of life of women depressed in the post-
- Rojas, G., Fritsch, K., Solis, J., Gonzalez, M., Gudjardo, V., Araya, K., 2006. [Quality of file of women depressed in the postpartum period]. Revista Medica de Chile 134:713-20.

  Rom A.J. Mortansen, L.H. Chattingius, S. Antzan, A. Giscler, M. Andersen, A.-M. N. 2012. A comparative study of
- Rom, A.L., Mortensen, L.H., Cnattingius, S., Arntzen, A., Gissler, M., Andersen, A.-M.N., 2012. A comparative study of educational inequality in the risk of stillbirth in Denmark, Finland, Norway and Sweden 1981-2000. Journal of Epidemiology & Community Health 66:240-46.
- Rönö, K., Masalin, S., Kautiainen, H., Gissler, M., Raina, M., Eriksson, J.G., Laine, M.K., 2019. Impact of maternal income on the risk of gestational diabetes mellitus in primiparous women. Diabetic Medicine 36:214-20.
- Rosa, M.J., Nentin, F., Bosquet Enlow, M., Hacker, M.R., Pollas, N., Coull, B., Wright, R.J., 2019. Sex-specific associations between prenatal negative life events and birth outcomes. Stress:1-7.
- Ruth, C.A., Roos, N., Hildes-Ripstein, E., Brownell, M., 2012. 'The influence of gestational age and socioeconomic status on neonatal outcomes in late preterm and early term gestation: A population based study'. BMC Pregnancy and Childbirth 12 (no pagination).
- Sachdeva, S., Nanda, S., Bhalla, K., Sachdeva, R., 2014. Gross congenital malformation at birth in a government hospital. Indian Journal of Public Health 58:54-56.
- Sadovsky, A.D., Matijasevich, A., Santos, I.S., Barros, F.C., Miranda, A.E., Silveira, M.F., 2016. LBW and IUGR temporal trend in 4 population-based birth cohorts: the role of economic inequality. BMC Pediatrics 16:115.
- Salvador, J., Cano-Serral, G., Rodríguez-Sanz, M., Lladonosa, A., Borrell, C., 2009. Inequalities in caesarean section: influence of the type of maternity care and social class in an area with a national health system. Journal of Epidemiology & Community Health 63:259-61.
- Saurel-Cubizolles, M.J., Zeitlin, J., Lelong, N., Papiernik, E., Di Renzo, G.C., Bréart, G., 2004. Employment, working conditions, and preterm birth: results from the Europop case-control survey. Journal of Epidemiology & Community Health 58:395-401.
- Savitz, D.A., Kaufman, J.S., Dole, N., Siega-Riz, A.M., Thorp, J.M., Kaczor, D.T., 2004. Poverty, education, race, and pregnancy outcome. Ethnicity & Disease 14:322-29.
- Scharber, H., 2014. Policy brief. Do unemployed women give birth to infants with higher rates of infant mortality and low birthweight? Journal of Health & Social Behavior 55:265.
- Schechtman, K.B., Gray, D.L., Baty, J.D., Rothman, S.M., 2002. Decision-making for termination of pregnancies with fetal anomalies: Analysis of 53,000 pregnancies. Obstetrics and Gynecology 99:216-22.
- Segre, L.S., O'Hara, M.W., Arndt, S., Stuart, S., 2007. The prevalence of postpartum depression. Social Psychiatry and Psychiatric Epidemiology 42:316-21.
- Sellstrom, E., Arnoldsson, G., Bremberg, S., Hjern, A., 2007. Are there differences in birth weight between neighbourhoods in a Nordic welfare state? BMC Public Health 7 (no pagination).

- Shah, P.E., Clements, M., Poehlmann, J., 2011. Maternal resolution of grief after preterm birth: Implications for infant attachment security. Pediatrics 127:284-92.
- Shankaran, S., Lin, A., Maller-Kesselman, J., Zhang, H., O'Shea, T.M., Bada, H.S., Kaiser, J.R., Lifton, R.P., Bauer, C.R., et al., 2014. Maternal race, demography, and health care disparities impact risk for intraventricular hemorrhage in preterm neonates. Journal of Pediatrics 164:1005-11.e3.
- Sheiner, E., Shoham-Vardi, I., Hadar, A., Hallak, M., Hackmon, R., Mazor, M., 2002. Incidence, obstetric risk factors and pregnancy outcome of preterm placental abruption: a retrospective analysis. The Journal of Maternal-Fetal & Neonatal Medicine 11:34-39.
- Sheldon, W.R., Blum, J., Vogel, J.P., Souza, J.P., Gulmezoglu, A.M., Winikoff, B., 2014. Postpartum haemorrhage management, risks, and maternal outcomes: findings from the World Health Organization Multicountry Survey on Maternal and Newborn Health. BJOG 121:5.
- Siahanidou, T., Dessypris, N., Analitis, A., Mihas, C., Evangelou, E., Chrousos, G., Petridou, E., 2019. Disparities of infant and neonatal mortality trends in Greece during the years of economic crisis by ethnicity, place of residence and human development index: a nationwide population study. BMJ Open 9:e025287.
- Silva, L.M., Coolman, M., Steegers, E.A.P., Jaddoe, V.W.V., Moll, H.A., Hofman, A., Mackenbach, J.P., Raat, H., 2008a. Low socioeconomic status is a risk factor for preeclampsia: The Generation R Study. Journal of Hypertension 26:1200-08.
- Silva, L.M., Coolman, M., Steegers, E.A.P., Jaddoe, V.W.V., Moll, H.A., Hofman, A., Mackenbach, J.P., Raat, H., 2008b. Maternal educational level and risk of gestational hypertension: The Generation R Study. Journal of Human Hypertension 27:483-92.
- Silva, L.M., Jansen, P.W., Steegers, E.A.P., Jaddoe, V.W.V., Arends, L.R., Tiemeier, H., Verhulst, F.C., Moll, H.A., Hofman, A., et al., 2010. Mother's educational level and fetal growth: The genesis of health inequalities. International Journal of Epidemiology 39:1250-61.
- Simhan, H.N., Krohn, M.A., 2009. First-trimester cervical inflammatory milieu and subsequent early preterm birth. American Journal of Obstetrics and Gynecology 200:377.e1-77.e4.
- Singnoi, W., Wanapirak, C., Sekararithi, R., Tongsong, T., 2019. A cohort study of the association between maternal serum Inhibin-A and adverse pregnancy outcomes: A population-based study. BMC Pregnancy and Childbirth 19 (1) (no pagination).
- Siwach, M., 2009. Birth weight of neonates in relation to socio economic profile of families. Journal of Dairying Foods & Home Sciences 28
- Slama, R., Morgestern, V., Cyrys, J., Zutavern, A., Herbarth, O., Wichmann, H.E., Heinrich, J., 2007. Traffic-related atmospheric pollutants levels during pregnancy and offspring's term birth weight: A study relying on a land-use regression exposure model. Environmental Health Perspectives 115:1283-92.
- Snijder, C.A., Brand, T., Jaddoe, V., Hofman, A., Mackenbach, J.P., Steegers, E.A., Burdorf, A., 2012. Physically demanding work, fetal growth and the risk of adverse birth outcomes. The Generation R Study. Occupational & Environmental Medicine 69:543-50.
- Sourila, D., Alikari, V., Prezerakos, P., Tsironi, M., Zyga, S., 2015. Frequency of breastfeeding in postpartum women and related factors. Archives of Hellenic Medicine 32:484-91.
- Souza, M.A.C.d., 2015. Fatores determinantes da near miss materna em uma unidade de terapia intensiva obstétrica: avaliação das competências profissionais da área médica. Universidade Federal do Rio Grande do Norte.
- Sow, M., Racape, J., Schoenborn, C., De Spiegelaere, M., 2018. Is the socioeconomic status of immigrant mothers in Brussels relevant to predict their risk of adverse pregnancy outcomes? BMC Pregnancy and Childbirth 18 (1) (no pagination).
- Sparks, T.N., Yeaton-Massey, A., Granados, J.M., Handler, S.J., Meyer, M.R., Caughey, A.B., 2015. Preference toward future mode of delivery: How do antepartum preferences and prior delivery experience contribute? Journal of Maternal-Fetal and Neonatal Medicine 28:1673-78.
- Spencer, N., 2004. Accounting for the social disparity in birth weight: Results from an intergenerational cohort. Journal of Epidemiology and Community Health 58:418-19.
- Stafford, R.S., 1991. The impact of nonclinical factors on repeat cesarean section. JAMA 265:59-63.
- Starfield, B., Shapiro, S., Weiss, J., Liang, K.-Y., Ra, K., Paige, D., Wang, X., 1991. Race, family income, and low birth weight. American Journal of Epidemiology 134:1167-74.
- Starling, A.P., Engel, S.M., Richardson, D.B., Baird, D.D., Haug, L.S., Stuebe, A.M., Klungsoyr, K., Harmon, Q., Becher, G., et al., 2014. Perfluoroalkyl substances during pregnancy and validated preeclampsia among nulliparous women in the norwegian mother and child cohort study. American Journal of Epidemiology 179:824-33.
- Staynova, R., Gueorguiev, S., Petkova-Gueorguieva, E., Petleshkova, P., 2018. A comparative study on diabetes selfmanagement in pregnant women with gestational diabetes and pre-existing diabetes. Biomedical Research (India) 29:3526-31.
- Straube, S., Voigt, M., Jorch, G., Hallier, E., Briese, V., Borchardt, U., 2010. Investigation of the association of Apgar score with maternal socio-economic and biological factors: An analysis of German perinatal statistics. Archives of Gynecology and Obstetrics 282:135-41.
- Stylianou-Riga, P., Kouis, P., Kinni, P., Rigas, A., Papadouri, T., Yiallouros, P.K., Theodorou, M., 2018. Maternal socioeconomic factors and the risk of premature birth and low birth weight in Cyprus: a case–control study. Reproductive Health 15:157.
- Sulima, M., Makara-Studzińska, M., Lewicka, M., Wiktor, K., Stawarz, B., Wiktor, H., 2014. Analysis of sociodemographic factors and obstetric situation in the context of the time of pregnancy completion with a preterm delivery. Journal of Public Health, Nursing and Medical Rescue 112:44-50.
- Sullivan, M.L., Leathers, S.J., Kelley, M.A., 2004. Family characteristics associated with duration of breastfeeding during early infancy among primiparas. Journal of Human Lactation 20:196-205.
- Sundquist, J., Sundquist, K., Johansson, S.E., Li, X., Winkleby, M., 2011. Mothers, places and small for gestational age births: a cohort study. Archives of Disease in Childhood 96:380-85.
- Teran, J.M., Varea, C., Juarez, S., Bernis, C., Bogin, B., 2018. Social disparities in low birth weight among Spanish mothers during the economic crisis (2007-2015). [Spanish]. Nutricion Hospitalaria 35:129-41.
- Thomas-Jackson, S.C., Bentley, G.E., Keyton, K., Reifman, A., Boylan, M., Hart, S.L., 2016. In-hospital Breastfeeding and Intention to Return to Work Influence Mothers' Breastfeeding Intentions. Journal of Human Lactation 32:NP76-NP83. Thompson, J.M.D., Irgens, L.M., Rasmussen, S., Daltveit, A.K., 2006. Secular trends in socio-economic status and the
- implication, j.g., igens, C.m., nasinusseri, S., Jarker, A.K., 2003. Secural trends in socio-economic status and the implications for preterm birth. Paediatric and Perinatal Epidemiology 20:182-87.

  Timmermans, S., Bonsel, G.J., Steegers-Theunissen, R.P.M., MacKenbach, J.P., Steyerberg, E.W., Raat, H., Verbrugh, H.A.
- Tiemeier, H.W., Hofman, A., et al., 2011. Individual accumulation of heterogeneous risks explains perinatal inequalities within deprived neighbourhoods. European Journal of Epidemiology 26:165-86.
- Tinloy, J., Chuang, C.H., Zhu, J., Pauli, J., Kraschnewski, J.L., Kjerulff, K.H., 2014. Exercise during Pregnancy and Risk of Late Preterm Birth, Cesarean Delivery, and Hospitalizations. Women's Health Issues 24:e99-e104.
- Tollanes, M.C., Thompson, J.M., Daltveit, A.K., Irgens, L.M., 2007. Cesarean section and maternal education; secular trends in Norway, 1967-2004. Acta Obstetricia et Gynecologica Scandinavica 86:840-8.

- Tong, V.T., England, L.I., Rockhill, K.M., D'Angelo, D.V., 2017. Risks of Preterm Delivery and Small for Gestational Age Infants: Effects of Nondaily and Low-Intensity Daily Smoking During Pregnancy. Paediatric and Perinatal Epidemiology 31:144-48.
- Too, G., Wen, T., Boehme, A.K., Miller, E.C., Leffert, L.R., Attenello, F.J., Mack, W.J., D'Alton, M.E., Friedman, A.M., 2018. Timing and risk factors of postpartum stroke. Obstetrics and Gynecology 131:70.
- Tsimbos, C., Verropoulou, G., 2011. Demographic and socioeconomic determinants of low birth weight and preterm births among natives and immigrants in Greece: an analysis using nationwide vital registration micro-data. Journal of Biosocial Science 43:271-83.
- Upadhyaya, S.K., Sharma, A., Raval, C.M., 2014. Postpartum psychosis: Risk factors identification. North American Journal of Medical Sciences 6:35-38.
- Vahratian, A., Buekens, P., Delvaux, T., Boutsen, M., Wang, Y., Kupper, L.L., 2004. Birthweight differences among infants of North African immigrants and Belgians in Belgium. European Journal of Public Health 14:381-83.
- Väisänen, H., 2018. Does the association between teen births or abortions and educational attainment vary by socioeconomic background in finland? Longitudinal and Life Course Studies 9:245-56.
- Van den Berg, G., van Eijsden, M., Galindo-Garre, F., Vrijkotte, T.G.M., Gemke, R.J.B.J., 2013. Smoking overrules many other risk factors for small for gestational age birth in less educated mothers. Early Human Development 89:497-501.
- van den Berg, G., van Eijsden, M., Vrijkotte, T.G.M., Gemke, R.J.B.J., 2012. Educational inequalities in perinatal outcomes: The mediating effect of smoking and environmental tobacco exposure. PLoS One 7 (5) (no pagination).
- van Rossem, L., Oenema, A., Steegers, E.A.P., Moll, H.A., Jaddoe, V.W.V., Hofman, A., Mackenbach, J.P., Raat, H., 2009. Are starting and continuing breastfeeding related to educational background? The Generation R Study. Pediatrics 123:e1017-27.
- Varea, C., Teran, J.M., Bernis, C., Bogin, B., Gonzalez-Gonzalez, A., 2016. Is the economic crisis affecting birth outcome in Spain? Evaluation of temporal trend in underweight at birth (2003-2012). Annals of Human Biology 43:169-82.
- Varela, M.M., Nohr, E.A., Llopis-González, A., Andersen, A.M., Olsen, J., 2009. Socio-occupational status and congenital anomalies. European Journal of Public Health 19:161-67.
- Vassilaki, M., Chatzi, L., Rasidaki, M., Bagkeris, E., Kritsotakis, G., Roumeliotaki, T., Koutis, A., Philalithis, A., Kogevinas, M., 2014. Caesarean deliveries in the mother-child (Rhea) cohort in Crete, Greece: Almost as frequent as vaginal births and even more common in first-time mothers. Hippokratia 18:298-305.
- Verropoulou, G., Tsimbos, C., 2013. Modelling the effects of maternal socio-demographic characteristics on the preterm and term birth weight distributions in Greece using quantile regression. Journal of Biosocial Science 45:375-90.
- Vieira, A.C.F., Alves, C.M.C., Rodrigues, V.P., Ribeiro, C.C.C., Gomes-Filho, I.S., Lopes, F.F., 2019. Oral, systemic and socioeconomic factors associated with preterm birth. Women & Birth 32:e12-e16.
- Viera, C.S., de Oliveira, B.R.G., Fiewski, M.F.C., Caldeira, S., 2012. Epidemiological profile of the mother-infant dyads hospitalized in obstetric rooming of a university hospital for treatment of neonatal hyperbilirubinemia. Acta Scientiarum - Health Sciences 34:103-12.
- Villalbi, J.R., Salvador, J., Cano-Serral, G., Rodriguez-Sanz, M.C., Borrell, C., 2007. Maternal smoking, social class and outcomes of pregnancy. Paediatric and Perinatal Epidemiology 21:441-47.
- Vrijkotte, T.G., van der Wal, M.F., van Eijsden, M., Bonsel, G.J., 2009. First-trimester working conditions and birthweight: a prospective cohort study. American Journal of Public Health 99:1409-16.
- Wadhwa, P.D., Garite, T.J., Porto, M., Glynn, L., Chicz-DeMet, A., Dunkel-Schetter, C., Sandman, C.A., 2004. Placental corticotropin-releasing hormone (CRH), spontaneous preterm birth, and fetal growth restriction: a prospective investigation. American Journal of Obstetrics and Gynecology 191:1063-69.
- Waldenstrom, U., Cnattingius, S., Vixner, L., Norman, M., 2017. Advanced maternal age increases the risk of very preterm birth, irrespective of parity: a population-based register study. BJOG: An International Journal of Obstetrics and Gynaecology 124:1235-44.
- Walfisch, A., Brown, R., Mallozzi, A., Hallak, M., Shrim, A., 2016. Maternal characteristics of pregnancies with intrauterine fetal demise. Journal of Perinatal Medicine 44:779-84.
- Weichert, A., Weichert, T.M., Bergmann, R.L., Henrich, W., Kalache, K.D., Richter, R., Neymeyer, J., Bergmann, K.E., 2015. Factors for Preterm Births in Germany An Analysis of Representative German Data (KiGGS). Geburtshilfe und Frauenheilkunde 75:819-26.
- Whelan, E.A., Lawson, C.C., Grajewski, B., Hibert, E.N., Spiegelman, D., Rich-Edwards, J.W., 2007. Work schedule during pregnancy and spontaneous abortion. Epidemiology 18:350-55.
- Whitaker, K.M., Ingram, K.H., Appiah, D., Nicholson, W.K., Bennett, W.L., Lewis, C.E., Reis, J.P., Schreiner, P.J., Gunderson, E.P., 2018. Prepregnancy Fitness and Risk of Gestational Diabetes: A Longitudinal Analysis. Medicine & Science in Sports & Exercise 50:1613-19.
- Whitehead, N.S., 2012. The relationship of socioeconomic status to preterm contractions and preterm delivery. Maternal and Child Health Journal 16:1645-56.
- Wisner, K.L., Sit, D., O'Shea, K., Bogen, D.L., Clark, C.T., Pinheiro, E., Yang, A., Ciolino, J.D., 2019. Bipolar disorder and psychotropic medication: Impact on pregnancy and neonatal outcomes. Journal of Affective Disorders 243:220-25.
- Wong, L.F., Wilkes, J., Korgenski, K., Varner, M.W., Manuck, T.A., 2016. Risk factors associated with preterm birth after a prior term delivery. BJOG 123:1772.
- Wu, M., Li, X., Feng, B., Wu, H., Qiu, C., Zhang, W., 2014. Poor sleep quality of third-trimester pregnancy is a risk factor for postpartum depression. Medical Science Monitor 20:2740-45.
- Xu, F., Du, X., Xie, L., 2015. Vaginitis in pregnancy is related to adverse perinatal outcome. Pakistan Journal of Medical Sciences 31:582-86.
- Yilmaz, Z., Sahin, F.I., Bulakbasi, T., Yuregir, O.O., Tarim, E., Yanik, F., 2008. Ethical considerations regarding parental decisions for termination following prenatal diagnosis of sex chromosome abnormalities. Genetic Counseling 19:345-52
- Young, R.L., Weinberg, J., Vieira, V., Aschengrau, A., Webster, T.F., 2010. A multilevel non-hierarchical study of birth weight and socioeconomic status. International Journal of Health Geographics 9:36.
- Yu, Y., Liew, Z., Wang, A., Arah, O.A., Olsen, J., Cnattingius, S., Qin, G., Obel, C., Fu, B., et al., 2019. Mediating roles of preterm birth and restricted fetal growth in the relationship between maternal education and infant mortality: A Danish population-based cohort study. PLoS Medicine 16:e1002831.
- Zhu, J.L., Hjollund, N.H., Olsen, J., National Birth Cohort in, D., 2004. Shift work, duration of pregnancy, and birth weight: the National Birth Cohort in Denmark. American Journal of Obstetrics & Gynecology 191:285-91.
- Zylbersztejn, A., Gilbert, R., Hjern, A., Wijlaars, L., Hardelid, P., 2018. Child mortality in England compared with Sweden: a birth cohort study. The Lancet 391:2008.

## No deprivation indicators included (n=233)

- Aasheim, V., Waldenström, U., Hjelmstedt, A., Rasmussen, S., Pettersson, H., Schytt, E., 2012. Associations between advanced maternal age and psychological distress in primiparous women, from early pregnancy to 18 months postpartum. BJOG: An International Journal of Obstetrics & Gynaecology 119:1108-16.
- Acosta, C.D., Harrison, D.A., Rowan, K., Lucas, D.N., Kurinczuk, J.J., Knight, M., 2016. Maternal morbidity and mortality from severe sepsis: a national cohort study. BMJ open 6:e012323.
- Adamek, R., Klejewski, A., Urbaniak, T., Jagielska, J., Kaczmarek, E., 2007. Socio-economic determinants of smoking during pregnancy and birth weight of newborns. [Polish]. Przeglad Lekarski 64:622-25.
- Agay-Shay, K., Peled, A., Crespo, A.V., Peretz, C., Amitai, Y., Linn, S., Friger, M., Nieuwenhuijsen, M.J., 2014. Green spaces and adverse pregnancy outcomes. Occupational and Environmental Medicine 71:562-69.
- Ahmed, S.F., Dobbie, R., Finlayson, A.R., Gilbert, J., Youngson, G., Chalmers, J., Stone, D., 2004. Prevalence of hypospadias and other genital anomalies among singleton births, 1988-1997, in Scotland. Archives of Disease in Childhood -- Fetal & Neonatal Edition 89:F149-51.
- Aite, L., Bevilacqua, F., Zaccara, A., Rava, L., Valfre, L., Conforti, A., Braguglia, A., Bagolan, P., 2014. Short-term neurodevelopmental outcome of babies operated on for low-risk esophageal atresia: A pilot study. Diseases of the Esophagus 27:330-34.
- Akman, I., Kuscu, M.K., Yurdakul, Z., Ozdemir, N., Solakoglu, M., Orhon, L., Karabekiroglu, A., Ozek, E., 2008. Breastfeeding duration and postpartum psychological adjustment: role of maternal attachment styles. Journal of Paediatrics & Child Health 44:369-73.
- Akseer, N., Kamali, M., Husain, S., Mirza, M., Bakhache, N., Bhutta, Z.A., 2015. Strategies to avert preventable mortality among mothers and children in the eastern mediterranean region: New initiatives, new hope. Eastern Mediterranean Health Journal 21:361-73.
- Alamo-Junquera, D., Sunyer, J., Iniguez, C., Ballester, F., Garcia-Esteban, R., Forns, J., Turner, M.C., Lertxundi, A., Lertxundi, N., et al., 2015. Prenatal head growth and child neuropsychological development at age 14 months. American Journal of Obstetrics and Gynecology 212:661.e1-61.e11.
- Aliaga, A., Cunillera, O., Amador, M.D.C., Aliaga, M., Arquerons, M., Almeda, J., 2018. Association between affective disorders presenting before and during pregnancy and pre-term birth, considering socio-demographic factors, obstetric factors, health conditions, and use of medication. Atencion Primaria.
- Alwan, N.A., Greenwood, D.C., Simpson, N.A.B., McArdle, H.J., Godfrey, K.M., Cade, J.E., 2011. Dietary iron intake during early pregnancy and birth outcomes in a cohort of British women. Human Reproduction 26:911-19.
- Andersen, J.T., Petersen, M., Jimenez-Solem, E., Broedbaek, K., Andersen, E.W., Andersen, N.L., Afzal, S., Torp-Pedersen, C., Keiding, N., et al., 2013. Trimethoprim use in early pregnancy and the risk of miscarriage: A register-based nationwide cohort study. Epidemiology and Infection 141:1749-55.
- Andersson, E., Hildingsson, I., 2016. Mother's postnatal stress: an investigation of links to various factors during pregnancy and post-partum. Scandinavian Journal of Caring Sciences 30:782-89.
- Anselmo, J., Cao, D., Karrison, T., Weiss, R.E., Refetoff, S., Anselmo, J., Cao, D., Karrison, T., Weiss, R.E., et al., 2004. Fetal loss associated with excess thyroid hormone exposure. JAMA: Journal of the American Medical Association 292:691-95.
- Armstrong, B.G., Dolk, H., Pattenden, S., Vrijheid, M., Loane, M., Rankin, J., Dunn, C.E., Grundy, C., Abramsky, L., et al., 2007. Geographic variation and localised clustering of congenital anomalies in Great Britain. Emerging Themes in Epidemiology 4 (no pagination).
- Arvizu, M., Afeiche, M.C., Hansen, S., Halldorsson, T.F., Olsen, S.F., Chavarro, J.E., 2019. Fat intake during pregnancy and risk of preeclampsia: a prospective cohort study in Denmark. European Journal of Clinical Nutrition 73:1040-48.
- Astolfi, P., Zonta, L.A., 1999. Risks of preterm delivery and association with maternal age, birth order, and fetal gender. Human Reproduction 14:2891-4.
- Aszkenasy, M., Hutchison, S., 2000. Births, gestation and birthweights in South Tees 1990-1996. Journal of Public Health Medicine 22:457-61.
- Aveyard, P., Cheng, K.K., Manaseki, S., Gardosi, J., 2002. The risk of preterm delivery in women from different ethnic groups BJOG: An International Journal of Obstetrics and Gynaecology 109:894-99.
- Aviezera, O., Sagi-Schwartz, A., Koren-Karie, N., 2003. Ecological constraints on the formation of infant-mother attachment relations: When maternal sensitivity becomes ineffective. Infant Behavior & Development 26:285-99.
- Aviles, A., Neri, N., Nambo, M.J., 2012. Hematological malignancies and pregnancy: Treat or no treat during first trimester. International Journal of Cancer 131:2678-83.
- Axmon, A., Rylander, L., 2009. Birth weight and fetal growth in infants born to female hairdressers and their sisters. Occupational & Environmental Medicine 66:198-204.
- Ayers, S., Jessop, D., Pike, A., Parfitt, Y., Ford, E., 2014. The role of adult attachment style, birth intervention and support in posttraumatic stress after childbirth. A prospective study. Journal of Affective Disorders 155:295-98.
- Bacci, S., Bartolucci, F., Chiavarini, M., Minelli, L., Pieroni, L., 2014. Differences in birthweight outcomes: A longitudinal study based on siblings. International Journal of Environmental Research and Public Health 11:6472-84.
- Bahadoer, S., Gaillard, R., Felix, J.F., Raat, H., Renders, C.M., Hofman, A., Steegers, E.A.P., Jaddoe, V.W.V., 2015. Ethnic disparities in maternal obesity and weight gain during pregnancy. The Generation R Study. European Journal of Obstetrics and Gynecology and Reproductive Biology 193:51-60.
- Baia, I., Amorim, M., Silva, S., Kelly-Irving, M., de Freitas, C., Alves, E., 2016. Parenting very preterm infants and stress in Neonatal Intensive Care Units. Early Human Development 101:03-Sep.
- Baines, T., Wittkowski, A., Wieck, A., 2013. Illness perceptions in mothers with postpartum depression. Midwifery 29:779-86. Bajos, N., Lamarche-Vadel, A., Gilbert, F., Ferrand, M., Moreau, C., Bouyer, J., Ducot, B., Hassoun, D., Goulard, H., et al., 2006. Contraception at the time of abortion: High-risk time or high-risk women? Human Reproduction 21:2862-67.
- Bakeo, A.C., 2004. Trends in live births by mother's country of birth and other factors affecting low birthweight in England and Wales, 1983-2001, in: Statistics, O.f.N. (Ed.), Health Statistics Quarterly, pp. 25-33.
- Baker, D., Garrow, A., Shiels, C., 2011. Inequalities in immunisation and breast feeding in an ethnically diverse urban area: cross-sectional study in Manchester, UK. Journal of Epidemiology & Community Health 65:346-52.
  Bakolis, I., Kelly, R., Fecht, D., Best, N., Millett, C., Garwood, K., Elliott, P., Hansell, A.L., Hodgson, S., 2016. Protective Effects
- Bakolis, I., Kelly, R., Fecht, D., Best, N., Millett, C., Garwood, K., Elliott, P., Hansell, A.L., Hodgson, S., 2016. Protective Effects of Smoke-free Legislation on Birth Outcomes in England: A Regression Discontinuity Design. Epidemiology 27:810-18.
- Balazs, P., Fogarasi-Grenczer, A., Rakoczi, I., Foley, K.L., 2014. [Birth weight of Roma neonates: effect of biomedical and socioeconomic factors in Hungary]. Orvosi Hetilap 155:954-62.

  Bambang, S., Spencer, N., Logan, S., Gill, L., 2000. Cause-specific perinatal death rates, birth weight and deprivation in the
- Bambang, S., Spencer, N., Logan, S., Gill, L., 2000. Cause-specific perinatal death rates, birth weight and deprivation in the West Midlands, 1991-1993. Child: Care, Health and Development 26:73-82.
- Ban, L., Gibson, J.E., West, J., Fiaschi, L., Oates, M.R., Tata, L.J., Ban, L., Gibson, J.E., West, J., et al., 2012. Impact of socioeconomic deprivation on maternal perinatal mental illnesses presenting to UK general practice. British Journal of General Practice 62:671-78.
- Banerjee, A., Begaj, I., Thorne, S., 2015. Aortic dissection in pregnancy in England: an incidence study using linked national databases. BMJ open 5:e008318.

- Barandon, S., Bales, M., Melchior, M., Glangeaud-Freudenthal, N., Pambrun, E., Bois, C., Verdoux, H., Sutter-Dallay, A.L., 2016. Early prenatal interview and antenatal education for childbirth and parenthood: Associated psychosocial and obstetric characteristics in women of the ELFE cohort. [French]. Journal de Gynecologie Obstetrique et Biologie de la Reproduction 45:599-607.
- Barasa, A., Rosengren, A., Sandstrom, T.Z., Ladfors, L., Schaufelberger, M., 2017. Heart Failure in Late Pregnancy and Postpartum: Incidence and Long-Term Mortality in Sweden From 1997 to 2010. Journal of Cardiac Failure 23:370-78. Barimani, M., Oxelmark, L., Johansson, S.E., Langius?Eklöf, A., Hylander, I., 2014. Professional support and emergency visits during the first 2&#xa0 //weeks postpartum. Scandinavian Journal of Caring Sciences 28:57-65.
- Barker, E.D., Kirkham, N., Ng, J., Jensen, S.K.G., 2013. Prenatal maternal depression symptoms and nutrition, and child cognitive function. British Journal of Psychiatry 203:417-21.
- Barker, M., Dombrowski, S.U., Colbourn, T., Fall, C.H., Kriznik, N.M., Lawrence, W.T., Norris, S.A., Ngaiza, G., Patel, D., et al., 2018. Intervention strategies to improve nutrition and health behaviours before conception. The Lancet 391:1853-64.
- Barone, L., Lionetti, F., Dellagiulia, A., 2014. Maternal-fetal attachment and its correlates in a sample of Italian women: a study using the Prenatal Attachment Inventory. Journal of Reproductive and Infant Psychology 32:230-39.
- Bartington, S., Griffiths, L.J., Tate, A.R., Dezateux, C., 2006. Are breastfeeding rates higher among mothers delivering in Baby Friendly accredited maternity units in the UK? International Journal of Epidemiology 35:1178-86.
- Bense, L., Eklund, G., 2003. Prenatal nicotine exposure and pulmonary barotrauma of newborns. Lung 181:137-48.

  Benyamini, Y., Molcho, M.L., Dan, U., Gozlan, M., Preis, H., 2017. Women's attitudes towards the medicalization of childbirth and their associations with planned and actual modes of birth. Women and Birth 30:424-30.
- Bernazzani, O., Marks, M.N., Bifulco, A., Siddle, K., Asten, P., Conroy, S., 2005. Assessing psychosocial risk in pregnant/postpartum women using the Contextual Assessment of Maternity Experience (CAME): Recent life adversity, social support and maternal feelings. Social Psychiatry and Psychiatric Epidemiology: The International Journal for Research in Social and Genetic Epidemiology and Mental Health Services 40:497-508.
- Bhopal, R.S., Tate, J.A., Foy, C., Moffatt, S., Phillimore, P.R., 1999. Residential proximity to industry and adverse birth outcomes. Lancet 354:920-21.
- Bidstrup, S.B., Kaerlev, L., Thulstrup, A.M., Ellekilde Bonde, J.P., 2015. Women referred for occupational risk assessment in pregnancy have no increased risk of adverse obstetric outcomes. Danish Medical Journal 62 (8) (no pagination).
- Bina, R., Harrington, D., 2017. Differential Predictors of Postpartum Depression and Anxiety: The Edinburgh Postnatal Depression Scale Hebrew Version Two Factor Structure Construct Validity. Maternal & Child Health Journal 21:2237-44.
- Blagoeva Atanasova, V., Arevalo-Serrano, J., Antolin Alvarado, E., Garcia-Tizon Larroca, S., 2018. Maternal mortality in Spain and its association with country of origin: cross-sectional study during the period 1999-2015. BMC Public Health 18:1171.
- Bolten, M.I., Wurmser, H., Buske-Kirschbaum, A., Papousek, M., Pirke, K.M., Hellhammer, D., 2011. Cortisol levels in pregnancy as a psychobiological predictor for birth weight. Archives of Women's Mental Health 14:33-41.
- Bonellie, S., 2001. Effect of maternal age, smoking and deprivation on birthweight. Paediatric and Perinatal Epidemiology 15:19-26.
- Bonellie, S.R., 2012. Use of multiple linear regression and logistic regression models to investigate changes in birthweight for term singleton infants in Scotland. Journal of Clinical Nursing 21:2780-88.
- Bonet, M., Smith, L.K., Pilkington, H., Draper, E.S., Zeitlin, J., 2013. Neighbourhood deprivation and very preterm birth in an English and French cohort. BMC Pregnancy and Childbirth 13:9.
- Botchway, S.K., Quigley, M.A., Gray, R., 2014. Pregnancy-associated outcomes in women who spent some of their childhood looked after by local authorities: Findings from the UK Millennium Cohort Study. BMJ Open 4 (12) (no pagination).
- Bouthoorn, S.H., Gaillard, R., Steegers, E.A., Hofman, A., Jaddoe, V.W., van Lenthe, F.J., Raat, H., Bouthoorn, S.H., Gaillard, R., et al., 2012. Ethnic differences in blood pressure and hypertensive complications during pregnancy: the Generation R study. Hypertension (0194911X) 60:198-205.
- Bowen, E., Heron, J., Waylen, A., Wolke, D., 2005. Domestic violence risk during and after pregnancy: findings from a British longitudinal study. BJOG 112:1083.
- Boyle, E.M., Johnson, S., Manktelow, B., Seaton, S.E., Draper, E.S., Smith, L.K., Dorling, J., Marlow, N., Petrou, S., et al., 2015. Neonatal outcomes and delivery of care for infants born late preterm or moderately preterm: a prospective population-based study. Archives of Disease in Childhood. Fetal and Neonatal Edition 100:F479.
- Brace, V., Penney, G., Hall, M., 2004. Quantifying severe maternal morbidity: a Scottish population study. BJOG: an International Journal of Obstetrics & Gynaecology 111:481-84.
- Brick, A., Layte, R., 2011. Exploring Trends in the Rate of Caesarean Section in Ireland 1999-2007. Economic & Social Review 42.
- Brick, A., Layte, R., McKeating, A., Sheehan, S.R., Turner, M.J., 2019. Does maternal obesity explain trends in caesarear section rates? Evidence from a large Irish maternity hospital. Irish Journal of Medical Science (1971-):1-9.

  Brisch, K.H., Munz, D., Bemmerer-Mayer, K., Kachele, H., al., e., 2002. Ultrasound scanning for diagnosis of foetal
- Brisch, K.H., Munz, D., Bemmerer-Mayer, K., Kachele, H., al., e., 2002. Ultrasound scanning for diagnosis of foetal abnormality and maternal anxieties in a longitudinal perspective. Journal of Reproductive and Infant Psychology 20:223-35.
- Bronshtein, M., Gover, A., Beloosesky, R., Dabaja, H., Ginsberg, Y., Weiner, Z., Khatib, N., 2018. Characteristics and outcomes of ptyalism gravidarum. Israel Medical Association Journal 20:573-75.
- Brough, L., Rees, G.A., Crawford, M.A., Morton, R.H., Dorman, E.K., 2010. Effect of multiple-micronutrient supplementation on maternal nutrient status, infant birth weight and gestational age at birth in a low-income, multi-ethnic population. British Journal of Nutrition 104:437-45.
- Brown, A.E., Raynor, P., Benton, D., Lee, M.D., 2010. Indices of Multiple Deprivation predict breastfeeding duration in England and Wales. European Journal of Public Health 20:231-35.
- Bruckner, T.A., Mortensen, L.H., Catalano, R.A., 2016. Spontaneous Pregnancy Loss in Denmark Following Economic Downturns. American Journal of Epidemiology 183:701-08.
- Brynhildsen, J., Sydsjo, A., Ekholm-Selling, K., Josefsson, A., 2009. The importance of maternal BMI on infant's birth weight in four BMI groups for the period 1978-2001. Acta Obstetricia et Gynecologica Scandinavica 88:391-6.

  Cantarutti, A., Franchi, M., Rea, F., Merlino, L., Corrao, G., 2018. Use of Nimesulide During Early Pregnancy and the Risk of
- Congenital Malformations: A Population-Based Study from Italy. Advances in Therapy 35:981-92.

  Castello, A., Rio, I., Garcia-Perez, J., Fernandez-Navarro, P., Waller, L.A., Clennon, J.A., Bolumar, F., Lopez-Abente, G., 2013.

  Adverse birth outcomes in the vicinity of industrial installations in Spain 2004-2008. Environmental Science and
- Pollution Research 20:4933-46.

  Castello, A., Rio, I., Sandin-Vazquez, M., Bolumar, F., 2011. Shortening of gestational length among native-born and immigrants in Spain (1997-2008). European Journal of Epidemiology 26:563-70.
- Catalano, P.M., McIntyre, H.D., Cruickshank, J.K., McCance, D.R., Dyer, A.R., Metzger, B.E., Lowe, L.P., Trimble, E.R., Coustan, D.R., et al., 2012. The hyperglycemia and adverse pregnancy outcome study: associations of GDM and obesity with pregnancy outcomes. Diabetes Care 35:780-86.

- Clark, J.D., Mossey, P.A., Sharp, L., Little, J., 2003. Socioeconomic status and orofacial clefts in Scotland, 1989 to 1998. Cleft Palate-Craniofacial Journal 40:481-85.
- Class, Q.A.P., Mortensen, P.B.P., Henriksen, T.B.P., Dalman, C.M.D., D'Onofrio, B.M.P., Khashan, A.S.P., 2015. Preconception Maternal Bereavement and Infant and Childhood Mortality: A Danish Population-Based Study. Psychosomatic Medicine 77:863.
- Coelho, H.F., Murray, L., Royal-Lawson, M., Cooper, P.J., 2011. Antenatal anxiety disorder as a predictor of postnatal depression: A longitudinal study. Journal of Affective Disorders 129:348-53.
- Collingwood Bakeo, A., 2006. Investigating variations in infant mortality in England and Wales by mother's country of birth, 1983-2001. Paediatric and Perinatal Epidemiology 20:127-39.
- Conde, A., Figueiredo, B., Tendais, I., Teixeira, C., Costa, R., Pacheco, A., Rodrigues, M.C., Nogueira, R., 2010. Mother's anxiety and depression and associated risk factors during early pregnancy: effects on fetal growth and activity at 20-22 weeks of gestation. Journal of Psychosomatic Obstetrics & Gynecology 31:70-82.
- Cooper, D.L., Petherick, E.S., Wright, J., 2013. Lifestyle related risk factors in a multi-ethnic cohort of pregnant women: Preliminary results from the Born in Bradford study. Public Health 127:1034-37.
- Cooper, J., Botting, B., 1992. Analysing fertility and infant mortality by mothers social class as defined by occupation, Population Trends, pp. 15-21.
- Corchia, C., Orzalesi, M., 2007. Geographic variations in outcome of very low birth weight infants in Italy. Acta Paediatrica, International Journal of Paediatrics 96:35-38.
- Cordier, S., Lehébel, A., Amar, E., Anzivino-Viricel, L., Hours, M., Monfort, C., Chevrier, C., Chiron, M., Robert-Gnansia, E., 2010. Maternal residence near municipal waste incinerators and the risk of urinary tract birth defects. Occupational & Environmental Medicine 67:493-99.
- Costa-Martins, J.M., Pereira, M., Martins, H., Moura-Ramos, M., Coelho, R., Tavares, J., 2014. The Role of Maternal Attachment in the Experience of Labor Pain: A Prospective Study. Psychosomatic Medicine 76:221-28.

  Crespo, E., España, M.C., Basteiro, E., Zegarra, M.M., Botet, F., Pérez, J.M., Arranz, Á., Palacio, M., 2015. Evaluación de los
- Crespo, E., España, M.C., Basteiro, E., Zegarra, M.M., Botet, F., Pérez, J.M., Arranz, Á., Palacio, M., 2015. Evaluación de los resultados del programa «Parto en el hospital, comadrona en casa». Matronas Profesion 16:20-27.
- Cresswell, P.A., Pattenden, S., Scott, J.E.S., Vrijheid, M., 2003. Risk of congenital anomalies near the Byker waste combustion plant. Journal of Public Health Medicine 25:237-42.
- Czeizel, A.E., Dudas, I., Puho, E., 2005. Short-term paracetamol therapy during pregnancy and a lower rate of preterm birth. Paediatric and Perinatal Epidemiology 19:106-11.
- Czeizel, A.E., Puho, E., 2004. Association between severe nausea and vomiting in pregnancy and lower rate of preterm births. Paediatric and Perinatal Epidemiology 18:253-9.
- Dadvand, P., Wright, J., Martinez, D., Basagana, X., McEachan, R.R.C., Cirach, M., Gidlow, C.J., de Hoogh, K., Grazuleviciene, R., et al., 2014. Inequality, green spaces, and pregnant women: Roles of ethnicity and individual and neighbourhood socioeconomic status. Environment International 71:101-08.
- Dahl, L.B., Berge, L.N., Dramsdahl, H., Vermeer, A., Huurnink, A., Kaaresen, P.I., Oian, P., 2000. Antenatal, neonatal and post neonatal deaths evaluated by medical audit: A population-based study in northern Norway - 1976 to 1997. Acta Obstetricia et Gynecologica Scandinavica 79:1075-82.
- Daly, B., Young, S., Marla, R., Riddell, L., Junkin, R., Weidenhammer, N., Dolan, J., Kinsella, J., Zhang, R., 2017. Persistent pain after caesarean section and its association with maternal anxiety and socioeconomic background. International Journal of Obstetric Anesthesia 29:57-63.
- Datta-Nemdharry, P., Dattani, N., Macfarlane, A.J., 2012. Birth outcomes for African and Caribbean babies in England and Wales: retrospective analysis of routinely collected data. BMJ open 2:e001088.
- Dattani, N., Cooper, N., Rodrigues, L., Campbell, O., Rooney, C., 2000. Analysis of risk factors for neonatal mortality in England and Wales, 1993-97: based on singleton babies weighing 2,500-5,499 grams, Health Statistics Quarterly. Office for National Statistics, pp. 29-35.
- Dattani, N., Rowan, S., 2002. Causes of neonatal deaths and stillbirths: a new hierarchical classification in ICD-10 Presents a hierarchical classification that will be used for deriving a single cause group for stillbirths and neonates in ICD-10 replacing the classifications used in ICD-9, Health Statistics Quarterly. Office for National Statistics, pp. 16-22.
- David, M., Borde, T., Brenne, S., Ramsauer, B., Hinkson, L., Henrich, W., Razum, O., Breckenkamp, J., 2018. Obstetric care quality indicators and outcomes based on the degree of acculturation of immigrants-results from a cross-sectional study in Berlin. Archives of Gynecology & Obstetrics 297:313-22.
- de Graaf, J.P., Schutte, J.M., Poeran, J.J., van Roosmalen, J., Bonsel, G.J., Steegers, E.A., 2012. Regional differences in Dutch maternal mortality. BJOG: An International Journal of Obstetrics & Gynaecology 119:582-88.

  Delbaere, J., Verstraelen, H., Goetgeluk, S., Martens, G., De Backer, G., Temmerman, M., 2007. Pregnancy outcome in
- primiparae of advanced maternal age. European Journal of Obstetrics and Gynecology and Reproductive Biology 135:41-46.
- Delpisheh, A., Brabin, L., Attia, E., Brabin, B.J., 2008. Pregnancy late in life: a hospital-based study of birth outcomes. Journal of Women's Health (15409996) 17:965-70.
- Di Napoli, A., Di Lallo, D., Franco, F., Scapillati, M.E., Zocchetti, C., Agostino, R., Orzalesi, M., 2009. Access to level III perinatal care for pregnancies of very short duration (<32 weeks). Journal of Perinatal Medicine 37:236-43.
- Di Napoli, A., Di Lallo, D., Pezzotti, P., Forastiere, F., Porta, D., 2006. Effects of parental smoking and level of education on initiation and duration of breastfeeding. Acta Paediatrica, International Journal of Paediatrics 95:678-85.
- Dibben, C., Clemens, T., 2015. Place of work and residential exposure to ambient air pollution and birth outcomes in Scotland, using geographically fine pollution climate mapping estimates. Environmental Research 140:535-41.
- Dolk, H., Pattenden, S., Vrijheid, M., Thakrar, B., Armstrong, B., 2000. Perinatal and infant mortality and low birth weight among residents near cokeworks in Great Britain. Archives of Environmental Health 55:26-30.
- Dorheim, S.K., Bjorvatn, B., Eberhard-Gran, M., 2014. Can insomnia in pregnancy predict postpartum depression? A longitudinal, population-based study. PLoS One 9 (4) (no pagination).
- Du Preez, A., Conroy, S., Pawlby, S., Moran, P., Pariante, C.M., 2016. Differential effects of ethnic density on the risk of postnatal depression and personality dysfunction. British Journal of Psychiatry 208:49-55.
- Eiriksdottir, V.H., Valdimarsdottir, U.A., Asgeirsdottir, T.L., Hauksdottir, A., Lund, S.H., Bjarnadottir, R.I., Cnattingius, S., Zoega, H., 2015. Pregnancy-Induced Hypertensive Disorders before and after a National Economic Collapse: A Population Based Cohort Study. PLoS One [Electronic Resource] 10:e0138534.
- Elliott, P., Briggs, D., Morris, S., de Hoogh, C., Hurt, C., Jensen, T.K., Maitland, I., Richardson, S., Wakefield, J., et al., 2001. Risk of adverse birth outcomes in populations living near landfill sites. BMJ 323:363-8.
- Englund-Ögge, L., Lise Brantsæter, A., Haugen, M., Sengpiel, V., Khatibi, A., Myhre, R., Myking, S., Margrete Meltzer, H., Kacerovsky, M., et al., 2012. Association between intake of artificially sweetened and sugar-sweetened beverages and preterm delivery: a large prospective cohort study. American Journal of Clinical Nutrition 96:552-59.
- Era, P., Heikkinen, E., Hietanen, A., Kubba, H., MacAndie, C., MacFarlane, M., Ritchie, K., Sorri, M., 2004. Es la sordera una enfermedad de la pobreza? La asociacion entre privacion socio-economica y la hipoacusia congenita. Is deafness a

- disease of poverty? The association between socio-economic deprivation and congenital hearing impairment. International Journal of Audiology 43:123-25.
- Euro-Peristat, 2008. European Perinatal Health Report by the EURO-PERISTAT project in collaboration with SCPE, EUROCAT & EURONEOSTAT. EURO-PERISTAT, SCPE, EUROCAT & EURONEOSTAT.
- Even-Zohar Gross, N., Geva-Eldar, T., Pollak, Y., Hirsch, H.J., Gross, I., Gross-Tsur, V., 2017. Attitudes toward prenatal genetic testing and therapeutic termination of pregnancy among parents of offspring with Prader-Willi syndrome. European Journal of Medical Genetics 60:205-11.
- Fantini, M.P., Stivanello, E., Dallolio, L., Loghi, M., Savoia, E., 2006. Persistent geographical disparities in infant mortality rates in Italy (1999–2001): comparison with France, England, Germany, and Portugal. The European Journal of Public Health 16:429-32
- Farbu, J., Haugen, M., Meltzer, H.M., Brantsaeter, A.L., 2014. Impact of singlehood during pregnancy on dietary intake and birth outcomes- A study in the Norwegian Mother and Child Cohort Study. BMC Pregnancy and Childbirth 14 (1) (no pagination).
- Fiaschi, L., Housley, G., Nelson-Piercy, C., Gibson, J., Raji, A., Deb, S., Tata, L.J., 2019. Assessment of discharge treatment prescribed to women admitted to hospital for hyperemesis gravidarum. International Journal of Clinical Practice 73 (1) (no pagination).
- Field, D., Draper, E.S., Fenton, A., Papiernik, E., Zeitlin, J., Blondel, B., Cuttini, M., Maier, R.F., Weber, T., et al., 2009. Rates of very preterm birth in Europe and neonatal mortality rates. Archives of Disease in Childhood-Fetal and Neonatal Edition 94:F253-F56.
- Fleming, T.P., Watkins, A.J., Velazquez, M.A., Mathers, J.C., Prentice, A.M., Stephenson, J., Barker, M., Saffery, R., Yajnik, C.S., et al., 2018. Origins of lifetime health around the time of conception: causes and consequences. The Lancet 391:1842-52
- Garay, S.M., Savory, K.A., Sumption, L., Penketh, R., Janssen, A.B., John, R.M., 2019. The grown in Wales study: Examining dietary patterns, custom birthweight centiles and the risk of delivering a small-for-gestational age (SGA) infant. PLoS One 14 (3) (no pagination).
- Garcia, R., Ali, N., Guppy, A., Griffiths, M., Randhawa, G., 2017. Differences in the pregnancy gestation period and mean birth weights in infants born to Indian, Pakistani, Bangladeshi and white British mothers in Luton, UK: a retrospective analysis of routinely collected data. BMJ open 7:e017139.
- Ghosh, R.E., Berild, J.D., Sterrantino, A.F., Toledano, M.B., Hansell, A.L., 2018. Birth weight trends in England and Wales (1986-2012): babies are getting heavier. Archives of Disease in Childhood Fetal & Neonatal Edition 103:F264-F70.
- Goedhart, G.M., Snijders, A.C.M., Hesselink, A.E.P., van Poppel, M.N.P., Bonsel, G.J.M.D.P., Vrijkotte, T.G.M.P., 2010.

  Maternal Depressive Symptoms in Relation to Perinatal Mortality and Morbidity: Results From a Large Multiethnic Cohort Study. Psychosomatic Medicine 72:769.
- Goossens, J., Van Den Branden, Y., Van der Sluys, L., Delbaere, I., Van Hecke, A., Verhaeghe, S., Beeckman, D., 2016. The prevalence of unplanned pregnancy ending in birth, associated factors, and health outcomes. Human Reproduction 31:2821-33.
- Gorman, D.R., Katikireddi, S.V., Morris, C., Chalmers, J.W., Sim, J., Szamotulska, K., Mierzejewska, E., Hughes, R.G., 2014. Ethnic variation in maternity care: a comparison of Polish and Scottish women delivering in Scotland 2004-2009. Public Health 128:262-67.
- Gray, R., Bonellie, S.R., Chalmers, J., Greer, I., Jarvis, S., Kurinczuk, J.J., Williams, C., 2009. Contribution of smoking during pregnancy to inequalities in stillbirth and infant death in Scotland 1994-2003: retrospective population based study using hospital maternity records. BMJ (British Medical Journal) 339:906-08.
- Gray, R., Quigley, M.A., Hockley, C., Kurinczuk, J.J., Goldacre, M., Brocklehurst, P., 2007. Caesarean delivery and risk of stillbirth in subsequent pregnancy: a retrospective cohort study in an English population. BJOG 114:264.
- Grazuleviciene, R., Nieuwenhuijsen, M.J., Vencloviene, J., Kostopoulou-Karadanelli, M., Krasner, S.W., Danileviciute, A., Balcius, G., Kapustinskiene, V., 2011. Individual exposures to drinking water trihalomethanes, low birth weight and small for gestational age risk: a prospective Kaunas cohort study. Environmental Health: a global access science source 10:32
- Grytten, J., Skau, I., SÃ, rensen, R.J., 2014. Educated mothers, healthy infants. The impact of a school reform on the birth weight of Norwegian infants 1967–2005. Social Science & Medicine 105:84-92.
- Gynaecologists, R.C.o.O.a., 2018. RCOG statement in response to Lancet series on pre-conception health, London. Gynaecologists, R.C.o.O.a., 2020. BJOG release: A greater focus on socially disadvantaged women is needed to improve maternity care in England, suggest researchers.
- Hahn, K.A., Hatch, E.E., Rothman, K.J., Mikkelsen, E.M., Brogly, S.B., Sørensen, H.T., Riis, A.H., Wise, L.A., 2015. History of oral contraceptive use and risk of spontaneous abortion. Annals of Epidemiology 25:936-41.e1.
- Haldre, K., Rahu, K., Karro, H., Rahu, M., 2007. Is a poor pregnancy outcome related to young maternal age? A study of teenagers in Estonia during the period of major socio-economic changes (from 1992 to 2002). European Journal of Obstetrics and Gynecology and Reproductive Biology 131:45-51.
- Hammer, P., Flachs, E., Specht, I., Pinborg, A., Petersen, S., Larsen, A., Hougaard, K., Hansen, J., Hansen, A., et al., 2018. Night work and hypertensive disorders of pregnancy: A national register-based cohort study. Scandinavian Journal of Work, Environment & Health 44:403-13.
- Hamulka, J., Zielinska, M.A., Chadzynska, K., 2018. The combined effects of alcohol and tobacco use during pregnancy on birth outcomes. Roczniki Panstwowego Zakladu Higieny 69:45-54.
- Hayes, C., Kearney, M., O'Carroll, H., Zgaga, L., Geary, M., Kelleher, C., 2016. Patterns of smoking behaviour in low-income pregnant women: A cohort study of differential effects on infant birth weight. International Journal of Environmental Research and Public Health 13 (11) (no pagination).
- Health, R.C.o.P.a.C., 2017a. State of Child Health, in: Viner, R. (Ed.). Royal College of Paediatrics and Child Health, London. Health, R.C.o.P.a.C., 2017b. State of Child Health Report 2017 Royal College of Paediatrics and Child Health.
- Hegaard, H.K., Kjaergaard, H., Moller, L.F., Wachmann, H., Ottesen, B., 2006. The effect of environmental tobacco smoke during pregnancy on birth weight. Acta Obstetricia et Gynecologica Scandinavica 85:675-81.
- Heimonen, A., Janket, S.J., Meurman, J.H., Furuholm, J., Ackerson, L.K., Kaaja, R., 2008. Oral health care patterns and the history of miscarriage. Oral Diseases 14:734-40.
- Hellström-Westas, L., Ericson, J., Flacking, R., Eriksson, M., Hoddinott, P., 2018. Breastfeeding and risk for ceasing in mothers of preterm infants—Long-term follow-up. Maternal & Child Nutrition 14:01-Jan.
- Heppe, D.H., Steegers, E.A., Timmermans, S., Breeijen, H., Tiemeier, H., Hofman, A., Jaddoe, V.W., 2011. Maternal fish consumption, fetal growth and the risks of neonatal complications: the Generation R Study. British Journal of Nutrition 105:938-49.
- Heslehurst, N., Rankin, J., Wilkinson, J.R., Summerbell, C.D., 2010. A nationally representative study of maternal obesity in England, UK: trends in incidence and demographic inequalities in 619 323 births, 1989-2007. International Journal of Obesity 34:420-28.

BMJ Open

- Hildingsson, I., Thomas, J., 2012. Perinatal Outcomes and Satisfaction with Care in Women with High Body Mass Index. Journal of Midwifery & Women's Health 57:336-44.
- Homer, C.S.E., Kurinczuk, J.J., Spark, P., Comp, D., Brocklehurst, P., Knight, M., 2010. A Novel Use of a Classification System to Audit Severe Maternal Morbidity. Midwifery 26:532-36.
- Hospital, C.W.I.U., 2017. Annual Clinical Report 2017. Coombe Women & Infants University Hospital.
- Huidobro, A., Prentice, A., Fulford, T., Parodi, C., Rozowski, J., 2010. Gestational diabetes, comparison of women diagnosed in second and third trimester of pregnancy with non GDM women: Analysis of a cohort study. [Spanish]. Revista Medica de Chile 138:316-21.
- Information & Statistics Division, 2003. Operative vaginal delivery in Scotland. A 20 year overview: births in Scotland publication series. Edinburgh.
- Ingram, J.C., Greenwood, R.J., Woolridge, M.W., 2003. Hormonal predictors of postnatal depression at 6 months in breastfeeding women. Journal of Reproductive and Infant Psychology 21:61-68.
- Ion, R.C., Wills, A.K., Bernal, A.L., 2015. Environmental Tobacco Smoke Exposure in Pregnancy is Associated with Earlier Delivery and Reduced Birth Weight. Reproductive Sciences 22:1603-11.
- Jacobsson, B., Ladfors, L., Milsom, I., 2004. Advanced maternal age and adverse perinatal outcome. Obstetrics & Gynecology 104:727-33.
- Jairaj, C., Fitzsimons, C.M., McAuliffe, F.M., O'Leary, N., Joyce, N., McCarthy, A., Cassidy, E., Donnelly, J., Tully, E., et al., 2018. A population survey of prevalence rates of antenatal depression in the irish obstetric services using the edinburgh postnatal depression scale (epds). Archives of Women's Mental Health:No Pagination Specified.
- Juarez, S.P., Revuelta-Eugercios, B.A., 2014. Too heavy, too late: investigating perinatal health outcomes in immigrants residing in Spain. A cross-sectional study (2009-2011). Journal of Epidemiology and Community Health 68:863-68.
- Kabir, Z., Clarke, V., Conroy, R., McNamee, E., Daly, S., Clancy, L., 2009. Low birthweight and preterm birth rates 1 year before and after the Irish workplace smoking ban. BJOG: An International Journal of Obstetrics & Gynaecology 116:1782-7.
- Kayem, G., Kurinczuk, J., Lewis, G., Golightly, S., Brocklehurst, P., Knight, M., 2011. Risk factors for progression from severe maternal morbidity to death: A national cohort study. PLoS One 6 (12) (no pagination).
- Kenny, L.C., Lavender, T., McNamee, R., O'Neill, S.M., Mills, T., Khashan, A.S., 2013. Advanced Maternal Age and Adverse Pregnancy Outcome: Evidence from a Large Contemporary Cohort. PLoS One 8 (2) (no pagination).
- Kerrigan, A.M., Kingdon, C., 2010. Maternal obesity and pregnancy: a retrospective study. Midwifery 26:138-46.
  Kesmodel, U., Olsen, S.F., Secher, N.J., 2001. Does alcohol increase the risk of preterm delivery?. [Danish]. Ugeskrift for Laeger 163:4578-82.
- Kilic, D., Pedersen, H., Kjaersgaard, M.I.S., Parner, E.T., Vestergaard, M., Sorensen, M.J., Olsen, J., Bech, B.H., Christensen, J., et al., 2014. Birth outcomes after prenatal exposure to antiepileptic drugs A population-based study. Epilepsia 55:1714-21.
- Knight, H.E., Gurol-Urganci, I., Meulen, J.H., Mahmood, T.A., Richmond, D.H., Dougall, A., Cromwell, D.A., 2014. Vaginal birth after caesarean section: a cohort study investigating factors associated with its uptake and success. BJOG 121:183.
- Knight, M., 2007. Eclampsia in the united kingdom 2005. BJOG: An International Journal of Obstetrics & Gynaecology 114:1072-78.
- Knight, M., Kurinczuk, J.J., Spark, P., Brocklehurst, P., 2010. Extreme obesity in pregnancy in the United Kingdom. Obstetrics & Gynecology 115:989-97.
- Krabbendam, L., Smits, L., de Bie, R., Bastiaanssen, J., Stelma, F., van Os, J., 2005. The impact of maternal stress on pregnancy outcome in a well-educated Caucasian population. Paediatric and Perinatal Epidemiology 19:421-5.
- Kritsotakis, G., Vassilaki, M., Chatzi, L., Georgiou, V., Philalithis, A.E., Kogevinas, M., Koutis, A., 2011. Maternal social capital and birth outcomes in the mother—child cohort in Crete, Greece (Rhea study). Social Science & Medicine 73:1653-60.
- Kukla, L., Bouchalova, M., Coupek, P., 2001. [Birth weight and gestational age in relation to the course of pregnancy]. Casopis Lekaru Ceskych 140:662-7.
- Kumarathasan, P., Williams, G., Bielecki, A., Blais, E., Hemmings, D.G., Smith, G., Von Dadelszen, P., Fisher, M., Arbuckle, T.E., et al., 2018. Characterization of maternal plasma biomarkers associated with delivery of small and large for gestational age infants in the MIREC study cohort. PLoS One 13 (11) (no pagination).
- Kunzel, W., Misselwitz, B., 2003. Unexpected fetal death during pregnancy--a problem of unrecognized fetal disorders during antenatal care? European Journal of Obstetrics, Gynecology, & Reproductive Biology 110 Suppl 1:S86-92.
- Laine, M.K., Masalin, S., Rono, K., Kautiainen, H., Gissler, M., Pennanen, P., Eriksson, J.G., 2019. Risk of preterm birth in primiparous women with exposure to antidepressant medication before pregnancy and/or during pregnancy-impact o body mass index. Annals of Medicine 51:51-57.
- Li, D., Liu, L., Odouli, R., 2009. Presence of depressive symptoms during early pregnancy and the risk of preterm delivery: A prospective cohort study. Human Reproduction 24:146-53.
- Li, Y., Townend, J., Rowe, R., Knight, M., Brocklehurst, P., Hollowell, J., 2014. The effect of maternal age and planned place of birth on intrapartum outcomes in healthy women with straightforward pregnancies: secondary analysis of the Birthplace national prospective cohort study. BMJ open 4:e004026.
- Lipkind, H.S., Zuckerwise, L.C., Turner, E.B., Collins, J.J., Campbell, K.H., Reddy, U.M., Illuzi, J.L., Merriam, A.A., 2019. Severe maternal morbidity during delivery hospitalisation in a large international administrative database, 2008–2013: a retrospective cohort. BJOG 126:1223.
- Liu, C., Cnattingius, S., Bergstrom, M., Ostberg, V., Hjern, A., 2016. Prenatal parental depression and preterm birth: a national cohort study. BJOG 123:1973.
- Lorén-Guerrero, L., Gascón-Catalán, A., Pasierb, D., Romero-Cardiel, M.A., 2018. Assessment of significant psychological distress at the end of pregnancy and associated factors. Archives of Women's Mental Health 21:313.
- Lovlie, A.L., Madar, A.A., 2017. Postpartum Depression Among Somali Women in Norway. Journal of Immigrant and Minority Health 19:638-44.
- Lutomski, J.E., Greene, R.A., Byrne, B.M., 2012. Severe maternal morbidity during childbirth hospitalisation: a comparative analysis between the Republic of Ireland and Australia. European Journal of Obstetrics & Gynecology and Reproductive Biology 163:148-53.
- Lutomski, J.E., Morrison, J.J., Greene, R.A., Lydon-Rochelle, M.T., 2011. Maternal morbidity during hospitalization for delivery. Obstetrics & Gynecology 117:596-602.
- Maccabe, J.H., Martinsson, L., Lichtenstein, P., Nilsson, E., Cnattingius, S., Murray, R.M., Hultman, C.M., 2007. Adverse pregnancy outcomes in mothers with affective psychosis. Bipolar Disorders 9:305-09.
- Macfarlane, A., Grant, J., Hancock, J., Hilder, L., Lyne, M., Costeloe, C., Hird, M., 2005. Early life mortality in East London: a feasibility study. Summary Report. Fetal and Infant Death in East London. London: City University.
- Madureira Lima, J., Reeves, A., Billari, F.C., McKee, M., Stuckler, D., 2016. Austerity and Abortion in the European Union. European Journal of Public Health 26:518-19.

- Maher, J., Macfarlane, A., 2004. Inequalities in infant mortality: trends by social class, registration status, mother's age and birthweight, England and Wales, 1976-2000, Health Statistics Quarterly. Office of National Statistics, London, pp. 14-22.
- Maliszewska, K., Swiatkowska-Freund, M., Bidzan, M., Preis, K., 2017. Screening for maternal postpartum depression and associations with personality traits and social support. A Polish follow-up study 4 weeks and 3 months after delivery. Psychiatria Polska 51:889-98.
- Manktelow BN, S.L., Prunet C, Smith PW, Boby T, Hyman-Taylor P, Kurinczuk JJ, Field DJ, Draper ES, on behalf of the MBRRACE-UK Collaboration,, 2017. MBRRACE-UK Perinatal Mortality Surveillance Report, UK Perinatal Deaths for Births from January to December 2015. University of Leicester, Leicester.
- Marr, L., Lennox, C., McFadyen, A.K., 2014. Quantifying severe maternal morbidity in Scotland: a continuous audit since 2003. Current Opinion in Anesthesiology 27:275-81.
- McCarthy, F.P., O'Keeffe, L.M., Khashan, A.S., North, R.A., Poston, L., McCowan, L.M., Baker, P.N., Dekker, G.A., Roberts, C.T., et al., 2013. Association between maternal alcohol consumption in early pregnancy and pregnancy outcomes. Obstetrics & Gynecology 122:830-37.
- Mecacci, F., Serena, C., Avagliano, L., Cozzolino, M., Baroni, E., Rambaldi, M.P., Simeone, S., Castiglione, F., Taddei, G.L., et al., 2016. Stillbirths at term: case control study of risk factors, growth status and placental histology. PloS one 11:e0166514.
- Messer, J., 2011. An analysis of the socio-demographic characteristics of sole registered births and infant deaths, Health statistics quarterly Office for National Statistics, pp. 79-107.

  Meyer, S., Raisig, A., Gortner, L., Ong, M.F., Bucheler, M., Tutdibi, E., 2009. In utero tobacco exposure: The effects of heavy
- Meyer, S., Raisig, A., Gortner, L., Ong, M.F., Bucheler, M., Tutdibi, E., 2009. In utero tobacco exposure: The effects of heavy and very heavy smoking on the rate of SGA infants in the Federal State of Saarland, Germany. European Journal of Obstetrics and Gynecology and Reproductive Biology 146:37-40.
- Migault, L., Piel, C., Carles, C., Delva, F., Lacourt, A., Cardis, E., Zaros, C., de Seze, R., Baldi, I., et al., 2018. Maternal cumulative exposure to extremely low frequency electromagnetic fields and pregnancy outcomes in the Elfe cohort. Environment International 112:165-73.
- Mohamed-Ahmed, O., Nair, M., Acosta, C., Kurinczuk, J.J., Knight, M., 2015. Progression from severe sepsis in pregnancy to death: a UK population-based case-control analysis. BJOG 122:1506.
- Molgaard-Nielsen, D., Hviid, A., 2012. Maternal use of antibiotics and the risk of orofacial clefts: A nationwide cohort study. Pharmacoepidemiology and Drug Safety 21:246-53.
- Morales-Suárez-Varela, M.M., Bille, C., Christensen, K., Olsen, J., 2006. Smoking habits, nicotine use, and congenital malformations. Obstetrics & Gynecology 107:51-57.
- Morgan, O.W., Vrijheid, M., Dolk, H., 2004. Risk of low birth weight near EUROHAZCON hazardous waste landfill sites in England. Archives of Environmental Health 59:149-51.
- Moser, K., Macfarlane, A., Chow, Y.H., Hilder, L., Dattani, N., 2007. Introducing new data on gestation-specific infant mortality among babies born in 2005 in England and Wales, Health Statistics Quarterly. Office of National Statistics, p. 13.
- Mullally, A., Cleary, B.J., Barry, J., Fahey, T.P., Murphy, D.J., 2011. Prevalence, predictors and perinatal outcomes of periconceptional alcohol exposure retrospective cohort study in an urban obstetric population in Ireland. BMC Pregnancy and Childbirth 11 (no pagination).
- Murray, L., Woolgar, M., Murray, J., Cooper, P., 2003. Self-exclusion from health care in women at high risk for postpartum depression. Journal of Public Health Medicine 25:131-37.
- Nair, M., Kurinczuk, J., Brocklehurst, P., Sellers, S., Lewis, G., Knight, M., 2015. Factors associated with maternal death from direct pregnancy complications: a UK national case–control study. BJOG: An International Journal of Obstetrics & Gynaecology 122:653-62.
- Nilsson, P.M., Li, X., Sundquist, J., Sundquist, K., 2009. Maternal cardiovascular disease risk in relation to the number of offspring born small for gestational age: national, multi-generational study of 2.7 million births. Acta Paediatrica 98:985-89.
- NMPA Project Team, 2019. National Maternity and Perinatal Audit: Clinical Report 2019. RCOG, London
- North, R.A., McCowan, L.M.E., Dekker, G.A., Poston, L., Chan, E.H.Y., Stewart, A.W., Black, M.A., Taylor, R.S., Walker, J.J., et al., 2011. Clinical risk prediction for pre-eclampsia in nulliparous women: development of model in international prospective cohort. BMJ: British Medical Journal (Online) 342:n.
- Northern Ireland Statistics and Research Agency, 2011. Registrar General Northern Ireland Annual Report 2010. Office for National Statistics, Belfast.
- Nyari, T.A., 2014. Risk factors and trends in the rate of stillbirth in Hungary between 1971 and 2010. Journal of Maternal-Fetal and Neonatal Medicine 27:1195-98.
- Office for National Statistics, 2006. Social Trends No36 2006 edition in: Babb, P., Butcher, H., Church, J., and Zealey, L. (Ed.).
  Office of National Statistics, UK.
  Office for National Statistics, 2007. Bitth Statistics: Poview of the Registron General on higher and national of family building.
- Office for National Statistics, 2007. Birth Statistics: Review of the Registrar General on births and patterns of family building in England and Wales. Office for National Statistics, Wales.
- Oliva, G., Leggieri, C., D'Oria, L., Casarella, L., De Waure, C., Di Nardo, F., Masini, L., 2012. Epidemiological study on intrauterine fetal death: Analysis of 113 cases. Italian Journal of Gynaecology and Obstetrics 24:75-84.
- Paul, D.A., Locke, R., Zook, K., Leef, K.H., Stefano, J.L., Colmorgen, G., 2006. Racial differences in prenatal care of mothers delivering very low birth weight infants. Journal of Perinatology 26:74-78.
- Peristat, E., 2013. European perinatal health report. The health and care of pregnant women and babies in Europe in 2010. May 2013. EURO-PERISTAT Project with SCPE and EUROCAT.
- Pfinder, M., Kunst, A.E., Feldmann, R., van Eijsden, M., Vrijkotte, T.G.M., 2013. Preterm birth and small for gestational age in relation to alcohol consumption during pregnancy: stronger associations among vulnerable women? Results from two large Western-European studies. BMC Pregnancy & Childbirth 13:49-49.
- Pichini, S., Puig, C., Garcia-Algar, O., Pacifici, R., Figueroa, C., Vall, O., Munoz, L., Sunyer, J., 2002. Neonatal effects of smoking habit during pregnancy and sociodemographic determinants in Barcelona, Spain. Medicina Clinica 118:53-56.
- Plancoulaine, S., Flori, S., Bat-Pitault, F., Patural, H., Lin, J.-S., Franco, P., 2017. Sleep Trajectories Among Pregnant Women and the Impact on Outcomes: A Population-Based Cohort Study. Maternal & Child Health Journal 21:11139-46.
- Puthussery, S., Li, L., Tseng, P.C., Kilby, L., Kapadia, J., Puthusserry, T., Thind, A., 2019. Ethnic variations in risk of preterm birth in an ethnically dense socially disadvantaged area in the UK: A retrospective cross-sectional study. BMJ Open 9 (3) (no pagination).
- Raatikainen, K., Heiskanen, N., Heinonen, S., 2005. Marriage still protects pregnancy. BJOG 112:1411.
- Raatikainen, K., Heiskanen, N., Heinonen, S., 2006. Induced Abortion: Not an Independent Risk Factor for Pregnancy Outcome, But a Challenge for Health Counseling. Annals of Epidemiology 16:587-92.
- Raatikainen, K., Heiskanen, N., Heinonen, S., 2007. Under-attending free antenatal care is associated with adverse pregnancy outcomes. BMC Public Health 7:268.

- Rakoczi, I., Fogarasi-Grenczer, A., Takacs, P., Balazs, P., 2016. The impact of secondhand smoke on neonatal biometric outcomes and gestational age in Hungary. New Medicine 20:37-41.
- Ralph, S., Morris, M., Fallows, S., Abayomi, J., 2011. Does maternal early pregnancy underweight influence neonatal birth outcome? A retrospective study in Liverpool. Proceedings of the Nutrition Society 70.
- Rapisardi, G., Caini, S., Barchielli, A., Bondi, C., 2007. Breastfeeding in a paediatric Health Department in Florence, Italy: Prevalence and associated factors. [Italian]. Quaderni ACP 14:06-Oct.
- Rauchfuss, M., Fischer, T., Bogner, G., Maier, B., 2012. Influence of so far neglected psychosomatic factors, BMI and smoking on pregnancy-induced hypertension (PIH). Pregnancy Hypertension 2:93-100.
- Rayfield, S., Oakley, L., Quigley, M.A., 2015. Association between breastfeeding support and breastfeeding rates in the UK: a comparison of late preterm and term infants. BMJ open 5:e009144.
- Razum, O., Jahn, A., Snow, R., 1999. Maternal mortality in the former East Germany before and after reunification: changes in risk by marital status. British Medical Journal 319:1104-05.
- RCM, 2013. Taking time out, Midwives. The Royal College of Midwives, London, pp. 3-58.
- Restall, A., Taylor, R.S., Thompson, J., Flower, D., Dekker, G.A., Kenny, L.C., Poston, L., McCowan, L.M., 2014. Risk factors for excessive gestational weight gain in a healthy, nulliparous cohort. Journal of Obesity 2014.
- Restrepo-Méndez, M.C., Lawlor, D.A., Horta, B.L., Matijasevich, A., Santos, I.S., Menezes, A.M.B., Barros, F.C., Victora, C.G., 2015. The association of maternal age with birthweight and gestational age: a cross-cohort comparison. Paediatric & Perinatal Epidemiology 29:31-40.
- Reynolds, C.M.E., Egan, B., O'Malley, E.G., McMahon, L., Sheehan, S.R., Turner, M.J., 2019. Fetal growth and maternal alcohol consumption during early pregnancy. European Journal of Obstetrics and Gynecology and Reproductive Biology 236:148-53.
- Rigas, A.S., Pedersen, O.B., Sorensen, E., Thorner, L.W., Larsen, M.H., Katz, L.M., Nielsen, K., Titlestad, K., Edgren, G., et al., 2019. Frequent blood donation and offspring birth weight-a next-generation association? Transfusion 59:995-1001.
- Rode, L., Kjaergaard, H., Damm, P., Ottesen, B., Hegaard, H., 2013. Effect of smoking cessation on gestational and postpartum weight gain and neonatal birth weight. Obstetrics and Gynecology 122:618-25.
- Rodrigues, T., Rocha, L., Barros, H., 2008. Physical abuse during pregnancy and preterm delivery. American Journal of Obstetrics & Gynecology 198:171.e1-6.
- Román Almendros, M.d.R., García-Campaña, A., Hidalgo-Lacalle, M., López-León, M.d.C., 2018. Perfil de las gestantes y grado de exposición al humo del tabaco. Matronas Profesion 19:135-41.
- Rotunda Hospital, 2018. The Rotunda Hospital Dublin Annual Report 2018. Rotunda Hospital.
- Rours, G.I.J.G., Duijts, L., Moll, H.A., Arends, L.R., De Groot, R., Jaddoe, V.W., Hofman, A., Steegers, E.A.P., Mackenbach, J.P., et al., 2011. Chlamydia trachomatis infection during pregnancy associated with preterm delivery: A population-based prospective cohort study. European Journal of Epidemiology 26:493-502.
- Rowe, R., Li, Y., Knight, M., Brocklehurst, P., Hollowell, J., 2016. Maternal and perinatal outcomes in women planning vaginal birth after caesarean (VBAC) at home in England: secondary analysis of the Birthplace national prospective cohort study. BJOG: An International Journal of Obstetrics & Gynaecology 123:1123-32.
- Salihu, H.M., August, E.M., de la Cruz, C., Mogos, M.F., Weldeselasse, H., Alio, A.P., 2013. Infant mortality and the risk of small size for gestational age in the subsequent pregnancy: a retrospective cohort study. Maternal and Child Health Journal 17:1044-51.
- Salim, R., Mfra, A., Garmi, G., Shalev, E., 2012. Comparison of intrapartum outcome among immigrant women from Ethiopia and the general obstetric population in Israel. International Journal of Gynecology & Obstetrics 118:161-65.
- Sandes, A.R., Nascimento, C., Figueira, J., Gouveia, R., Valente, S., Martins, S., Correia, S., Rocha, E., Da Silva, L.J., 2007.

  Breastfeeding: Prevalence and determinant factors. [Portuguese]. Acta Medica Portuguesa 20:193-200.

  Sarrato, S.Z., Castro, S.V., Navarro, C.R., Sarrato, G.Z., Luna, M.S., 2017. Risks factors associated with intra-partum foetal
- Safrato, S.Z., Castro, S.V., Navarro, C.K., Safrato, S.Z., Luna, M.S., 2017. Risks factors associated with intra-partum foetal mortality in pre-term infants. Anales de Pediatría (English Edition) 86:127-34.

  Sayers, G., Donohue, F., McKeown, D., Mc Dermott, R., Cianci, F., Darker, C.D., Haase, T., Johnson, H., 2019. Analysis of low
- birth weight first-born babies by geography and deprivation as an aid to policy and service targeting. Journal of Public Health 25.

  Schiller-Fruhwirth, I., Mittermayr, T., Wild, C., 2010. [Neural tube defects in Austria: Assumption and calculations on the
- prevention potential through folic acid enrichment and supplementation]. [German]. Gesundheitswesen

  (Bundesverband der Arzte des Offentlichen Gesundheitsdienstes (Germany)) 72:880-85.
- Schneider, S., Freerksen, N., Maul, H., Roehrig, S., Fischer, B., Hoeft, B., 2011. Risk groups and maternal-neonatal complications of preeclampsia - Current results from the national German Perinatal Quality Registry. Journal of Perinatal Medicine 39:257-65.
- Scotland, H.I., 2014. Scottish Perinatal and infant mortality and morbidity report 2012. Edinburgh: Healthcare Improvemenet Scotland.
- Scotland, I., 2015. Births in Scotlish hospitals year ending 31 march 2015. Edited by Scotland ANSPF.
- Scotland, I., 2018. Births in Scottish hospitals year ending 31 march 2018, Edited by Scotland ANSPf. Office of National Statistics.
- Scotland, I., 2019a. Congenital anomalies in Scotland 2012 to 2017 National Services Scotland.
- Scotland, I., 2019b. Termination of pregnancy Office of National Statistics, pp. 1-37.
- Selling, K.E., Carstensen, J., Finnstrom, O., Sydsjo, G., 2006. Intergenerational effects of preterm birth and reduced intrauterine growth: a population-based study of Swedish mother-offspring pairs. BJOG: An International Journal of Obstetrics & Gynaecology 113:430-40.
- Sengpiel, V., Bacelis, J., Myhre, R., Myking, S., Pay, A.D., Haugen, M., Brantsæter, A.-L., Meltzer, H.M., Nilsen, R.M., et al., 2013. Folic acid supplementation, dietary folate intake during pregnancy and risk for spontaneous preterm delivery: a prospective observational cohort study. BMC Pregnancy and Childbirth 13:13.
- Sengpiel, V., Bacelis, J., Myhre, R., Myking, S., Pay, A.S.D., Haugen, M., Brantsæter, A.-L., Meltzer, H.M., Nilsen, R.M., et al., 2014. Folic acid supplementation, dietary folate intake during pregnancy and risk for spontaneous preterm delivery: a prospective observational cohort study. BMC Pregnancy and Childbirth 14:12.
- Shaw, R.J., Bernard, R.S., Storfer-Isser, A., Rhine, W., Horwitz, S.M., 2013. Parental coping in the neonatal intensive care unit. Journal of Clinical Psychology in Medical Settings 20:135-42.
- Shrivastava, A., Murrin, C., O'Brien, J., Viljoen, K., Heavey, P., Grant, T., Kelleher, C., 2012. Grandparental morbidity and mortality patterns are associated with infant birth weight in the Lifeways cross-generation cohort study 2001–2010. Journal of Developmental Origins of Health and Disease 3:458-68.
- Simranpal, K., Ramandeep, K., Sonia, S., 2015. Assessment of the Pregnancy Outcome among Non Anemic and Anemic Mothers: a Comparative Study. International Journal of Nursing Education 7:236-41.
- Smeeton, N.C., Rona, R.J., Dobson, P., Cochrane, R., Wolfe, C., 2004. Assessing the determinants of stillbirths and early neonatal deaths using routinely collected data in an inner city area. BMC Medicine 2:27.
- Smith, G.C., Pell, J.P., Bobbie, R., 2003. Caesarean section and risk of unexplained stillbirth in subsequent pregnancy. The Lancet 362:1779-84.

- Smith, G.C.S., Pell, J.P., Dobbie, R., 2003. Interpregnancy interval and risk of preterm birth and neonatal death: Retrospective cohort study: BMJ BMJ. British Medical Journal 327:313.
- Smith, G.C.S., Shah, I., White, I.R., Pell, J.P., Crossley, J.A., Dobbie, R., 2006. Maternal and biochemical predictors of spontaneous preterm birth among nulliparous women: A systematic analysis in relation to the degree of prematurity. International Journal of Epidemiology 35:1169-77.
- Sonneborn, D., Park, H.Y., Petrik, J., Kocan, A., Palkovicova, L., Trnovec, T., Nguyen, D., Hertz-Picciotto, I., 2008. Prenatal polychlorinated biphenyl exposures in eastern Slovakia modify effects of social factors on birthweight. Paediatric and Perinatal Epidemiology 22:202-13.
- Spallek, J., Lehnhardt, J., Reeske, A., Razum, O., David, M., 2014. Perinatal outcomes of immigrant women of Turkish, Middle Eastern and North African origin in Berlin, Germany: a comparison of two time periods. Archives of Gynecology & Obstetrics 289:505-12.
- Spangler, G., Grossmann, K., Grossmann, K.E., Fremmer-Bombik, E., 2000. Individual and social determinants of attachment security and disorganization. Psychologie in Erziehung und Unterricht 47:203-20.
- Spencer, N., Wallace, A., Sundrum, R., Bacchus, C., Logan, S., 2006. Child abuse registration, fetal growth, and preterm birth: a population based study. Journal of Epidemiology & Community Health 60:337-40.
- a population based study. Journal of Epidemiology & Community Health 60:337-40. Statistics, O.f.N., 2011. Birth summary tables, England and Wales 2010. Office for National Statistics.
- Stembera, Z., Velebil, P., 2000. Development of reproductive health in women in the Czech Republic 1993-1997. III. Induced abortion. [Czech]. Ceska Gynekologie / Ceska lekarska spolecnost J Ev. Purkyne. 65:243-49.
- Stephenson, J., Heslehurst, N., Hall, J., Schoenaker, D.A., Hutchinson, J., Cade, J.E., Poston, L., Barrett, G., Crozier, S.R., et al., 2018. Before the beginning: nutrition and lifestyle in the preconception period and its importance for future health. The Lancet 391:1830-41.
- Suliga, E., Adamczyk-Gruszka, O.K., 2015. Health behaviours of pregnant women and gestational weight gains -A pilot study. Medical Studies/Studia Medyczne 31:161-67.
- Sundrum, R., Logan, S., Wallace, Á., Spencer, N., 2005. Cerebral palsy and socioeconomic status: a retrospective cohort study. Archives of Disease in Childhood 90:15-18.
- Talaber, J., Bachorecz, M., Szemes, Z., Baji, I., Nagy, Z.Z., 2014. The effects of previous spontaneous abortion on the mental problems of current pregnancy. New Medicine 2014-January:98-102.
- Taylor-Robinson, D., Agarwal, U., Diggle, P.J., Platt, M.J., Yoxall, B., Alfirevic, Z., 2011. Quantifying the impact of deprivation on preterm births: A retrospective cohort study. PLoS One 6 (8) (no pagination).
- Taylor, B.D., Ness, R.B., Olsen, J., Hougaard, D.M., Skogstrand, K., Roberts, J.M., Haggerty, C.L., 2015. Serum leptin measured in early pregnancy is higher in women with preeclampsia compared with normotensive pregnant women. Hypertension 65:594-99.
- Team, N.P., 2018. National Maternity and Perinatal Audit: Clinical Report 2017. Royal College of Obstetricians and Gynaecologists London.
- Team, N.P., 2019. National Maternity and Perinatal Audit: Clinical Report 2019. RCOG, London.
- Tollanes, M.C., Strandberg-Larsen, K., Eichelberger, K.Y., Moster, D., Lie, R.T., Brantsaeter, A.L., Meltzer, H.M., Stoltenberg, C., Wilcox, A.J., 2016. Intake of caffeinated soft drinks before and during pregnancy, but not total caffeine intake, is associated with increased cerebral palsy risk in the norwegian mother and child cohort study. Journal of Nutrition 146:1701-06.
- Trabace, L., Tucci, P., Ciuffreda, L., Matteo, M., Fortunato, F., Campolongo, P., Trezza, V., Cuomo, V., 2015. natural relief of pregnancy-related symptoms and neonatal outcomes: Above all do no harm. Journal of Ethnopharmacology 174:396-402.
- Trzcieniecka-Green, A., Strzewiczek, A., Pawlak, A., 2012. Postnatal mental depression in two outpatient clinics in Katowice: Analysing frequency and risk factors. Archives of Psychiatry and Psychotherapy 14:37-44.
- Tunstall, H., Pickett, K., Johnsen, S., 2010. Residential mobility in the UK during pregnancy and infancy: are pregnant women, new mothers and infants 'unhealthy migrants'? Social Science & Medicine 71:786-98.

  Unterscheider, J., Ma'Ayeh, M., Geary, M.P., 2011. Born before arrival births: Impact of a changing obstetric population.
- Unterscheider, J., Ma'Ayeh, M., Geary, M.P., 2011. Born before arrival births: Impact of a changing obstetric population. Journal of Obstetrics and Gynaecology 31:721-23.
- Urbaniak, T., Klejewski, A., Pisarska, M., Kostecka, E., 2012. [Influence of dietary supplementation on newborn weight]. [Polish]. Przeglad Lekarski 69:1015-20.
- Urhoj, S.K., Andersen, P.K., Mortensen, L.H., Davey Smith, G., Nybo Andersen, A.M., 2017. Advanced paternal age and stillbirth rate: a nationwide register-based cohort study of 944,031 pregnancies in Denmark. European Journal of Epidemiology 32:227-34.
- van Weert, B., van den Berg, D., Hrudey, J.E., Oostvogels, A.J.J.M., de Esteriek, M., Vrijkotte, T.G.M., 2016. Is first trimester vitamin D status in nulliparous women associated with pregnancy related hypertensive disorders? Midwifery 34:117-22.
- Varea, C., Teran, J.M., Bernis, C., Bogin, B., 2018. The impact of delayed maternity on foetal growth in Spain: An assessment by population attributable fraction. Women and Birth 31:e190-e96.
- Vella, A.M., Savona Ventura, C., Wolff, K., 2016. Pregnancy outcomes in substance-misusing pregnant women: A 10-year retrospective study. Journal of Obstetrics & Gynaecology 36:468-72.
- Vikanes, A., Grjibovski, A.M., Vangen, S., Magnus, P., 2008. Length of residence and risk of developing hyperemesis gravidarum among first generation immigrants to Norway. European Journal of Public Health 18:460-65.
- Vikat, B., Kosunen, E., Rimpela, M., 2002. Risk of postpartum induced abortion in Finland: a register-based study. Perspectives on Sexual & Reproductive Health 34:84-90.
- Vranes, H.S., Djakovic, I., 2015. Length and weight of newborns in Croatia from 1985 to 2009. Wiener Klinische Wochenschrift 127:685-90.
- Waage, C.W., Mdala, I., Jenum, A.K., Michelsen, T.M., Birkeland, K.I., Sletner, L., 2016. Ethnic differences in blood pressure from early pregnancy to postpartum: A Norwegian cohort study. Journal of Hypertension 34:1151-59.
- Wahlberg, Å., Rööst, M., Haglund, B., Högberg, U., Essén, B., 2013. Increased risk of severe maternal morbidity (near-miss) among immigrant women in S weden: a population register-based study. BJOG: An International Journal of Obstetrics & Gynaecology 120:1605-12.
- Waldhoer, T., Klebermass-Schrehof, K., 2015. The impact of altitude on birth weight depends on further mother- and infantrelated factors: A population-based study in an altitude range up to 1600 m in Austria between 1984 and 2013. Journal of Perinatology 35:689-94.
- Wangel, A.M., Schei, B., Ryding, E.L., Ostman, M., Bidens Study, G., 2012. Mental health status in pregnancy among native and non-native Swedish-speaking women: a Bidens study. Acta Obstetricia et Gynecologica Scandinavica 91:1395-401. Wei-Hong, Z., Alexander, S., Bouvier-Colle, M.-H., Macfarlane, A., 2005. Incidence of severe pre-eclampsia, postpartum
- Wei-Hong, Z., Alexander, S., Bouvier-Colle, M.-H., Macfarlane, A., 2005. Incidence of severe pre-eclampsia, postpartum haemorrhage and sepsis as a surrogate marker for severe maternal morbidity in a European population-based study: the MOMS-B survey. BJOG 112:89.

- West, J., Lawlor, D.A., Fairley, L., Wright, J., 2014. Differences in socioeconomic position, lifestyle and health-related pregnancy characteristics between Pakistani and White British women in the Born in Bradford prospective cohort study: The influence of the woman's, her partner's and their parents' place of birth. BMJ Open 4 (6) (no pagination). Wikstrom, A.K., Gunnarsdottir, J., Cnattingius, S., 2012. The paternal role in pre-eclampsia and giving birth to a small for gestational age infant// a population-based cohort study. BMJ Open 2 (4) (no pagination).
- Winckelmans, E., Cox, B., Martens, E., Fierens, F., Nemery, B., Nawrot, T.S., 2015. Fetal growth and maternal exposure to particulate air pollution More marked effects at lower exposure and modification by gestational duration. Environmental Research 140:611-18.
- Winkel, S., Einsle, F., Pieper, L., Hofler, M., Wittchen, H.U., Martini, J., 2015. Associations of anxiety disorders, depressive disorders and body weight with hypertension during pregnancy. Archives of Women's Mental Health 18:473-83.
- Xie, R.-h., Gaudet, L., Krewski, D., Graham, I.D., Walker, M.C., Wen, S.W., 2015. Higher Cesarean Delivery Rates are Associated with Higher Infant Mortality Rates in Industrialized Countries. Birth: Issues in Perinatal Care 42:62-69.
- Yaniv, S.S., Levy, A., Wiznitzer, A., Holcberg, G., Mazor, M., Sheiner, E., 2011. A significant linear association exists between advanced maternal age and adverse perinatal outcome. Archives of Gynecology and Obstetrics 283:755-59.
- YIP, K.W., 2019. Risk factors and pregnancy outcomes of term fetal growth restriction. Hong Kong Journal of Gynaecology, Obstetrics and Midwifery.
- Zasloff, E., Schytt, E., Waldenstrom, U., 2007. First time mothers' pregnancy and birth experiences varying by age. Acta Obstetricia et Gynecologica Scandinavica 86:1328-36.
- Zhang, W.H., Alexander, S., Bouvier-Colle, M.H., Macfarlane, A., Group, M.B., 2005. Incidence of severe pre-eclampsia, postpartum haemorrhage and sepsis as a surrogate marker for severe maternal morbidity in a European population-based study: the MOMS-B survey. BJOG: An International Journal of Obstetrics & Gynaecology 112:89-96.
- Zile, I., Ebela, I., Rumba-Rozenfelde, I., 2019. Maternal Risk Factors for Stillbirth: A Registry–Based Study. Medicina 55:326.

## The paper reports aggregate-level measures of deprivation reported only (n=70)

- Agyemang, C., Vrijkotte, T.G.M., Droomers, M., van der Wal, M.F., Bonsel, G.J., Stronks, K., 2009. The effect of neighbourhood income and deprivation on pregnancy outcomes in Amsterdam, The Netherlands. Journal of Epidemiology & Community Health 63:755-60.
- Alves, B., Sheikh, A., 2005. Investigating the relationship between affluence and elective caesarean sections. BJOG: An International Journal of Obstetrics & Gynaecology 112:994-96.
- Balázs, P., Grenczer, A., Rákóczi, I., Foley, K.L., 2018. Continued smoking versus spontaneous quitting among pregnant women living in a high risk environment. Central European Journal of Public Health 26:164-70.
- Balchin, I., Steer, P.J., 2007. Race, prematurity and immaturity. Early Human Development 83:749-54.
- Ban, L., Sprigg, N., Abdul Sultan, A., Nelson-Piercy, C., Bath, P.M., Ludvigsson, J.F., Stephansson, O., Tata, L.J., 2017. Incidence of First Stroke in Pregnant and Nonpregnant Women of Childbearing Age: A Population-Based Cohort Study From England. Journal of the American Heart Association 6:e004601.
- Becker-Grunig, T., Schneider, S., Sonntag, D., Jarczok, M.N., Philippi, H., De Bock, F., 2016. Parental Social Status and other determinants of quality of life and behavioral problems: An analysis of German preterm births between 1987-2004. [German]. Bundesgesundheitsblatt, Gesundheitsforschung, Gesundheitsschutz 59:166-80.
- Best, K.E., Seaton, S.E., Draper, E.S., Field, D.J., Kurinczuk, J.J., Manktelow, B.N., Smith, L.K., 2019. Assessing the deprivation gap in stillbirths and neonatal deaths by cause of death: A national population-based study. Archives of Disease in Childhood: Fetal and Neonatal Edition.
- Beyerlein, A., Koller, D., Ziegler, A.-G., Lack, N., Maier, W., 2016. Does charge-free screening improve detection of gestational diabetes in women from deprived areas: a cross-sectional study. BMC Pregnancy & Childbirth 16:01-Jun.
- Bradshaw, J., Finch, N., Miles, J.N.V., Bradshaw, J., Finch, N., Miles, J.N.V., 2005. Deprivation and variations in teenage conceptions and abortions in England. Journal of Family Planning & Reproductive Health Care 31:15-19.
- Bragg, F., Cromwell, D.A., Edozien, L.C., Gurol-Urganci, I., Mahmood, T.A., Templeton, A., van der Meulen, J.H., 2010.

  Variation in rates of caesarean section among English NHS trusts after accounting for maternal and clinical risk: cross sectional study. BMJ: British Medical Journal (Online) 341:n.
- Coevoet, V., Fresson, J., Vieux, R., Jay, N., 2013. Socioeconomic Deprivation and Hospital Length of Stay: A New Approach Using Area-based Socioeconomic Indicators in Multilevel Models. Medical Care 51:548-54.
- Collier, A., Abraham, E.C., Armstrong, J., Godwin, J., Monteath, K., Lindsay, R., 2017. Reported prevalence of gestational diabetes in Scotland: The relationship with obesity, age, socioeconomic status, smoking and macrosomia, and how many are we missing? Journal of Diabetes Investigation 8:161-67.
- Conrad, D., 2012. Deprivation-based inequalities in under-18 conception rates and the proportion of under-18 conceptions leading to abortion in England, 1998-2010. Journal of Public Health 34:609-14.
- Convers, M., Langeron, A., Sass, C., Moulin, J.J., Augier, A., Varlet, M.N., Seffert, P., Chene, G., 2012. Is the socioeconomic deprivation EPICES score useful in obstetrics?. [French]. Gynecologie Obstetrique et Fertilite 40:208-12.
- Dadvand, P., de Nazelle, A., Figueras, F., Basagana, X., Su, J., Amoly, E., Jerrett, M., Vrijheid, M., Sunyer, J., et al., 2012. Green space, health inequality and pregnancy. Environment International 40:110-15.
- Dadvand, P., Sunyer, J., Basagana, X., Ballester, F., Lertxundi, A., Fernandez-Somoano, A., Estarlich, M., Garcia-Esteban, R., Mendez, M.A., et al., 2012. Surrounding greenness and pregnancy outcomes in four Spanish birth cohorts. Environmental Health Perspectives 120:1481-87.
- Dassios, T., Refaey, M., Kametas, N., Bhat, R., Greenough, A., 2018. Adverse neonatal outcomes and house prices in London. Journal of Perinatal Medicine 47:99-105.
- Dassios, T., Refaey, M., Kametas, N., Bhat, R., Greenough, A., 2019. Adverse neonatal outcomes and house prices in London. Journal of Perinatal Medicine 47:99-105.
- De Graaf, J.P., Ravelli, A.C.J., De Haan, M.A.M., Steegers, E.A.P., Bonsel, G.J., 2013. Living in deprived urban districts increases perinatal health inequalities. Journal of Maternal-Fetal and Neonatal Medicine 26:473-81.
- De Graaf, J.P., Ravelli, A.C.J., Wildschut, H.I.J., Denktas, S., Voorham, A.J.J., Bonsel, G.J., Steegers, E.A.P., 2008. Perinatal outcomes in the four largest cities and in deprived neighbourhoods in the Netherlands. [Dutch]. Nederlands Tijdschrift voor Geneeskunde 152:2734-40.
- de Groot, N., Birnie, E., Vermolen, J.H., Dorscheidt, J.J.A., Bonsel, G.J., 2018. The prevalence of adverse postnatal outcomes for mother and infant in the Netherlands. PLoS One 13 (9) (no pagination).
- Delpisheh, A., Kelly, Y., Rizwan, S., 2006. Socio-economic status, smoking during pregnancy and birth outcomes: an analysis of cross-sectional community studies in Liverpool (1993-2001). Journal of Child Health Care 10:140-48.
- Dickinson, H.O., Hutton, J.L., Greaves, L.H., Dummer, T.J.B., Parker, L., 2002. Deprivation and stillbirth risk in rural and urban areas. Paediatric and Perinatal Epidemiology 16:249-54.
- Dolk, H., Armstrong, B., Lachowycz, K., Vrijheid, M., Rankin, J., Abramsky, L., Boyd, P.A., Wellesley, D., 2010. Ambient air pollution and risk of congenital anomalies in England, 1991-1999. Occupational and Environmental Medicine 67:223-27.
- Dummer, T., Parker, L., 2005. Changing socioeconomic inequality in infant mortality in Cumbria. Archives of Disease in Childhood 90:157-62.

- Dummer, T.J.B., Dickinson, H.O., Pearce, M.S., Charlton, M.E., Parker, L., 2000. Stillbirth risk with social class and deprivation: No evidence for increasing inequality. Journal of Clinical Epidemiology 53:147-55.
- Fatttore, G., Numerato, D., Peltola, M., Banks, H., Graziani, R., Heijink, R., Over, E., Klitkou, S.T., Fletcher, E., et al., 2015. Variations and Determinants of Mortality and Length of Stay of Very Low Birth Weight and Very Low for Gestational Age Infants in Seven European Countries. Health Economics 24:65-87.
- Fiaschi, L., Nelson-Piercy, C., Deb, S., King, R., Tata, L.J., 2019. Clinical management of nausea and vomiting in pregnancy and hyperemesis gravidarum across primary and secondary care: a population-based study. BJOG 126:1201.
- Freemantle, N., Wood, J., Griffin, C., Gill, P., Calvert, M.J., Shankar, A., Chambers, J., MacArthur, C., 2009. What factors predict differences in infant and perinatal mortality in primary care trusts in England? A prognostic model. BMJ (Online) 339-377-80
- Garcia-Subirats, I., ampeacuterez, G., ampograveria, Rodr, ampiacuteguez-Sanz, M., Salvador, J., ampiacuten, Jan, ampeacute, M., 2011. Recent immigration and adverse pregnancy outcomes in an urban setting in Spain. Maternal and Child Health Journal 15:561-69.
- Garcia-Subirats, I., Perez, G., Rodriguez-Sanz, M., Munoz, D.R., Salvador, J., 2012. Neighborhood inequalities in adverse pregnancy outcomes in an urban setting in Spain: a multilevel approach. Journal of Urban Health: bulletin of the New York Academy of Medicine 89:447-63.
- Gayral-Taminh, M., Daubisse-Marliac, L., Baron, M., Maurel, G., Reme, J.M., Grandjean, H., 2005. Social and demographic characteristics and perinatal risks for highly deprived mothers. [French]. Journal de Gynecologie Obstetrique et Biologie de la Reproduction 34:23-32.
- Glinianaia, S.V., Ghosh, R., Rankin, J., Pearce, M.S., Parker, L., Pless-Mulloli, T., 2013. No improvement in socioeconomic inequalities in birthweight and preterm birth over four decades: a population-based cohort study. BMC Public Health 13:345-45
- Gray, R., Bonellie, S., Chalmers, J., Greer, I., Jarvis, S., Williams, C., 2008. Social inequalities in preterm birth in Scotland 1980–2003: findings from an area-based measure of deprivation. BJOG: An International Journal of Obstetrics & Gynaecology 115:82-90.
- Guildea, Z.E.S., Fone, D.L., Dunstan, F.D., Sibert, J.R., Cartlidge, P.H.T., Guildea, Z.E., Cartlidge, P.H., 2001. Social deprivation and the causes of stillbirth and infant mortality. Archives of Disease in Childhood 84:307-10.
- Gurol-Urganci, I., Cromwell, D.A., Edozien, L.C., Mahmood, T.A., Adams, E.J., Richmond, D.H., Templeton, A., Meulen, J.H., 2013. Third- and fourth-degree perineal tears among primiparous women in England between 2000 and 2012: time trends and risk factors. BJOG 120:1516.
- Haggarty, P., Campbell, D.M., Duthie, S., Andrews, K., Hoad, G., Piyathilake, C., McNeill, G., 2009. Diet and deprivation in pregnancy. British Journal of Nutrition 101:1487-97.
- Hannam, K., McNamee, R., Baker, P., Sibley, C., Agius, R., 2013. Maternal residential proximity to major roads in North West England and adverse pregnancy outcomes. Journal of Occupational and Environmental Medicine 55:1329-36.
- Henrotin, J.B., Vaissiere, M., Etaix, M., Dziurla, M., Radauceanu, A., Malard, S., Lafon, D., 2017. Deprivation, occupational hazards and perinatal outcomes in pregnant workers. Occupational Medicine (Oxford, England) 67:44-51.
- Hesselman, S., Wikstrom, A.K., Skalkidou, A., Sundstrom-Poromaa, I., Wikman, A., 2019. Neighborhood deprivation and adverse perinatal outcomes in Sweden: A population-based register study. Acta Obstetricia et Gynecologica Scandinavica 98:1004-13.
- Jacobs, M., Cooper, S.A., McGowan, R., Nelson, S.M., Pell, J.P., 2016. Pregnancy outcome following prenatal diagnosis of chromosomal anomaly: A record linkage study of 26,261 pregnancies. PLoS One 11 (12) (no pagination).
- James, D.K., Telfer, F.M., Keating, N.A., Blair, M.E., Wilcox, M.A., Chilvers, C., 2000. Reduced fetal movements and maternal medication - New pregnancy risk factors for neurodevelopmental disability in childhood. Journal of Obstetrics and Gynaecology 20:226-34.
- Janghorbani, M., Stenhouse, E., Millward, A., Jones, R.B., 2006. Neighborhood deprivation and preterm birth in Plymouth, UK. The Journal of Maternal-Fetal & Neonatal Medicine 19:85-91.
- Jenkins, J., McCall, E., Gardner, E., 2009. Socioeconomic inequalities in neonatal intensive care admission rates. Archives of Disease in Childhood. Fetal and Neonatal Edition 94:F423.
- Kershenbaum, A., Fu, B., Gilbert, R., 2017. Three decades of inequality in neonatal and early childhood mortality in singleton births in Scotland. Journal of Public Health 39:712-19.
- Knowles, R.L., Ridout, D., Crowe, S., Bull, C., Wray, J., Tregay, J., Franklin, R.C., Barron, D.J., Cunningham, D., et al., 2017. Ethnic and socioeconomic variation in incidence of congenital heart defects. Archives of Disease in Childhood 102:496-502
- Kroll, M.E., Kurinczuk, J.J., Hollowell, J., MacFarlane, A., Li, Y., Quigley, M.A., 2019. Ethnic and socioeconomic variation in cause-specific preterm infant mortality by gestational age at birth: National cohort study. Archives of Disease in Childhood: Fetal and Neonatal Edition.
- Kroll, M.E., Kurinczuk, J.J., Hollowell, J., Macfarlane, A., Li, Y., Quigley, M.A., 2019. Ethnic and socioeconomic variation in cause-specific preterm infant mortality by gestational age at birth: national cohort study. Archives of Disease in Childhood-Fetal and Neonatal Edition:fetalneonatal-2018-316463.
- Kroll, M.E., Quigley, M.A., Kurinczuk, J.J., Dattani, N., Li, Y., Hollowell, J., 2018. Ethnic variation in unexplained deaths in infancy, including sudden infant death syndrome (SIDS), England and Wales 2006-2012: national birth cohort study using routine data. Journal of Epidemiology and Community Health 72:911-18.
- Lorente, C., Cordier, S., Bergeret, A., De Walle, H.E., Goujard, J., Ayme, S., Knill-Jones, R., Calzolari, E., Bianchi, F., 2000.

  Maternal occupational risk factors for oral clefts. Occupational Exposure and Congenital Malformation Working Group.

  Scandinavian Journal of Work, Environment & Health 26:137-45.
- Manning, D., Brewster, B., Bundred, P., 2005. Social deprivation and admission for neonatal care. Archives of Disease in Childhood -- Fetal & Neonatal Edition 90:F337-8.
- McCall, S.J., Flett, G., Okpo, E., Bhattacharya, S., 2016. Who has a repeat abortion? Identifying women at risk of repeated terminations of pregnancy: analysis of routinely collected health care data. The Journal of Family Planning and Reproductive Health Care 42:133.
- Moraitis, A., Oliver-Williams, C., Wood, A.M., Fleming, M., Pell, J., Smith, G., 2015. Previous caesarean delivery and the risk of unexplained stillbirth: retrospective cohort study and meta-analysis. BJOG: An International Journal of Obstetrics & Gynaecology 122:1467-74.
- Moraitis, A.A., Wood, A.M., Fleming, M., Smith, G.C., 2014. Birth weight percentile and the risk of term perinatal death not due to congenital anomaly. Obstetrics & Gynecology:274-83.
- Murphy, H.R., Steel, S.A., Roland, J.M., Morris, D., Ball, V., Campbell, P.J., Temple, R.C., 2011. Obstetric and perinatal outcomes in pregnancies complicated by Type 1 and Type 2 diabetes: influences of glycaemic control, obesity and social disadvantage. Diabetic Medicine 28:1060-67.
- Nair, M., Kurinczuk, J.J., Knight, M., 2016. Establishing a national maternal morbidity outcome indicator in England: a population-based study using routine hospital data. PLoS One 11:e0153370.

- Norman, P., Gregory, I., Dorling, D., Baker, A., 2008. Geographical trends in infant mortality: England and Wales, 1970-2006, Health Statistics Quarterly. Office of National Statistics, p. 18.
- Oakley, L.L., Kurinczuk, J.J., Renfrew, M.J., Quigley, M.A., 2016. Breastfeeding in England: time trends 2005-2006 to 2012-2013 and inequalities by area profile. Maternal & Child Nutrition 12:440-51.
- Oddie, S.J., Hammal, D., Richmond, S., Parker, L., 2005. Early discharge and readmission to hospital in the first month of life in the Northern Region of the UK during 1998: a case cohort study. Archives of Disease in Childhood 90:119-24.
- Opatowski, M., Blondel, B., Khoshnood, B., Saurel-Cubizolles, M.J., 2016. New index of social deprivation during pregnancy: results from a national study in France. BMJ Open 6:e009511.
- Pasupathy, D., Wood, A.M., Pell, J.P., Fleming, M., Smith, G.C., Pasupathy, D., Wood, A.M., Pell, J.P., Fleming, M., et al., 2009.

  Rates of and factors associated with delivery-related perinatal death among term infants in Scotland. JAMA: Journal of the American Medical Association 302:660-68.
- Pattenden, S., Casson, K., Cook, S., Dolk, H., 2011. Geographical variation in infant mortality, stillbirth and low birth weight in Northern Ireland, 1992-2002. Journal of Epidemiology & Community Health 65:1159-65.
- Penn, N., Oteng-Ntim, E., Oakley, L.L., Doyle, P., 2014. Ethnic variation in stillbirth risk and the role of maternal obesity: analysis of routine data from a London maternity unit. BMC Pregnancy and Childbirth 14:404.
- Petersen, I., Collings, S.L., McCrea, R.L., Nazareth, I., Osborn, D.P., Cowen, P.J., Sammon, C.J., 2017. Antiepileptic drugs prescribed in pregnancy and prevalence of major congenital malformations: Comparative prevalence studies. Clinical Epidemiology 9:95-103.
- Pilkington, H., Blondel, B., Drewniak, N., Zeitlin, J., 2014. Where does distance matter? Distance to the closest maternity unit and risk of foetal and neonatal mortality in France. European Journal of Public Health 24:905-10.
- Poeran, J., Maas, A.F.G., Birnie, E., Denktas, S., Steegers, E.A.P., Bonsel, G.J., 2013. Social deprivation and adverse perinatal outcomes among Western and non-Western pregnant women in a Dutch urban population. Social Science & Medicine 83:47-49.
- Posthumus, A.G., Birnie, E., van Veen, M.J., Steegers, E.A.P., Bonsel, G.J., 2016. An antenatal prediction model for adverse birth outcomes in an urban population: The contribution of medical and non-medical risks. Midwifery 38:78-86.
- Raisanen, S., Kramer, M.R., Gissler, M., Saari, J., Heinonen, S., 2014. Unemployment at municipality level is associated with an increased risk of small for gestational age births a multilevel analysis of all singleton births during 2005-2010 in Finland. International Journal for Equity in Health 13 (1) (no pagination).
- Raum, E., Arabin, B., Schlaud, M., Walter, U., Schwartz, F.W., 2001. The impact of maternal education on intrauterine growth: A comparison of former West and East Germany. International Journal of Epidemiology 30:81-87.
- Ravelli, A.C.J., Jager, K.J., de Groot, M.H., Erwich, J., Rijninks-van Driel, G.C., Tromp, M., Eskes, M., Abu-Hanna, A., Mol, B.W.J., 2011a. Travel time from home to hospital and adverse perinatal outcomes in women at term in the Netherlands. BJOG 118:457.
- Ravelli, A.C.J., Tromp, M., Eskes, M., Droog, J.C., van der Post, J.A.M., Jager, K.J., Mol, B.W., Reitsma, J.B., 2011b. Ethnic differences in stillbirth and early neonatal mortality in The Netherlands. Journal of Epidemiology and Community Health 65:696-701.
- Rebollo, A.G., Montero, C.M., 2000. Perinatal variables and health inequalities in a health-care district in Caceres, Spain. [Spanish]. Gaceta Sanitaria / S.E.S.P.A.S 14:31-38.
- Rosicova, K., Madarasova Geckova, A., van Dijk, J.P., Kollarova, J., Rosic, M., Groothoff, J.W., 2011. Regional socioeconomic indicators and ethnicity as predictors of regional infant mortality rate in Slovakia. International Journal of Public Health 56:523-31.
- Schifano, P., Lallo, A., Asta, F., De Sario, M., Davoli, M., Michelozzi, P., 2013. Effect of ambient temperature and air pollutants on the risk of preterm birth, Rome 2001-2010. Environment International 61:77-87.
- Smith, G.C., Cordeaux, Y., White, I.R., Pasupathy, D., Missfelder-Lobos, H., Pell, J.P., Charnock-Jones, D.S., Fleming, M., 2008. The effect of delaying childbirth on primary cesarean section rates. PLoS Medicine 5:e144.
- Smith, G.C., Shah, I., White, I.R., Pell, J.P., Crossley, J.A., Dobbie, R., 2006a. Maternal and biochemical predictors of spontaneous preterm birth among nulliparous women: a systematic analysis in relation to the degree of prematurity. International Journal of Epidemiology 35:1169-77.
- Smith, G.C., Shah, I., White, I.R., Pell, J.P., Dobbie, R., 2006b. Previous preeclampsia, preterm delivery, and delivery of a small for gestational age infant and the risk of unexplained stillbirth in the second pregnancy: a retrospective cohort study, Scotland, 1992–2001. American Journal of Epidemiology 165:194-202.
- Smith, G.C.S., Pell, J.P., Cameron, A.D., Dobbie, R., Smith, G.C.S., Pell, J.P., Cameron, A.D., Dobbie, R., 2002. Risk of perinatal death associated with labor after previous cesarean delivery in uncomplicated term pregnancies. JAMA: Journal of the American Medical Association 287:2684-724.
- Smith, L.K., Budd, J.L.S., Field, D.J., Draper, E.S., 2011. Socioeconomic inequalities in outcome of pregnancy and neonatal mortality associated with congenital anomalies: population based study. BMJ (British Medical Journal) 343:301.
- Smith, L.K., Draper, E.S., Manktelow, B.N., Dorling, J.S., Field, D.J., 2007a. Socioeconomic inequalities in very preterm birth rates. Archives of Disease in Childhood -- Fetal & Neonatal Edition 92:F11-4.
- Smith, L.K., Draper, E.S., Manktelow, B.N., Field, D.J., Smith, L.K., Draper, E.S., Manktelow, B.N., Field, D.J., 2007b. Deprivation and infection among spontaneous very preterm births. Obstetrics & Gynecology 110:325-29.
- Sutan, R., Campbell, D., Prescott, G.J., Smith, W.C.S., 2010. The risk factors for unexplained antepartum stillbirths in Scotland, 1994 to 2003. Journal of Perinatology 30:311-18.
- Tennant, P., Rankin, J., Bell, R., 2011. Maternal body mass index and the risk of fetal and infant death: a cohort study from the North of England. Human Reproduction 26:1501-11.
- Tseng, P.-c., Puthusserry, T., Thind, A., 2019. A retrospective analysis of ethnic variations in the risk of preterm birth in an ethnically dense socially disadvantaged area. BMJ open 9:1-10.
- Wood, A.M., Pasupathy, D., Pell, J.P., Fleming, M., Smith, G.C.S., 2012. Trends in socioeconomic inequalities in risk of sudden infant death syndrome, other causes of infant mortality, and stillbirth in Scotland: population based study. BMJ: British Medical Journal (Online) 344:n.
- Yuan, W., Duffner, A.M., Chen, L., Hunt, L.P., Sellers, S.M., Bernal, A.L., 2010. Analysis of preterm deliveries below 35 weeks gestation in a tertiary referral hospital in the UK. A case-control survey. BMC Research Notes 3:119.
- Zeitlin, J., Mortensen, L., Prunet, C., Macfarlane, A., Hindori-Mohangoo, A.D., Gissler, M., Szamotulska, K., van der Pal, K., Bolumar, F., et al., 2016. Socioeconomic inequalities in stillbirth rates in Europe: measuring the gap using routine data from the Euro-Peristat Project. BMC Pregnancy & Childbirth 16:15-15.

No health outcomes of relevance are described (n=434)

- Aasheim, V., Waldenstrom, U., Rasmussen, S., Espehaug, B., Schytt, E., 2014. Satisfaction with life during pregnancy and early motherhood in first-time mothers of advanced age: A population-based longitudinal study. BMC Pregnancy and Childbirth 14 (1) (no pagination).
- Aassve, A., Mazzuco, S., Mencarini, L., 2005. Childbearing and well-being: a comparative analysis of European welfare regimes. Journal of European Social Policy 15:283-99.

- Abela, M.B., 2007. The impact of social support and other risk factors on drinking during pregnancy. Dissertation Abstracts International: Section B: The Sciences and Engineering 68:1916.
- Abendroth, A.-K., Huffman, M.L., Treas, J., 2013. The Parity Penalty in Life Course Perspective: Motherhood and Occupational Status in 13 European Countries. American Sociological Review 78:993-1014.
- Abrahamsson, A., Ejlertsson, G., 2000. Smoking patterns during pregnancy: differences in socioeconomic and health-related variables. European Journal of Public Health 10:208-13.
- Abreu, S., Santos, P.C., Montenegro, N., Mota, J., 2017. Relationship between dairy product intake during pregnancy and neonatal and maternal outcomes among Portuguese women. Obesity Research and Clinical Practice 11:276-86.
- Aceti, F., Aveni, F., Baglioni, V., Carluccio, G., Colosimo, D., Giacchetti, N., Marini, I., Meuti, V., Motta, P., et al., 2012.

  Perinatal and postpartum depression: From attachment to personality. A pilot study. Journal of Psychopathology / Giornale di Psicopatologia 18:328-34.
- Agboado, G., Michel, E., Jackson, E., Verma, A., 2010. Factors associated with breastfeeding cessation in nursing mothers in a peer support programme in Eastern Lancashire. BMC Pediatrics 10 (no pagination).
- Agnafors, S., Sydsjö, G., deKeyser, L., Svedin, C.G., 2013. Symptoms of Depression Postpartum and 12 years Later-Associations to Child Mental Health at 12 years of Age. Maternal and Child Health Journal 17:405-14.
- Agnese Mauri, P., Soldi, M., Cortinovis, I., Bertora, F., Guerrini Contini, N.N., 2017. Italian women who did not intend to breastfeed: A descriptive study. Breastfeeding Review 25:13-23.
- Agostini, F., Neri, E., Salvatori, P., Dellabartola, S., Bozicevic, L., Monti, F., 2015. Antenatal Depressive Symptoms Associated with Specific Life Events and Sources of Social Support Among Italian Women. Maternal & Child Health Journal 19:1131-41.
- Ajetunmobi, O., Whyte, B., Chalmers, J., Fleming, M., Stockton, D., Wood, R., 2014. Informing the 'early years' agenda in Scotland: understanding infant feeding patterns using linked datasets. Journal of Epidemiology & Community Health 68:83-92.
- Alarcon, G.C., 2013. Psychosomatic disorders in pregnancy. Psiquis 22:136-54.
- Alati, R., Davey Smith, G., Lewis, S.J., Sayal, K., Draper, E.S., Golding, J., Fraser, R., Gray, R., 2013. Effect of Prenatal Alcohol Exposure on Childhood Academic Outcomes: Contrasting Maternal and Paternal Associations in the ALSPAC Study. PLoS One 8 (10) (no pagination).
- Alderdice, F., McNeill, J., Rowe, R., Martin, D., Dornan, J., 2008. Inequalities in the reported offer and uptake of antenatal screening. Public Health 122:42-52.
- Alderliesten, M.E., Vrijkotte, T.G.M., Wal, M.F.v.d., Bonsel, G.J., 2007. Late start of antenatal care among ethnic minorities in a large cohort of pregnant women. BJOG 114:1232.
- Alexandre, C., Bomy, H., Bourdon, E., Truffert, P., Pierrat, V., 2007. Lactation counselling support provided to mothers of preterm babies who intend to breastfeed. Evaluation of an educational intervention in a level III perinatal unit. [French]. Archives de Pediatrie 14:1413-19.
- Alexopoulou, P., Evagelou, E., Mpakoula-Tzoumaka, C., Kyritsi-Koukoulari, E., 2018. Assessing anxiety and depression in parents of preterm infants. Journal of Neonatal Nursing 24:273-76.
- Alfano, R., Guida, F., Galobardes, B., Chadeau-Hyam, M., Delpierre, C., Ghantous, A., Henderson, J., Herceg, Z., Jain, P., et al., 2019. Socioeconomic position during pregnancy and DNA methylation signatures at three stages across early life: Epigenome-wide association studies in the ALSPAC birth cohort. International Journal of Epidemiology 48:30-44.
- Almeida, L.M., Costa-Santos, C., Caldas, J.P., Dias, S., Ayres-de-Campos, D., 2016. The impact of migration on women's mental health in the postpartum period. Revista de Saude Publica 50.
- Almond, D., Edlund, L., Joffe, M., Palme, M., 2016. An adaptive significance of morning sickness? Trivers-Willard and Hyperemesis Gravidarum. Economics and Human Biology 21:167-71.
- Alves, E., Silva, S., Martins, S., Barros, H., 2015. Family structure and use of prenatal care. Cadernos de Saude Publica 31:1298-304.
- Alvik, A., 2014. Variables predicting low infant developmental scores: Maternal age above 30 years is a main predictor. Scandinavian Journal of Public Health 42:113-19.
- Alvik, A., Heyerdahl, S., Haldorsen, T., Lindemann, R., 2006. Alcohol use before and during pregnancy: a population-based study. Acta Obstetricia et Gynecologica Scandinavica 85:1292-8.
- Amann, U., Egen-Lappe, V., Strunz-Lehner, C., Hasford, J., 2006. Antibiotics in pregnancy: Analysis of potential risks and determinants in a large German statutory sickness fund population. Pharmacoepidemiology and Drug Safety 15:327-37.
- Amezcua-Prieto, C., Olmedo-Requena, R., Jímenez-Mejías, E., Hurtado-Sánchez, F., Mozas-Moreno, J., Lardelli-Claret, P., Jiménez-Moleón, J.J., 2013a. Changes in Leisure Time Physical Activity During Pregnancy Compared to the Prior Year Maternal and Child Health Journal 17:632-38.
- Amezcua-Prieto, C., Olmedo-Requena, R., Jiménez-Mejías, E., Mozas-Moreno, J., Lardelli-Claret, P., Jiménez-Moleón, J.J., 2013b. Factors associated with changes in leisure time physical activity during early pregnancy. International Journal of Gynecology & Obstetrics 121:127-31.
- Amundsen, S., Ovrebo, T.G., Amble, N.M., Poole, A.C., Nordeng, H., 2016. Use of antimigraine medications and information needs during pregnancy and breastfeeding: a cross-sectional study among 401 Norwegian women. European Journal of Clinical Pharmacology 72:1525-35.
- Andersson, P., Jansson, A., 2008. Lakartidningen 105:1476-79.
- Anding, J.E., Rohrle, B., Grieshop, M., Schucking, B., Christiansen, H., 2016. Couple comorbidity and correlates of postnatal depressive symptoms in mothers and fathers in the first two weeks following delivery. Journal of Affective Disorders 190:300-09.
- Andrek, A., Kekecs, Z., Hadhazi, E., Boukydis, Z., Varga, K., 2016. Re-Evaluation of the Psychometric Properties of the Maternal-Fetal Attachment Scale in a Hungarian Sample. Journal of Obstetric, Gynecologic, and Neonatal Nursing 45:e15.
- Anonymous, 2001. D. Supporting Early Postpartum Attachment. The Journal of Perinatal Education 10:35-50.
- Apouey, B.H., Geoffard, P.Y., 2016. Parents' education and child body weight in France: The trajectory of the gradient in the early years. Economics and Human Biology 20:70-89.
- Appleton, A.A., Armstrong, D.A., Lesseur, C., Lee, J., Padbury, J.F., Lester, B.M., Marsit, C.J., 2013. Patterning in Placental 11-B Hydroxysteroid Dehydrogenase Methylation According to Prenatal Socioeconomic Adversity. PLoS One 8 (9) (no pagination).
- Araújo, P.L., de Andrade, R.B., da Silva, Y.L.R., de Araújo Silveira, M.d.F., 2015. SCREENING OF DEPRESSIVE SYMPTOMS IN PREGNANT WOMEN OF HIGH-RISK PRENATAL. Journal of Nursing UFPE / Revista de Enfermagem UFPE 9:599-603.
- Arcamone, A.A., 2005. The effect of prenatal education on adaptation to motherhood after vaginal childbirth in primiparous women as assessed by Roy's four adaptive modes. Widener University School of Nursing D.N.Sc.:241 p-41 p.
- Ardau, S., Grandolfo, M., 2009. Prevalence of breastfeeding and risk factors. A study on child delivering women attending Public Primary Maternal and Child Health Services in Cagliari area, Italy. [Italian]. Medico e Bambino 28:465-66.

- Argalasova, L., Zitnanova, I., Vondrova, D., Dvorakova, M., Laubertova, L., Jurkovicova, J., Stofko, J., Weitzman, M., Waczulikova, I., et al., 2019. Self-reported exposure to ets (Environmental tobacco smoke), urinary cotinine, and oxidative stress parameters in pregnant women-the pilot study. International Journal of Environmental Research and Public Health 16 (9) (no pagination).
- Argnani, L., Toselli, S., Gualdi-Russo, E., 2004. Chinese women in Italy Menarche, pregnancy and maternity. Collegium Antropologicum 28:885-90.
- Ariansen, A.M., 2014. Age, occupational class and sickness absence during pregnancy: a retrospective analysis study of the Norwegian population registry. BMJ Open 4:e004381.
- Ariansen, A.M., Mykletun, A., 2014. Does postponement of first pregnancy increase gender differences in sickness absence? A register based analysis of Norwegian employees in 1993-2007. PLoS One [Electronic Resource] 9:e93006.
- Arkkola, T., Uusitalo, U., Pietikäinen, M., Metsälä, J., Kronberg-Kippilä, C., Erkkola, M., Veijola, R., Knip, M., Virtanen, S.M., et al., 2006. Dietary intake and use of dietary supplements in relation to demographic variables among pregnant Finnish women. British Journal of Nutrition 96:913-20.
- Artieta-Pinedo, I., Paz-Pascual, C., Grandes, G., Bacigalupe, A., Payo, J., Montoya, I., 2013. Antenatal education and breastfeeding in a cohort of primiparas. Journal of Advanced Nursing (John Wiley & Sons, Inc.) 69:1607-17.
- Aspberg, S., Dahlquist, G., Kahan, T., Kallen, B., 2006. Fetal and perinatal risk factors for inflammatory bowel disease. Acta Paediatrica 95:1001-4.
- Asztalos, E.V., Church, P.T., Riley, P., Fajardo, C., Shah, P.S., 2017. Association between Primary Caregiver Education and Cognitive and Language Development of Preterm Neonates. American Journal of Perinatology 34:364-71.
- Austin, M.P., Hadzi-Pavlovic, D., Leader, L., Saint, K., Parker, G., 2005. Maternal trait anxiety, depression and life event stress in pregnancy: Relationships with infant temperament. Early Human Development 81:183-90.
- Axelsdottir, T.O., Sigurdsson, E.L., Gudmundsdottir, A.M., Kristjansdottir, H., Sigurdsson, J.A., 2014. Drug use during early pregnancy: Cross-sectional analysis from the Childbirth and Health Study in Primary Care in Iceland. Scandinavian Journal of Primary Health Care 32:139-45.
- Azria, E., Guittet, L., Delahaye, M., Koskas, M., Naoura, I., Luton, D., Caputo, D.M., 2011. Improvement of first-trimester ultrasound screening in socially deprived settings through a community-based perinatal network. European Journal of Obstetrics and Gynecology and Reproductive Biology 159:351-54.
- Backhausen, M.G., Bendix, J.M., Damm, P., Tabor, A., Hegaard, H.K., 2019. Low back pain intensity among childbearing women and associated predictors. A cohort study. Women & Birth 32:e467-e76.
- Baglaj, M., Wojtylko, A., 2011. [Folic acid supplementation as prophylaxis of neural tube defect in the Lower Silesia region: fact or fiction?]. [Polish]. Medycyna Wieku Rozwojowego 15:501-06.
- Bailey, B.A., Wright, H.N., 2011. Breastfeeding initiation in a rural sample: predictive factors and the role of smoking. Journal of Human Lactation 27:33-40.
- Bailey, J., Clark, M., Shepherd, R., 2008. Duration of breastfeeding in young women: psychological influences. British Journal of Midwifery 16:172-78.
- $Baker, D., North, K., 1999. \ Does \ employment \ improve \ the \ health \ of \ lone \ mothers? \ Social \ Science \ \& \ Medicine \ 49:121-31.$
- Baker, J.L., Michaelsen, K.F., Sorensen, T.I.A., Rasmussen, K.M., 2007. High prepregnant body mass index is associated with early termination of full and any breastfeeding in Danish women. American Journal of Clinical Nutrition 86:404-11.
- Bakker, R., Steegers, E.A.P., Biharie, A.A., Mackenbach, J.P., Hofman, A., Jaddoe, V.W.V., 2011. Explaining differences in birth outcomes in relation to maternal age: the Generation R Study. BJOG 118:500.
- Bakoula, C., Veltsista, A., Prezerakou, A., Moustaki, M., Fretzayas, A., Nicolaidou, P., 2007. Working mothers breastfeed babies more than housewives. Acta Paediatrica, International Journal of Paediatrics 96:510-15.
- Ball, H.L., Howel, D., Bryant, A., Best, E., Russell, C., Ward-Platt, M., 2016. Bed-sharing by breastfeeding mothers: who bed-shares and what is the relationship with breastfeeding duration? Acta Paediatrica 105:628-34.
- Ballon, M., Botton, J., Charles, M.A., Carles, S., de Lauzon-Guillain, B., Forhan, A., Cameron, A.J., Heude, B., Lioret, S., 2018. Socioeconomic inequalities in weight, height and body mass index from birth to 5 years. International Journal of Obesity 42:1671-79.
- Balwicki, L., Smith, D.M., Pierucka, M., Goniewicz, M.L., Zarzeczna-Baran, M., Jedrzejczyk, T., Strahl, M., Zdrojewski, T., 2017.
  Factors Associated With Quitting Among Smoking Pregnant Women From Small Town and Rural Areas in Poland.
  Nicotine & Tobacco Research 19:647-51.
- Balwicki, Ł., Zarzeczna-Baran, M., Wierucki, Ł., Jędrzejczyk, T., Strahl, M., Wrotkowska, M., Goniewicz, M., Zdrojewski, T., Goniewicz, M.L., 2016. Smoking among pregnant women in small towns in Poland. International Journal of Public Health 61:111-18.
- Ban, L., Abdul Sultan, A., Stephansson, O., Tata, L.J., Sprigg, N., Nelson-Piercy, C., Bath, P.M., Ludvigsson, J.F., 2017. The incidence of first stroke in and around pregnancy: A population-based cohort study from Sweden. European Stroke Journal 2:250-56.
- Baraka, M., Steurbaut, S., Coomans, D., Dupont, A.G., 2014. Determinants of medication use in a multi-ethnic population of pregnant women: A cross-sectional study. European Journal of Contraception and Reproductive Health Care 19:108-20.
- Barclay, K., Myrskyla, M., 2016. Advanced Maternal Age and Offspring Outcomes: Reproductive Aging and Counterbalancing Period Trends. Population and Development Review 42:69-94.
- Barker, D.J.P., Forsén, T., Uutela, A., Osmond, C., Eriksson, J.G., 2001. Size at birth and resilience to effects of poor living conditions in adult life: longitudinal study. BMJ: British Medical Journal 323:1273.
- Baron, R., Mannien, J., de Jonge, A., Heymans, M.W., Klomp, T., Hutton, E.K., Brug, J., 2013. Socio-Demographic and Lifestyle-Related Characteristics Associated with Self-Reported Any, Daily and Occasional Smoking during Pregnancy. PLoS One 8 (9) (no pagination).
- Baron, R., Manniën, J., Velde, S.J.t., Klomp, T., Hutton, E.K., Brug, J., 2015. Socio-demographic inequalities across a range of health status indicators and health behaviours among pregnant women in prenatal primary care: a cross-sectional study. BMC Pregnancy and Childbirth 15:11.
- Barriere, H., Tanguy, M., Connan, L., Baron, C., Fanello, S., 2011. Prenatal breastfeeding information: Survey in Pays de Loire, France. [French]. Archives de Pediatrie 18:945-54.

  Battancs, E., Gorzo, I., Pal, A., Novak, T., Eller, J., Kokai, E.L., Radnai, M., 2011. [Pregnant women's oral hygiene knowledge
- and habits after the second millennium in South-East Hungary]. Fogorvosi Szemle 104:75-9. Batten, L., Graham, H., High, S., Ruggiero, L., Rossi, J., 1999. Stage of change, low income and benefit status: a profile of
- women's smoking in early pregnancy. Health Education Journal 58:378-88.
  Beauregard, J.L., Drews-Botsch, C., Sales, J.M., Flanders, W.D., Kramer, M.R., 2018. Preterm birth, poverty, and cognitive
- Becheanu, C.A., Tincu, I.F., Lesanu, G., 2018. Feeding practices among romanian children in the first year of life. Hong Kong Journal of Paediatrics 23:13-19.
- Beck, C.T., 2001. Predictors of postpartum depression. Nursing Research 50:275-85.

development, Pediatrics 141:e20170509.

- Becker, O.A., Lois, D., Nauck, B., 2010. Differences in Fertility Patterns between East and West German Women.

  Disentangling the roles of cultural background and of the transformation process. Comparative Population Studies 35:Jul-34.
- Becker, S., Schmid, D., Amann-Gassner, U., Hauner, H., 2011. Use of nutritional supplements before and during pregnancy. Ernahrungs Umschau 58:36-41.
- Beeckman, K., Louckx, F., Putman, K., 2011. Predisposing, enabling and pregnancy-related determinants of late initiation of prenatal care. Maternal and Child Health Journal 15:1067-75.
- Beeckman, K., Louckx, F., Putman, K., 2013. Content and timing of antenatal care: predisposing, enabling and pregnancy-related determinants of antenatal care trajectories. European Journal of Public Health 23:67-73.
- Beijers, C., Ormel, J., Meijer, J.L., Verbeek, T., Bockting, C.L.H., Burger, H., 2014. Stressful events and continued smoking and continued alcohol consumption during mid-pregnancy. PLoS One 9 (1) (no pagination).
- Beiqi, J., Jing, H., Yijing, W., Yun, F., Zhigang, Z., Liping, Z., Jiang, B., Hua, J., Wang, Y., et al., 2015. Evaluation of the impact of breast milk expression in early postpartum period on breastfeeding duration: a prospective cohort study. BMC Pregnancy & Childbirth 15:Jan-13.
- Bell, K., Bloor, K., Hewitt, C., 2019. How Do Undiagnosed Symptoms of Maternal Psychological Distress During the Postnatal Period Affect Child Developmental Outcomes? Maternal & Child Health Journal 23:1187-95.
- Bennett, I.M., Culhane, J.F., McCollum, K.F., Elo, I.T., Bennett, I.M., Culhane, J.F., McCollum, K.F., Elo, I.T., 2006. Unintended rapid repeat pregnancy and low education status: any role for depression and contraceptive use? American Journal of Obstetrics & Gynecology 194:749-54.
- Berger, F., Goulet, V., Le Strat, Y., Desenclos, J.C., 2009. Toxoplasmosis among pregnant women in France: Risk factors and change of prevalence between 1995 and 2003. Revue d'Epidemiologie et de Sante Publique 57:241-48.
- Bergmann, R.L., Gravens-Muller, L., Hertwig, K., Hinkel, J., Andres, B., Bergmann, K.E., Dudenhausen, J.W., 2002. Iron deficiency is prevalent in a sample of pregnant women at delivery in Germany. European Journal of Obstetrics, Gynecology, & Reproductive Biology 102:155-60.
- Berninger, I., 2013. Women's income and childbearing in context: First births in Denmark and Finland. Acta Sociologica 56-97-115
- Berovic, N., 2003. Impact of Sociodemographic Features of Mothers on Breastfeeding in Croatia: Questionnaire Study. Croatian Medical Journal 44:596-600.
- Bertini, G., Perugi, S., Dani, C., Pezzati, M., Tronchin, M., Rubaltelli, F.F., 2003. Maternal education and the incidence and duration of breast feeding: a prospective study. Journal of Pediatric Gastroenterology & Nutrition 37:447-52.
- Betoko, A., Charles, M.A., Hankard, R., Forhan, A., Bonet, M., Regnault, N., Botton, J., Saurel-Cubizolles, M.J., de Lauzon-Guillain, B., 2014. Determinants of infant formula use and relation with growth in the first 4 months. Maternal and Child Nutrition 10:267-79.
- Betoko, A., Charles, M.A., Hankard, R., Forhan, A., Bonet, M., Saurel-Cubizolles, M.J., Heude, B., de Lauzon-Guillain, B., 2013. Infant feeding patterns over the first year of life: influence of family characteristics. European Journal of Clinical Nutrition 67:631-37.
- Bianco, A., Roccia, S., Nobile, C.G.A., Pileggi, C., Pavia, M., 2013. Postdischarge surveillance following delivery: The incidence of infections and associated factors. American Journal of Infection Control 41:549-53.
- Biesmans, K., Franck, E., Ceulemans, C., Jacquemyn, Y., Van Bogaert, P., 2013. Weight during the postpartum period: what can health care workers do? Maternal & Child Health Journal 17:996-1004.
- Bishop, C.F., Small, N., Parslow, R., Kelly, B., 2018. Healthcare use for children with complex needs: Using routine health data linked to a multiethnic, ongoing birth cohort. BMJ Open 8 (3) (no pagination).
- Bishop, H., Cousins, W., Casson, K., Moore, A., 2008. Culture and caregivers: Factors influencing breastfeeding among mothers in West Belfast, Northern Ireland. Child Care in Practice 14:165-79.
- Bjermo, H., Lind, S., Rasmussen, F., 2015. The educational gradient of obesity increases among Swedish pregnant women: a register-based study. BMC Public Health 15:315.

  Bjørset, V.K., Helle, C., Hillesund, E.R., Øverby, N.C., 2018. Socio-economic status and maternal BMI are associated with
- Sjørset, V.K., Helle, C., Hillesund, E.R., Øverby, N.C., 2018. Socio-economic status and maternal BMI are associated with duration of breast-feeding of Norwegian infants. Public Health Nutrition 21:1465-73.
- Black, S.E., Devereux, P.J., Salvanes, K.G., 2008. Staying in the classroom and out of the maternity ward? The effect of compulsory schooling laws on teenage births. Economic Journal 118:1025-54.
- Blair, P.S., Drewett, R.F., Emmett, P.M., Ness, A., Emond, A.M., 2004. Family, socioeconomic and prenatal factors associated with failure to thrive in the Avon Longitudinal Study of Parents and Children (ALSPAC). International Journal of Epidemiology 33:839-47.
- Blair, P.S., Sidebotham, P., Berry, P.J., Evans, M., Fleming, P.J., 2006. Major epidemiological changes in sudden infant death syndrome: a 20-year population-based study in the UK. The Lancet 367:314-19.
- Blanco Blanco, A.I., Burgos Cubero, L., Ruiz Pavón, M.C., 1999. The influence of health care education in the choice of breast feeding by puerperas, as the best option for feeding their children. Enfermeria Clinica 9:194-99.

  Bleker, L.S., Roseboom, T.J., Vrijkotte, T.G., Reynolds, R.M., de Rooij, S.R., 2017. Determinants of cortisol during pregnancy
- Bleker, L.S., Roseboom, T.J., Vrijkotte, T.G., Reynolds, R.M., de Rooij, S.R., 2017. Determinants of cortisol during pregnancy The ABCD cohort. Psychoneuroendocrinology 83:172-81.
- Blom, E.A., Jansen, P.W., Verhulst, F.C., Hofman, A., Raat, H., Jaddoe, V.W.V., Coolman, M., Steegers, E.A.P., Tiemeier, H., 2010. Perinatal complications increase the risk of postpartum depression. The Generation R Study. BJOG 117:1390.
- Bobak, M., Gjonca, A., 2001. The seasonality of live birth is strongly influenced by socio-demographic factors. Human Reproduction 16:1512-17.
- Bodecs, T., Horvath, B., Kovacs, L., Diffellne Nemeth, M., Sandor, J., 2009. Prevalence of depression and anxiety in early pregnancy on a population based Hungarian sample. [Hungarian]. Orvosi Hetilap 150:1888-93.
- Bodecs, T., Horvath, B., Szilagyi, E., Gonda, X., Rihmer, Z., Sandor, J., 2011. Effects of depression, anxiety, self-esteem, and health behaviour on neonatal outcomes in a population-based Hungarian sample. European Journal of Obstetrics and Gynecology and Reproductive Biology 154:45-50.
- Bodecs, T., Mate, O., Horvath, B., Kovacs, L., Rihmer, Z., Sebestyen, B., Gonda, X., Sandor, J., 2010. Barriers of antenatal folate-supplementation: The role of depression and trait-anxiety on periconceptional folate-intake. International Journal of Psychiatry in Clinical Practice 14:102-08.
- Bödecs, T., Szilágyi, E., Cholnoky, P., Horváth, B., 2012. The factor structure of the rosenberg self-esteem scale and its associations with depression, anxiety, social capital and demographic covariates in a sample of Hungarian pregnant women. Handbook on Psychology of Self-Esteem:313-25.
- Bodecs, T., Szilagyi, E., Cholnoky, P., Sandor, J., Gonda, X., Rihmer, Z., Horvath, B., 2013. Prevalence and psychosocial background of anxiety and depression emerging during the first trimester of pregnancy: Data from a Hungarian population-based sample. Psychiatria Danubina 25:352-58.
- Bogaerts, A., Van den Bergh, B., Nuyts, E., Martens, E., Witters, I., Devlieger, R., 2012. Socio-demographic and obstetrical correlates of pre-pregnancy body mass index and gestational weight gain. Clinical Obesity 2:150-59.
- Bonet, M., Foix L'Helias, L., Blondel, B., 2008a. Exclusive and mixed breastfeeding in maternity unit: Situation in France in 2003. [French]. Archives de Pediatrie 15:1407-15.

- Bonet, M., Kaminski, M., Blondel, B., 2007. Differential trends in breastfeeding according to maternal and hospital characteristics: Results from the French National Perinatal Surveys. Acta Paediatrica, International Journal of Paediatrics 96:1290-95.
- Bonet, M., L'Helias L, F., Blondel, B., 2008b. [Exclusive and mixed breastfeeding in a maternity unit in France, 2003]. Archives de Pediatrie 15:1407-15.
- Bonet, M., Marchand, L., Kaminski, M., Fohran, A., Betoko, A., Charles, M.-A., Blondel, B., 2013. Breastfeeding Duration, Social and Occupational Characteristics of Mothers in the French 'EDEN Mother-Child' Cohort. Maternal and Child Health Journal 17:714-22.
- Börjesson, K., Ruppert, S., Bågedahl-Strindlund, M., 2005. A longitudinal study of psychiatric symptoms in primiparous women: relation to personality disorders and sociodemographic factors. Archives of Women's Mental Health 8:232.
- Borle, M., Pande, V., Agarkhedkar, S.R., Singh, A., 2015. Study of breast feeding pattern in a tertiary care hospital. Research Journal of Pharmaceutical, Biological and Chemical Sciences 6:363-72.
- Bosnjak, A.P., Grguric, J., Stanojevic, M., Sonicki, Z., 2009. Influence of sociodemographic and psychosocial characteristics on breastfeeding duration of mothers attending breastfeeding support groups. Journal of Perinatal Medicine 37:185-92.
- Bouras, G., Mexi-Bourna, P., Bournas, N., Christodoulou, C., Daskalaki, A., Tasiopoulou, I., Poulios, A., 2013. Mothers' expectations and other factors affecting breastfeeding at six months in Greece. Journal of Child Health Care: for professionals working with children in the hospital and community 17:387-96.
- Bourke, A., Kelleher, C., Boduszek, D., Morgan, K., 2015. Factors associated with crisis pregnancies in Ireland: findings from three nationally representative sexual health surveys. Reproductive Health 12:01-Nov.
  Bournez, M., Ksiazek, E., Wagner, S., Kersuzan, C., Tichit, C., Gojard, S., Thierry, X., Charles, M.A., Lioret, S., et al., 2018.
- Bournez, M., Ksiazek, E., Wagner, S., Kersuzan, C., Tichit, C., Gojard, S., Thierry, X., Charles, M.A., Lioret, S., et al., 2018. Factors associated with the introduction of complementary feeding in the French ELFE cohort study. Maternal and Child Nutrition 14 (2) (no pagination).
- Bouthoorn, S.H., Van Lenthe, F.J., Gaillard, R., Hofman, A., Steegers, E.A.P., Jaddoe, V.W.V., Raat, H., 2014. Socioeconomic inequalities in placental vascular resistance: A prospective cohort study. Fertility and Sterility 101:1367-74.e4.
- Bouthoorn, S.H., van Lenthe, F.J., Hokken-Koelega, A.C.S., Moll, H.A., Tiemeier, H., Hofman, A., Mackenbach, J.P., Jaddoe, V.W.V., Raat, H., 2012. Head circumference of infants born to mothers with different educational levels// the generation r study. PLoS One 7 (6) (no pagination).
- Boyd, P.A., Armstrong, B., Dolk, H., Botting, B., Pattenden, S., Abramsky, L., Rankin, J., Vrijheid, M., Wellesley, D., 2005. Congenital anomaly surveillance in England--ascertainment deficiencies in the national system. BMJ 330:27.
- Braig, S., Grabher, F., Ntomchukwu, C., Reister, F., Stalder, T., Kirschbaum, C., Genuneit, J., Rothenbacher, D., 2015.

  Determinants of maternal hair cortisol concentrations at delivery reflecting the last trimester of pregnancy.
  Psychoneuroendocrinology 52:289-96.
- Bramsved, R., Regber, S., Novak, D., Mehlig, K., Lissner, L., Marild, S., 2018. Parental education and family income affect birthweight, early longitudinal growth and body mass index development differently. Acta Paediatrica, International Journal of Paediatrics 107:1946-52.
- Brandenbarg, J., Vrijkotte, T.G.M., Goedhart, G., van Eijsden, M., 2012. Maternal Early-Pregnancy Vitamin D Status Is
  Associated With Maternal Depressive Symptoms in the Amsterdam Born Children and Their Development Cohort.
  Psychosomatic Medicine 74:751-57.
- Brenne, S., Breckenkamp, J., Borde, T., David, M., Razum, O., 2018. Does the Degree of Acculturation Influence Breastfeeding Intention and Start or the Frequency of Early Weaning? Results of a Prospective Observational Study. Geburtshilfe und Frauenheilkunde 78:596-604.
- Briody, J., Doyle, O., Kelleher, C., 2019. The Effect of the Great Recession on Health: A Longitudinal Study of Irish Mothers 2001-2011. University College Dublin, Dublin.
- Brough, L., Rees, G.A., Crawford, M.A., Dorman, E.K., 2009. Social and ethnic differences in folic acid use during preconception and early pregnancy in the UK: effect on maternal folate status. Journal of Human Nutrition & Dietetics 22:100-07.
- Brugier, C., Morel, O., Ricbourg, A., Brechat, P.H., Gayat, E., Barranger, E., 2012. Impact of precariousness on quality of prenatal detection: Lariboisiere hospital experience in Paris. [French]. Journal de Gynecologie Obstetrique et Biologie de la Reproduction 41:454-59.
- Bunevicius, R., Kusminskas, L., Bunevicius, A., Nadisauskiene, R.J., Jureniene, K., Pop, V.J.M., 2009. Psychosocial risk factors for depression during pregnancy. Acta Obstetricia et Gynecologica Scandinavica 88:599-605.
- Burguillo, M.P.T., Campos, Z.V., Marín Sánchez, C., Pedregal González, M., Muñoz Soriano, M.I., Álvarez Palacios, M.P., 2016. Prevalence of Breastfeeding in Huelva, duration and related factors. Enfermeria Global 15:127-40.
- Bussell, G., Marlow, N., 2000. The dietary beliefs and attitudes of women who have had a low-birthweight baby: a retrospective preconception study. Journal of Human Nutrition & Dietetics 13:29-39.
- Byrn, M., Penckofer, S., 2015. The Relationship Between Gestational Diabetes and Antenatal Depression. JOGNN: Journal of Obstetric, Gynecologic & Neonatal Nursing 44:246-55.
- Cairney, P., Barbour, R., 2007. A research study of sources of support for bottle feeding in new mothers. Community Practitioner 80:30-34.
- Calling, S., Li, X., Sundquist, J., Sundquist, K., 2011. Socioeconomic inequalities and infant mortality of 46 470 preterm infants born in Sweden between 1992 and 2006. Paediatric and Perinatal Epidemiology 25:357-65.
- Camarneiro, A.P.F., de Miranda Justo, J.M.R., 2017. Prenatal attachment and sociodemographic and clinical factors in Portuguese couples. Journal of Reproductive & Infant Psychology 35:212-22.
- Carolan-Olah, M., Barry, M., 2014. Antenatal stress: An Irish case study. Midwifery 30:310-16.
- Casavant, S.G., McGrath, J.M., Burke, G., Briere, C.-E., 2015. Caregiving Factors Affecting Breastfeeding Duration Within a Neonatal Intensive Care Unit. Advances in Neonatal Care 15:421-28.
- Castro, P.D., Layte, R., Kearney, J., 2014. Ethnic variation in breastfeeding and complimentary feeding in the Republic of Ireland. Nutrients 6:1832-49.
- CEMACH, 2006. Important information for general practitioners and the primary care team, in: Practitioners, R.C.O.G. (Ed.), London.
- Cernigliaro, A., Palmeri, S., Immordino, P., Miceli, P., Pomo, R., Bosco, G., Cammarata, M.C., Canzoneri, G., Casuccio, N., et al., 2018. Breastfeeding in Sicily Region (Southern Italy): analysis of prevalence, of contextual inequalities, and of other associated risk factors. [Italian]. Epidemiologia e Prevenzione 42:301-07.
- Cheung, R., 2018. International comparisons of health and wellbeing in early childhood. Royal College of Paediatrics and Child Health.
- Chittleborough, C.R., Lawlor, D.A., Lynch, J.W., 2012. Prenatal prediction of poor maternal and offspring outcomes: implications for selection into intensive parent support programs. Maternal and Child Health Journal 16:909-20.
- Cinelli, G., Fabrizi, M., Rava, L., Ciofi Degli Atti, M., Vernocchi, P., Vallone, C., Pietrantoni, E., Lanciotti, R., Signore, F., et al., 2016. Influence of Maternal Obesity and Gestational Weight Gain on Maternal and Foetal Lipid Profile. Nutrients 8:15.
- Class, Q.A., Rickert, M.E., Larsson, H., Lichtenstein, P., D'Onofrio, B.M., 2014. Fetal growth and psychiatric and socioeconomic problems: population-based sibling comparison. British Journal of Psychiatry 205:355-61.

- Coe, C., Ganas, A., Goularas, P., Kotzaeridou, U., Mouratidis, C., Papadimitriou, G., Spencer, N.J., 2005. Rates and social patterning of household smoking and breastfeeding in contrasting European settings. Child: Care, Health and Development 31:603-10.
- Coletti, M.F., Caravale, B., Gasparini, C., Franco, F., Campi, F., Dotta, A., 2015. One-year neurodevelopmental outcome of very and late preterm infants: Risk factors and correlation with maternal stress. Infant Behavior & Development 39-Nov-20
- Colodro-Conde, L., Sanchez-Romera, J.F., Tornero-Gomez, M.J., Perez-Riquelme, F., Polo-Tomas, M., Ordonana, J.R., 2011. Relationship between level of education and breastfeeding duration depends on social context: breastfeeding trends over a 40-year period in Spain. Journal of Human Lactation: official journal of International Lactation Consultant Association 27:272-78
- Colombo, L., Crippa, B.L., Consonni, D., Bettinelli, M.E., Agosti, V., Mangino, G., Bezze, E.N., Mauri, P.A., Zanotta, L., et al., 2018. Breastfeeding Determinants in Healthy Term Newborns. Nutrients 10:5.
- Compte, C., Magret, A., Sabench, C., Sánchez, J., Redondo, J., Cano, A., Prades, L., Puig, D., Suñer-Soler, R., 2015. Modelo de atención al parto dirigido por matronas frente al dirigido por matronas y obstetras en el Hospital Dr. Josep Trueta de Girona. Matronas Profesion 16:54-60.
- Conde, A., Figueiredo, B., Tendais, I., Pereira, A.F., Afonso, E., Nogueira, R., 2008. Fetal growth and activity at 20 to 24 weeks of gestation (preliminary study). [Portuguese]. Acta Medica Portuguesa 21:55-64.
- Conroy, S., Marks, M.N., 2003. Maternal psychological vulnerability and early infant care in a sample of materially disadvantaged women. Journal of Reproductive and Infant Psychology 21:May-22.
- Cordero, L., Oza-Frank, R., Landon, M.B., Nankervis, C.A., 2015. Breastfeeding Initiation among Macrosomic Infants Born to Obese Nondiabetic Mothers. Breastfeeding Medicine 10:239-45.
- Cornish, A.M., McMahon, C.A., Ungerer, J.A., Barnett, B., Kowalenko, N., Tennant, C., 2005. Postnatal depression and infant cognitive and motor development in the second postnatal year: The impact of depression chronicity and infant gender. Infant Behavior and Development 28:407-17.
- Correia, N., Ekbom, A., Granath, F., Helstrom, L., Johansson, M., Odlind, V., Zatterstrom, C., 2003. Abortion rate and contraceptive practices in immigrant and native women in Sweden. Scandinavian Journal of Public Health 31:405-10.
- Coste, J., Bouyer, J., Job-Spira, N., 2004. Maternal life events and adverse pregnancy outcomes: Lessons from the Auvergne ectopic pregnancy registry. Fertility and Sterility 81:137-48.
- Coton, S.J., Nazareth, I., Petersen, I., 2016. A cohort study of trends in the prevalence of pregestational diabetes in pregnancy recorded in UK general practice between 1995 and 2012. BMJ Open 6 (1) (no pagination).
- Crippa, B.L., Colombo, L., Morniroli, D., Consonni, D., Bettinelli, M.E., Spreafico, I., Vercesi, G., Sannino, P., Mauri, P.A., et al., 2019. Do a Few Weeks Matter? Late Preterm Infants and Breastfeeding Issues. Nutrients 11:312.
- Cruise, S.M., Layte, R., Stevenson, M., O'Reilly, D., 2018. Prevalence and factors associated with depression and depressionrelated healthcare access in mothers of 9-month-old infants in the Republic of Ireland. Epidemiology and Psychiatric Sciences 27:468-78.
- Cryan, E., Koeogh, F., Connolly, E., Cody, S., Quinlan, A., Daly, I., 2001. Depression among postnatal women in an urban Irish community. Irish Journal of Psychological Medicine 18:05-Oct.
- Cuadron Andres, L., Samper Villagrasa, M.P., Alvarez Sauras, M.L., Lasarte Velillas, J.J., Rodriguez Martinez, G., 2013.

  Breastfeeding prevalence during the first year of life in Aragon. CALINA study. [Spanish]. Anales de Pediatria 79:312-18.
- Cupul-Uicab, L.A., Škjaerven, R., Haug, K., Melve, K.K., Engel, S.M., Â Longnecker, Matthewâ P., 2012. In Utero Exposure to Maternal Tobacco Smoke and Subsequent Obesity, Hypertension, and Gestational Diabetes Among Women in the MoBa Cohort. Environmental Health Perspectives 120:355-60.
- Currie, A., Shields, M.A., Price, S.W., 2007. The child health/family income gradient: Evidence from England. Journal of Health Economics 26:213-32.
- D'Avanzo, C.E., Barab, S.A., 2000. Drinking during pregnancy: practices of Cambodian refugees in France and the United States. Health Care for Women International 21:319-34.

  Dagklis, T., Tsakiridis, I., Chouliara, F., Mamopoulos, A., Rousso, D., Athanasiadis, A., Papazisis, G., 2018. Antenatal depression
- Dagklis, T., Tsakiridis, I., Chouliara, F., Mamopoulos, A., Rousso, D., Athanasiadis, A., Papazisis, G., 2018. Antenatal depression among women hospitalized due to threatened preterm labor in a high-risk pregnancy unit in Greece. Journal of Maternal-Fetal and Neonatal Medicine 31:919-25.
- Daniel, C.P., Fisher, A., Parker, L., Burn, J., Tawn, E.J., 2000. Individual variation in somatic mutations of the glycophorin-A gene in neonates in relation to pre-natal factors. Mutation Research Genetic Toxicology and Environmental Mutagenesis 467:153-59.
- Dayan, J., Creveuil, C., Marks, M.N., Conroy, S., al., e., 2006. Prenatal Depression, Prenatal Anxiety, and Spontaneous Preterm Birth: A Prospective Cohort Study Among Women With Early and Regular Care. Psychosomatic Medicine 68:938. De Falco, S., Emer, A., Martini, L., Rigo, P., Pruner, S., Venuti, P., 2014. Predictors of mother-child interaction quality and child
- De Falco, S., Emer, A., Martini, L., Rigo, P., Pruner, S., Venuti, P., 2014. Predictors of mother-child interaction quality and chilattachment security in at-risk families. Frontiers in Psychology 5.
- De Jonge, A., Rijnders, M.E.B., Van Diem, M.T., Scheepers, P.L.H., Lagro-Janssen, A.L.M., 2009. Are there inequalities in choice of birthing position?: Sociodemographic and labour factors associated with the supine position during the second stage of labour. Midwifery 25:439-48.
- Desseauve, D., Chantrel, J., Fruchart, A., Khoshnood, B., Brabant, G., Ancel, P.Y., Subtil, D., 2012. Prevalence and risk factors of bacterial vaginosis during the first trimester of pregnancy in a large French population-based study. European Journal of Obstetrics & Gynecology & Reproductive Biology 163:30-34.
- Di Carlo, C., Savoia, F., Ferrara, C., Sglavo, G., Tommaselli, G.A., Giampaolino, P., Cagnacci, A., Nappi, C., 2016. In patient medical abortion versus surgical abortion: patient's satisfaction. Gynecological Endocrinology 32:650-54.
- Dias Nunes, R., de Vasconcelos Mapelli, A., Nazário, N.O., Traebert, E., Seemann, M., Traebert, J., 2019. Avaliacao dos fatores determinantes a realizacao o da episiotomia no parto vaginal Enfermagem em Foco 10:71-75.
- Diaz, M., Amato, R., Chavez, J.G., Ramirez, M., Rangel, S., Rivera, L., Lopez, J., 2013. Depression and anxiety in pregnant women. Salus 17:32-40.
- Economou, M., Kolokotroni, O., Paphiti-Demetriou, I., Kouta, C., Lambrinou, E., Hadjigeorgiou, E., Hadjiona, V., Tryfonos, F., Philippou, E., et al., 2018. Prevalence of breast-feeding and exclusive breast-feeding at 48 h after birth and up to the sixth month in Cyprus: the BrEaST start in life project. Public Health Nutrition 21:967-80.
- Edge, D., 2007. Ethnicity, psychosocial risk, and perinatal depression-a comparative study among inner-city women in the United Kingdom. Journal of Psychosomatic Research 63:291-95.
- Eggert, J., Li, X., Sundquist, K., 2008. Country of birth and hospitalization for pelvic inflammatory disease, ectopic pregnancy, endometriosis, and infertility: a nationwide study of 2 million women in Sweden. Fertility and Sterility 90:1019-25.
- Eggert, J., Sundquist, K., 2006. Socioeconomic factors, country of birth, and years in Sweden are associated with first birth fertility trends during the 1990s: A national cohort study. Scandinavian Journal of Public Health 34:504-14.
- Ekeus, C., Cnattingius, S., Hjern, A., 2010. Epidural analgesia during labor among immigrant women in Sweden. Acta Obstetricia et Gynecologica Scandinavica 89:243-9.
- El Metwalli, A.G.A., Badawy, A.M., El Baghdadi, L.A., El Wehady, A., 2001. Occupational physical activity and pregnancy outcome. European Journal of Obstetrics & Gynecology and Reproductive Biology 100:41-45.

- Ellila, P., Laitinen, L., Nurmi, M., Rautava, P., Koivisto, M., Polo-Kantola, P., 2018. Nausea and vomiting of pregnancy: A study with pregnancy-unique quantification of emesis questionnaire. European Journal of Obstetrics and Gynecology and Reproductive Biology 230:60-67.
- Fairley, L., 2005. Changing patterns of inequality in birthweight and its determinants: A population-based study, Scotland 1980-2000. Paediatric and Perinatal Epidemiology 19:342-51.
- Faisal-Cury, A., Menezes, P.R., 2006. Postpartum anxiety: Prevalence and risk factors. Revista Brasileira de Ginecologia e Obstetricia 28:171-78.
- Faisal-Cury, A., Menezes, P.R., Tedesco, J.J.A., Kahalle, S., Zugaib, M., 2008. Maternity blues: Prevalence and risk factors. The Spanish Journal of Psychology 11:593-99.
- Fernandes Moll, M., Matos, A., de Aquino Rodrigues, T., da Silva Martins, T., Pires, F.C., Alves da Silva Pires, N., 2019.

  Tracking postpartum depression in young women Journal of Nursing UFPE / Revista de Enfermagem UFPE 13:1338-44.
- Fiala, A., Svancara, J., Klanova, J., Kasparek, T., 2017. Sociodemographic and delivery risk factors for developing postpartum depression in a sample of 3233 mothers from the Czech ELSPAC study. BMC Psychiatry 17 (1) (no pagination).
- Finnbogadóttir, H., Dykes, A.-K., Wann-Hansson, C., 2014. Prevalence of domestic violence during pregnancy and related risk factors: a cross-sectional study in southern Sweden. BMC Women's Health 14:13.
- Fiona, M., 2008. Obstetric early warning chart, in: 19, C. (Ed.). NHS Forth Valley.
- Fitzsimons, E., Vera-Hernandez, M., 2016. Breast feeding and the weekend effect: an observational study. BMJ Open 6:e010016.
- Flanagan, C.F., Stewart, M., 2014. Factors associated with early neonatal attendance to a paediatric emergency department. Archives of Disease in Childhood 99:239-43.
- Fleming, P.J., Blair, P.S., Ward Platt, M., Tripp, J., Smith, I.J., Group, C.S.R., 2003. Sudden infant death syndrome and social deprivation: assessing epidemiological factors after post-matching for deprivation. Paediatric and Perinatal Epidemiology 17:272-80.
- Fonseca, A., Gorayeb, R., Canavarro, M.C., 2015. Women's help-seeking behaviours for depressive symptoms during the perinatal period: Socio-demographic and clinical correlates and perceived barriers to seeking professional help. Midwifery 31:1177-85.
- Fonseca, M.J., Severo, M., Barros, H., Santos, A.C., 2014. Determinants of Weight Changes During the First 96 Hours of Life in Full-Term Newborns. Birth 41:160-68.
- Fonseca, M.O., Tavares, D.M.S., Rodrigues, L.R., 2009. Investigation of indicative factors of postpartum depression in two groups of mothers. Ciencia, Cuidado e Saude 8:321-28.
- Furman, L., Minich, N., Hack, M., 2002. Correlates of lactation in mothers of very low birth weight infants. Pediatrics 109:e57. Gaillard, A., Le Strat, Y., Mandelbrot, L., Keita, H., Dubertret, C., 2014. Predictors of postpartum depression: Prospective study of 264 women followed during pregnancy and postpartum. Psychiatry Research 215:341-46.
- Gaillard, R., Durmus, B., Hofman, A., Mackenbach, J.P., Steegers, E.A.P., Jaddoe, V.W.V., Durmuş, B., 2013. Risk factors and outcomes of maternal obesity and excessive weight gain during pregnancy. Obesity (19307381) 21:1046-55.
- Gaillard, R., Eilers, P.H.C., Yassine, S., Hofman, A., Steegers, E.A.P., Jaddoe, V.W.V., 2014. Risk Factors and Consequences of Maternal Anaemia and Elevated Haemoglobin Levels during Pregnancy: a Population-Based Prospective Cohort Study. Paediatric & Perinatal Epidemiology 28:213-26.
- Garcia-esteve, L., Navarro, P., Ascaso, C., Torres, A., Aguado, J., Gelabert, E., Martín-santos, R., 2008. Family caregiver role and premenstrual syndrome as associated factors for postnatal depression. Archives of Women's Mental Health 11:193-200.
- Giovannini, M., Riva, E., Banderali, G., Salvioni, M., Radaelli, G., Agostoni, C., 2005. Breastfeeding across geographical areas in an Italian sample of infants. Italian Journal of Pediatrics 31:44-51.
- Glangeaud-Freudenthal, N.M., Crost, M., Kaminski, M., 1999. Severe post-delivery blues: Associated factors. Archives of Women's Mental Health 2:37-44.
- Glasser, S., Stoski, E., Kneler, V., Magnezi, R., 2011. Postpartum depression among Israeli Bedouin women. Archives of Women's Mental Health 14:203-08.
  Glazier, R., Elgar, F., Goel, V., Holzapfel, S., 2004. Stress, social support and emotional distress in a community sample of
- pregnant women. Journal of Psychosomatic Obstetrics & Gynecology 25:247-55.

  Goker, A., Yanikkerem, E., Demet, M.M., Dikayak, S., Yildirim, Y., Koyuncu, F.M., 2012. Postpartum depression: Is mode of
- Goker, A., Yanikkerem, E., Demet, M.M., Dikayak, S., Yildirim, Y., Koyuncu, F.M., 2012. Postpartum depression: Is mode of delivery a risk factor? ISRN Obstetrics and Gynecology (no pagination).
- Gómez, V.C., Vinuesa, M.d.C.P., Martínez, F.S., Ruiz-Cabello, F.J.S., 2018. Factores que influyen en el inicio y mantenimiento de la lactancia materna exclusiva. Metas de Enfermería 21:21-26.

  Goncalves. A.V.A.S.. 2017. What influences women to bottle-feed from birth and to discontinue breastfeeding early? British
- Goncalves, A.V.A.S., 2017. What influences women to bottle-feed from birth and to discontinue breastfeeding early? Britisl Journal of Midwifery 25:442-50.
- Gondwe, K.W., White-Traut, R., Brandon, D., Pan, W., Holditch-Davis, D., 2017. The role of sociodemographic factors in maternal psychological distress and mother-preterm infant interactions. Research in Nursing & Health 40:528-40.

  Gonthier, C., Estellat, C., Deneux-Tharaux, C., Blondel, B., Alfaiate, T., Schmitz, T., Oury, J.-F., Mandelbrot, L., Luton, D., et al.,
- Gonthier, C., Estellat, C., Deneux-Tharaux, C., Blondel, B., Alfaiate, T., Schmitz, T., Oury, J.-F., Mandelbrot, L., Luton, D., et al 2017. Association between maternal social deprivation and prenatal care utilization: the PreCARE cohort study. BMC Pregnancy & Childbirth 17:01-Nov.
- González Huéscar, A., Martínez Roa, C., Lorido Cano, I., Cubero Santos, A., Maynar Mariño, M.Á., Gil Martínez, C.M., 2018. Situación actual de la lactancia materna en una zona de salud urbana y factores que la condicionan. Nure Investigación 15:Jan-14.
- Gray, R., Headley, J., Oakley, L., Kurinczuk, J., Brocklehurst, P., Hollowell, J., 2009. Inequalities in infant mortality project briefing paper 3. Towards an understanding of variations in infant mortality rates between different ethnic groups in England & Wales. Oxford: National Perinatal Epidemiology Unit.
- Gremigni, P., Mariani, L., Marracino, V., Tranquilli, A.L., Turi, A., 2011. Partner support and postpartum depressive symptoms. Journal of Psychosomatic Obstetrics and Gynecology 32:135-40.
- Griffiths, L.J., Tate, A.R., Dezateux, C., 2007. Do early infant feeding practices vary by maternal ethnic group? Public Health Nutrition 10:957-64.
- Griffiths, L.J., Tate, A.R., Dezateux, C., Peckham, C., Law, C., Butler, N., Barlington, S., Walton, S., Cole, T., et al., 2005. The contribution of parental and community ethnicity to breastfeeding practices: Evidence from the Millennium Cohort Study. International Journal of Epidemiology 34:1378-86.
- Grøtvedt, L., Kvalvik, L.G., Grøholt, E.-K., Akerkar, R., Egeland, G.M., 2017. Development of Social and Demographic Differences in Maternal Smoking Between 1999 and 2014 in Norway. Nicotine & Tobacco Research 19:539-46 Group, I.E.H., 2018. Ireland East Hospital Group Annual Report 2018 Ireland East Hospital Group.
- Grube, M., Keitel-Korndörfer, A., Bergmann, S., Wendt, V., von Klitzing, K., Petroff, D., 2016. Breastfeeding in Obese versus Normal-Weight German Mothers of Various Socioeconomic Status. Journal of Human Lactation 32:546-50.
- Gumufl, A.B., Keskin, G., Alp, N., Ozyar, S., Karsak, A., 2012. The prevalence of postpartum depression and associated variables. Yeni Symposium 50:145-54.

- Guszkowska, M., Langwald, M., Zaremba, A., Dudziak, D., 2014. The correlates of mental health of well-educated Polish women in the first pregnancy. Journal of Mental Health 23:328-32.
- Guyer, J., J. Millward, L., Berger, I., 2012. Mothers' breastfeeding experiences and implications for professionals. British Journal of Midwifery 20:724-33.
- Gynaecologists, R.C.o.O.a., 2018. RCOG response to new study into folic acid fortification.
- Hadar, A., Rabinovich, A., Sheiner, E., Landau, D., Hallak, M., Mazor, M., 2005. Obstetric characteristics and neonatal outcome of unplanned out-of-hospital term deliveries: a prospective, case-control study. Journal of Reproductive Medicine 50:832-36.
- Halvorsen, M.K., Langeland, E., Almenning, G., Haugland, S., Irgens, L.M., Markestad, T., Sollesnes, R., 2015. Breastfeeding surveyed using routine data. Tidsskrift for Den Norske Laegeforening 135:236-41.
- Hawkins, S.S., Griffiths, L.J., Dezateux, C., Law, C., 2007. The impact of maternal employment on breast-feeding duration in the UK Millennium Cohort Study. Public Health Nutrition 10:891-96.
- Hawkins, S.S., Griffiths, L.J., Dezateux, C., Law, C., Millennium Cohort Study Child Health, G., 2007. Maternal employment and breast-feeding initiation: findings from the Millennium Cohort Study. Paediatric and Perinatal Epidemiology 21:242-7.
- Hawkins, S.S., Lamb, K., Cole, T.J., Law, C., 2008. Influence of Moving to the UK on Maternal Health Behaviours: Prospective Cohort Study. BMJ (British Medical Journal) 336:1052-55.
- Health, R.C.o.P.a.C., 2017. State of child health 2 Conception, pregnancy and infancy indicators, London.
- Health, R.C.o.P.a.C., 2020. Latest figures on Scottish inequalities published.
- Heikura, U., Hartikainen, A.L., Nordstrom, T., Pouta, A., Taanila, A., Jarvelin, M.R., 2013. Maternal hypertensive disorders during pregnancy and mild cognitive limitations in the offspring. Paediatric and Perinatal Epidemiology 27:188-98.
- Hein, A., Rauh, C., Engel, A., Häberle, L., Dammer, U., Voigt, F., Fasching, P.A., Faschingbauer, F., Burger, P., et al., 2014.

  Socioeconomic status and depression during and after pregnancy in the Franconian Maternal Health Evaluation
  Studies (FRAMES). Archives of Gynecology & Obstetrics 289:755-63.
- Henderson, J., Redshaw, M., 2011. Midwifery factors associated with successful breastfeeding. Child Care, Health and Development 37:744.
- Herich, L.C., Cuttini, M., Croci, I., Franco, F., Di Lallo, D., Baronciani, D., Fares, K., Gargano, G., Raponi, M., et al., 2017.

  Maternal Education Is Associated with Disparities in Breastfeeding at Time of Discharge but Not at Initiation of Enteral Feeding in the Neonatal Intensive Care Unit. Journal of Pediatrics 182:59-65.e7.
- Hoffman, S., Hatch, M.C., 2000. Depressive symptomatology during pregnancy: evidence for an association with decreased fetal growth in pregnancies of lower social class women. Health Psychology 19:535-43.
- Holowko, N., Chaparro, M.P., Nilsson, K., Ivarsson, A., Mishra, G., Koupil, I., Goodman, A., 2015. Social inequality in prepregnancy BMI and gestational weight gain in the first and second pregnancy among women in Sweden. Journal of Epidemiology & Community Health 69:1154-61.
- Holowko, N., Mishra, G., Koupil, I., 2014. Social inequality in excessive gestational weight gain. International Journal of Obesity 38:91-96.
- Horowitz, J.A., Damato, E.G., Duffy, M.E., Solon, L., 2005. The relationship of maternal attributes, resources, and perceptions of postpartum experiences to depression. Research in Nursing & Health 28:159-71.
- Howell, E.A., Mora, P., Leventhal, H., 2006. Correlates of early postpartum depressive symptoms. Maternal & Child Health Journal 10:149-57.
- Hrolfsdottir, L., Schalkwijk, C.G., Birgisdottir, B.E., Gunnarsdottir, I., Maslova, E., Granstrom, C., Strom, M., Olsen, S.F., Halldorsson, T.I., 2016. Maternal diet, gestational weight gain, and inflammatory markers during pregnancy. Obesity 24:2133-39.
- Hunker, D.F., 2007. Effects of adverse birth events on maternal mood, maternal functional status and infant care. University of Pittsburgh, Pittsburgh, pp. 105 p-05 p.
- Ibanez, G., Blondel, B., Prunet, C., Kaminski, M., Saurel-Cubizolles, M.J., 2015. Prevalence and characteristics of women reporting poor mental health during pregnancy: Findings from the 2010 French national perinatal survey. Revue d'Epidemiologie et de Sante Publique 63:85-95.
- Iglesias Casas, S., 2008. Sociocultural and healthcare factors influencing the choice and duration of breast feeding in a regional hospital. [Spanish]. Enfermeria Clinica 18:142-46.
- Iglesias Casás, S., 2008. Sociocultural and healthcare factors influencing the choice and duration of breast feeding in a regional hospital. Enfermeria Clinica 18:142-46.
- Isaia, M., Theodorou, M., Galanis, P., Nikolentzos, A., Polyzos, N., 2017. Breastfeeding determinants in Cyprus: A cross-sectional study. Journal of Neonatal Nursing 23:267-74.
- Iznaola, C.M.A., Comeche, L.D., Mateo, C.M.H., Fernandez, C.P., Arias, M.H., Esteban, A.V., De las Heras Ibarra, S., 2017. Neonatal emergency attendance in a suburban area of Madrid. [Spanish]. Acta Pediatrica Espanola 75:e109-e12.
- Jairaj, C., Fitzsimons, C.M., McAuliffe, F.M., O'Leary, N., Joyce, N., McCarthy, A., Cassidy, E., Donnelly, J., Tully, E., et al., 2019. A population survey of prevalence rates of antenatal depression in the Irish obstetric services using the Edinburgh Postnatal Depression Scale (EPDS). Archives of Women's Mental Health 22:349-55.
- Jensen, I.P., Thorsen, P., Jeune, B., Moller, B.R., Vestergaard, B.F., 2000. An epidemic of parvovirus B19 in a population of 3596 pregnant women: A study of sociodemographic and medical risk factors. British Journal of Obstetrics and Gynaecology 107:637-43.
- Jones, S., Tyler, E., Brassey, J., De Souza, S., Reilly, R., Paranjothy, S., 2012. Smoking in pregnancy: briefing paper reproductive and early years pathfinder project. Placenta 11:6.
- Kaharuza, F.M., Sabroe, S., Basso, O., 2001. Choice and chance: Determinants of short interpregnancy intervals in Denmark Acta Obstetricia et Gynecologica Scandinavica 80:532-38.
- Kana, M.A., Peleteiro, B., Correia, S., Barros, H., 2019. Trends in sociodemographic and health care factors in Portuguese and non-Portuguese mothers giving birth in Portugal, 1995-2014. Paediatric and Perinatal Epidemiology 33:249-59.
- Kantor, E., Guglielminotti, J., Azria, E., Luton, D., Laurent, M., Oury, J.F., Mahieu-Caputo, D., Ravaud, P., Estellat, C., 2017a.
  Socioeconomic Deprivation and Utilization of Anesthetic Care during Pregnancy and Delivery: A French Retrospective, Multicenter, Cohort Study. Anesthesia and Analgesia 125:925-33.
- Kantor, E., Guglielminotti, J., Azria, E., Luton, D., Laurent, M., Oury, J.F., Mahieu-Caputo, D., Ravaud, P., Estellat, C., et al., 2017b. Socioeconomic Deprivation and Utilization of Anesthetic Care During Pregnancy and Delivery: A Secondary Analysis of a French Prospective, Multicenter, Cohort Study. Anesthesia & Analgesia 125:925-33.
- Kapaya, H., Mercer, E., Boffey, F., Jones, G., Mitchell, C., Anumba, D., 2015. Deprivation and poor psychosocial support are key determinants of late antenatal presentation and poor fetal outcomes-a combined retrospective and prospective study. BMC Pregnancy and Childbirth 15:9.
- Katon, W., Russo, J., Gavin, A., 2014. Predictors of Postpartum Depression. Journal of Women's Health 23:753-59.
- Kaya, L., Cigdem, Z., 2019. The relationship between mode of delivery and postpartum depression. Journal of Education and Health Promotion 8.
- Kazmierczak, M., Gebuza, G., Banaszkiewicz, M., Mieczkowska, E., Gierszewska, M., 2017. Mood disorders after childbirth. Polish Annals of Medicine 24:111-16.

- Kek, T., Kuzelicki, N.K., Rascan, I.M., Gersak, K., 2017. Characteristics of health behaviours and health status indicators among pregnant women in Slovenia. Zdravniski Vestnik 86:295-317.
- Keller, N., Medved, V., Armano, G., 2016. The Influence of Maternal Personality and Risk Factors for Impaired Mother-Infant Bonding on Breastfeeding Duration. Breastfeeding Medicine: The Official Journal of the Academy of Breastfeeding Medicine 11:532-37.
- Kelly, Y.J., Watt, R.G., 2005. Breast-feeding initiation and exclusive duration at 6 months by social class--results from the Millennium Cohort Study. Public Health Nutrition 8:417-21.
- Kersuzan, C., Gojard, S., Tichit, C., Thierry, X., Wagner, S., Nicklaus, S., Geay, B., Charles, M.A., Lioret, S., et al., 2014.

  Breastfeeding prevalence in maternity wards according to parents and delivery characteristics. Results from the EL FE Survey in maternity units, mainland France, 2011. Bulletin Epidemiologique Hebdomadaire:440-49.
- Kiernan, K., Pickett, K.E., 2006. Marital Status Disparities in Maternal Smoking during Pregnancy, Breastfeeding and Maternal Depression. Social Science & Medicine 63:335-46.
- Kihal-Talantikite, W., Padilla, C.M., Lalloué, B., Gelormini, M., Zmirou-Navier, D., Deguen, S., 2013. Green space, social inequalities and neonatal mortality in France. BMC Pregnancy and Childbirth 13:191.
- Kingsbury, A.M., Plotnikova, M., Clavarino, A., Mamun, A., Najman, J.M., 2018. Social adversity in pregnancy and trajectories of women's depressive symptoms: A longitudinal study. Women & Birth 31:52-58.
- Kingston, D., Sword, W., Krueger, P., Hanna, S., Markle?Reid, M., 2012. Life course pathways to prenatal maternal stress. Journal of Obstetric, Gynecologic, and Neonatal Nursing 41:609-26.
- Kinser, P.A., Thacker, L.R., Lapato, D., Wagner, S., Roberson-Nay, R., Jobe-Shields, L., Amstadter, A., York, T.P., 2018. Depressive Symptom Prevalence and Predictors in the First Half of Pregnancy. Journal of Women's Health (15409996) 27:369-76.
- Kirkegaard-Klitbo, D.M., Perslev, K., Andersen, S.L., Perrild, H., Knudsen, N., Weber, T., Rasmussen, L.B., Laurberg, P., 2016. lodine deficiency in pregnancy is prevalent in vulnerable groups in Denmark. Danish Medical Journal 63 (11) (no pagination).
- Knowles, S.J., Grundy, K., Cahill, I., Cafferkey, M.T., Geary, M., 2005. Low cytomegalovirus sero-prevalence in Irish pregnant women. Irish Medical Journal 98:210-12.
- Kohlhuber, M., Rebhan, B., Schwegler, U., Koletzko, B., Fromme, H., 2008. Breastfeeding rates and duration in Germany: A Bavarian cohort study. British Journal of Nutrition 99:1127-32.
- Kools, E.J., Thijs, C., de Vries, H., 2005. The behavioral determinants of breast-feeding in the Netherlands: predictors for the initiation of breast-feeding. Health Education & Behavior 32:809-24.
- Koutra, K., Vassilaki, M., Georgiou, V., Koutis, A., Bitsios, P., Kogevinas, M., Chatzi, L., 2018. Pregnancy, perinatal and postpartum complications as determinants of postpartum depression: The Rhea mother-child cohort in Crete, Greece. Epidemiology and Psychiatric Sciences 27:244-55.
- Kozinszky, Z., Dudas, R.B., Csatordai, S., Devosa, I., Tóth, E., Szabó, D., Sikovanyecz, J., Zádori, J., Barabás, K., et al., 2011. Social dynamics of postpartum depression: a population-based screening in South-Eastern Hungary. Social Psychiatry & Psychiatric Epidemiology 46:413-23.
- Kritsotakis, G., Vassilaki, M., Melaki, V., Georgiou, V., Philalithis, A.E., Bitsios, P., Kogevinas, M., Chatzi, L., Koutis, A., 2013. Social capital in pregnancy and postpartum depressive symptoms: A prospective mother-child cohort study (the Rhea study). International Journal of Nursing Studies 50:63.
- Kronborg, H., Væth, M., 2004. The influence of psychosocial factors on the duration of breastfeeding. Scandinavian Journal of Public Health 32:210-16.
- Kuntz, B., Lampert, T., 2016. Social Disparities in Maternal Smoking during Pregnancy. Geburtshilfe und Frauenheilkunde 76:239-47.
- Lannero, E., Kull, I., Wickman, M., Pershagen, G., Nordvall, S.L., 2002. Environmental risk factors for allergy and socioeconomic status in a birth cohort (BAMSE). Pediatric Allergy and Immunology 13:182-87.
- Lanting, C.I., Van Wouwe, J.P., Reijneveld, S.A., 2005. Infant milk feeding practices in the Netherlands and associated factors. Acta Paediatrica 94:935-42.
- Lasek, D.G., 1999. Mother-daughter attachment, social support, relationship with husband, and socioeconomic status as predictors of postpartum depression. Indiana State University, Indiana, pp. 101 p-01 p.
- Lau, Y., Htun, T.P., Kwong, H.K.D., 2018. Sociodemographic, obstetric characteristics, antenatal morbidities, and perinatal depressive symptoms: A three-wave prospective study. PLoS One 13 (2) (no pagination).
- Lauria, L., Lamberti, A., Grandolfo, M., 2012. Smoking behaviour before, during, and after pregnancy: The effect of breastfeeding. The Scientific World Journal 2012 (no pagination).
- Lawlor, D.A., Morton, S., Batty, G.D., Macintyre, S., Clark, H., Smith, G.D., 2007. Obstetrician-assessed maternal health at pregnancy predicts offspring future health. Plos One 2:e666.
- Leach, L.S., Poyser, C., Fairweather-Schmidt, K., 2017. Maternal perinatal anxiety: A review of prevalence and correlates. Clinical Psychologist 21:Apr-19.
- Lehti, V., Sourander, A., Polo-Kantola, P., Sillanmaki, L., Tamminen, T., Kumpulainen, K., 2013. Association between childhood psychosocial factors and induced abortion. European Journal of Obstetrics, Gynecology, & Reproductive Biology 166:190-5.
- Lessen, R., Crivelli-Kovach, A., 2007. Prediction of initiation and duration of breast-feeding for neonates admitted to the neonatal intensive care unit. Journal of Perinatal & Neonatal Nursing 21:256-66.
- Lewkowitz, A.K., Raghuraman, N., López, J.D., Macones, G.A. and Cahill, A.G.,, 2019. Infant Feeding Practices and Perceived Optimal Breastfeeding Interventions among Low-Income Women Delivering at a Baby-Friendly Hospital. American Journal of Perinatology 36:669-77.
- Li, Y., Quigley, M.A., Dattani, N., Gray, R., Jayaweera, H., Kurinczuk, J.J., Macfarlane, A., Hollowell, J., 2018. The contribution of gestational age, area deprivation and mother's country of birth to ethnic variations in infant mortality in England and Wales: A national cohort study using routinely collected data. PLoS One 13 (4) (no pagination).
- Lindgren, K., 2001. Relationships among maternal-fetal attachment, prenatal depression, and health practices in pregnancy. Research in Nursing & Health 24:203-17.
- Lindstad Lovasmoen, E.M., Nyland Bjorgo, M., Lukasse, M., Schei, B., Henriksen, L., 2018. Women's preference for caesarean section and the actual mode of delivery Comparing five sites in Norway. Sexual and Reproductive Healthcare 16:206-12.
- Logan, C., Zittel, T., Striebel, S., Reister, F., Brenner, H., Rothenbacher, D., Genuneit, J., 2016. Changing Societal and Lifestyle Factors and Breastfeeding Patterns Over Time. Pediatrics 137:01-Oct.
- Loomans, E.M., van Dijk, A.E., Vrijkotte, T.G., van Eijsden, M., Stronks, K., Gemke, R.J., Van den Bergh, B.R., 2013. Psychosocial stress during pregnancy is related to adverse birth outcomes: results from a large multi-ethnic community-based birth cohort. European Journal of Public Health 23:485-91.
- MacFarlane, A., Mugford, M., 2000. Birth Counts: statistics on pregnancy and childbirth. the Stationary Office. London. Madden, D., 2014. The relationship between low birth weight and socioeconomic status in Ireland. Journal of Biosocial Science 46:248-65.

- Makara-Studzinska, M., Morylowska-Topolska, J., Sygit, K., Sygit, M., Gozdziewska, M., 2013. Socio-demographical and psychosocial determinants of anxiety symptoms in a population of pregnant women in the regions of central and eastern Poland. Annals of Agricultural and Environmental Medicine 20:195-202.
- Manganaro, R., Marseglia, L., Mamì, C., Paolata, A., Gargano, R., Mondello, M., Puliafito, A., Gemelli, M., 2009. Effects of hospital policies and practices on initiation and duration of breastfeeding. Child: Care, Health & Development 35:106-11
- Manios, Y., Grammatikaki, E., Kondaki, K., Ioannou, E., Anastasiadou, A., Birbilis, M., 2009. The effect of maternal obesity on initiation and duration of breast-feeding in Greece: the GENESIS study. Public Health Nutrition 12:517-24.
- Marcus, S.M., Flynn, H.A., Blow, F.C., Barry, K.L., 2003. Depressive symptoms among pregnant women screened in obstetrics settings. Journal of Women's Health (15409996) 12:373-80.
- Marin-Morales, D., Monge, F.J., Penacoba-Puente, C., 2014. Personality, depressive symptoms during pregnancy and their influence on postnatal depression in Spanish pregnant Spanish women. Anales de Psicologia 30:908-15.
- Martini, J., Petzoldt, J., Einsle, F., Beesdo-Baum, K., Höfler, M., Wittchen, H.-U., 2015. Risk factors and course patterns of anxiety and depressive disorders during pregnancy and after delivery: A prospective-longitudinal study. Journal of Affective Disorders 175:385-95.
- Matteo, B., Miriam, I., Giulia, B., Salvatore, C., Anita, C., Lorenza, D., Diego, M., Paola, P., Michela, R., et al., 2012.Determinants of ante-partum depression: a multicenter study. Social Psychiatry & Psychiatric Epidemiology 47:1959-65.
- McCall-Hosenfeld, J.S., Phiri, K., Schaefer, E., Zhu, J., Kjerulff, K., 2016. Trajectories of Depressive Symptoms Throughout the Peri- and Postpartum Period: Results from the First Baby Study. Journal of Women's Health (15409996) 25:1112-21.
- McEachan, R.R.C., Prady, S.L., Smith, G., Fairley, L., Cabieses, B., Gidlow, C., Wright, J., Dadvand, P., van Gent, D., et al., 2016. The association between green space and depressive symptoms in pregnant women: moderating roles of socioeconomic status and physical activity. Journal of Epidemiology & Community Health 70:253-59.
- McMillan, B., Conner, M., Woolridge, M., Dyson, L., Green, J., Renfrew, M., Bharj, K., Clarke, G., 2008. Predicting breastfeeding in women living in areas of economic hardship: explanatory role of the theory of planned behaviour. Psychology & Health 23:767-88.
- McMillan, B., Green, J.M., Woolridge, M.W., Dyson, L., Renfrew, M.J., Clarke, G.P., 2009. Studying the infant feeding intentions of pregnant women experiencing material deprivation: methodology of the Looking at Infant Feeding Today (LIFT) study. Social Science & Medicine 68:845-49.
- Melchior, M., Chastang, J.-F., de Lauzon, B., Galera, C., Saurel-Cubizolles, M.-J., Larroque, B., 2012. Maternal depression, socioeconomic position, and temperament in early childhood: The EDEN mother-child cohort. Journal of Affective Disorders 137:165-69.
- Melchior, M., Chollet, A., Glangeaud-Freudenthal, N., Saurel-Cubizolles, M.J., Dufourg, M.N., van der Waerden, J., Sutter-Dallay, A.L., 2015. Tobacco and alcohol use in pregnancy in France: The role of migrant status. The nationally representative ELFE study. Addictive Behaviors 51:65-71.
- Melve, K.K., Skjaerven, R., 2003. Birthweight and perinatal mortality: Paradoxes, social class, and sibling dependencies. International Journal of Epidemiology 32:625-32.
- Mikiel-Kostyra, K., Mazur, J., Wojdan-Godek, E., 2005. Factors affecting exclusive breastfeeding in Poland: cross-sectional survey of population-based samples. Sozial- und Praventivmedizin 50:52-9.
- Mirabella, F., Michielin, P., Piacentini, D., Veltro, F., Barbano, G., Cattaneo, M., Cascavilla, I., Palumbo, G., Gigantesco, A., 2014. [Positive screening and risk factors of postpartum depression in women who attended antenatal courses]. Rivista di Psichiatria 49:253-64.
- Molyneaux, E., Pasupathy, D., Kenny, L.C., McCowan, L.M.E., North, R.A., Dekker, G.A., Walker, J.J., Baker, P.N., Poston, L., et al., 2016. Socio-economic status influences the relationship between obesity and antenatal depression: Data from a prospective cohort study. Journal of Affective Disorders 202:124-27.
- Morgen, C.S., Andersen, P.K., Mortensen, L.H., Howe, L.D., Rasmussen, M., Due, P., Sorensen, T.I.A., Andersen, A.M.N., 2017. Socioeconomic disparities in birth weight and body mass index during infancy through age 7 years: A study within the Danish National Birth Cohort. BMJ Open 7 (1) (no pagination).
- Morr, A.K., Broscheit, J., Blissing, S., Bernar, T., Dietl, J., 2007. Influence of socio-economic status on the utilization of epidural analgesia during labor. [German]. Zeitschrift fur Geburtshilfe und Neonatologie 211:23-26.
- Morylowska-Topolska, J., Makara-Studzinska, M., Kotarski, J., 2014. The influence of sociodemographic and medical variables on severity of anxiety and depressive symptoms during particular trimesters of pregnancy. Psychiatria Polska 48:173-86
- Nager, A., Johansson, L.M., Sundquist, K., 2005. Are sociodemographic factors and year of delivery associated with hospital admission for postpartum psychosis? A study of 500 000 first-time mothers. Acta Psychiatrica Scandinavica 112:47-53.
- Nagy, E., Molnar, P., Pal, A., Orvos, H., 2011. Prevalence rates and socioeconomic characteristics of post-partum depression in Hungary. Psychiatry Research 185:113-20.
- Nicotra, F., Molinari, C., Dozio, N., Castiglioni, M.T., Ibrahim, B., Zambon, A., Corrao, G., Scavini, M., 2015. Screening for gestational diabetes in the Lombardy region: A population-based study. Diabetes and Metabolism 41:319-25.
- Niela-Vilén, H., Melender, H.-L., Axelin, A., Löyttyniemi, E., Salanterä, S., 2016. Predictors of breastfeeding initiation and frequency for preterm infants in the NICU. MIDIRS Midwifery Digest 26:361-71.
- Northrup, T.F., Evans, P.W., Stotts, A.L., 2013. Depression Among Mothers of High-Risk Infants Discharged From a Neonatal Intensive Care Unit. MCN: American Journal of Maternal & Child Nursing 38:89.

  Northup, T.F. Evans, P.W. Stotts, A.L., 2013. Depression Among Mothers, MCN: The American Journal of Maternal Child
- Northup, T.F., Evans, P.W., Stotts, A.L., 2013. Depression Among Mothers. MCN: The American Journal of Maternal Child Nursing 38:89-94.
- Noy, A., Taubman Ben-Ari, O., Kuint, J., 2015. Well-Being and Personal Growth in Mothers of Full-Term and Pre-Term Singletons and Twins. Stress & Health: Journal of the International Society for the Investigation of Stress 31:365-72.
- O'Malley, E.G., Walsh, M.C., Reynolds, C.M.E., Kennelly, M., Sheehan, S.R., Turner, M.J., 2019. A cross-sectional study of maternal-fetal attachment and perceived stress at the first antenatal visit. Journal of Reproductive and Infant Psychology.
- Oakley, L.L., Henderson, J., Redshaw, M., Quigley, M.A., 2014. The role of support and other factors in early breastfeeding cessation: an analysis of data from a maternity survey in England. BMC Pregnancy and Childbirth 14:12.
- Odland, J.O., Nieboer, E., Romanova, N., Thomassen, Y., 2004. Elements in placenta and pregnancy outcome in arctic and subarctic areas. International Journal of Circumpolar Health 63:169-87.
- Oliveira, M., 2016. Aleitamento Materno: Estudo de Prevalência e Fatores Condicionantes nos Primeiros Seis Meses de Vida Pensar Enfermagem 20:Apr-15.
- Oliver, A., Torras, N., Martínez, L., 2003. Factors influencing duration of breast feeding in the Hospital de Sant Pau in Barcelona (Spain). Enfermeria Clinica 13:329-36.
- Orr, S.T., Blazer, D.G., James, S.A., Reiter, J.P., 2007. Depressive symptoms and indicators of maternal health status during pregnancy. Journal of Women's Health (15409996) 16:535-42.

- Papamarkou, M., Sarafis, P., Kaite, C.P., Malliarou, M., Tsounis, A., Niakas, D., 2017. Investigation of the association between quality of life and depressive symptoms during postpartum period: A correlational study. BMC Women's Health 17 (1) (no pagination).
- Patel, A.L., Schoeny, M.E., Hoban, R., Johnson, T.J., Bigger, H., Engstrom, J.L., Fleurant, E., Riley, B., Meier, P.P., 2019.

  Mediators of racial and ethnic disparity in mother's own milk feeding in very low birth weight infants. Pediatric Research 85:662-70.
- Pawlowski, B., Ulijaszek, S.J., 2011. Waist-to-hip ratio and woman's education level as predictors of breastfeeding duration. Collegium Antropologicum 35:313-8.
- Pechlivani, F., Vassilakou, T., Sarafidou, J., Zachou, T., Anastasiou, C.A., Sidossis, L.S., 2005. Prevalence and determinants of exclusive breastfeeding during hospital stay in the area of Athens, Greece. Acta Paediatrica, International Journal of Paediatrics 94:928-34.
- Pedersen, W., Samuelsen, S.O., Eskild, A., 2006. [Abortion among young women--the importance of family environment factors and social class]. Tidsskrift for Den Norske Laegeforening 126:1734-7.
- Peñuelas Carcavilla, M.C., Enjuto Gutiérrez, B., Cruz Argudo, J., Peñuelas Carcavilla, R., 2008. Prevalence of maternal breastfeeding in primary care and influence of social, sanitary and cultural factors. Metas de Enfermería 11:14-17.
- Peregrino, A.B., Watt, R.G., Heilmann, A., Jivraj, S., 2018. Breastfeeding practices in the United Kingdom: Is the neighbourhood context important? Maternal & Child Nutrition 14:01-Jan.
- Perng, W., Stuart, J., Rifas-Shiman, S.L., Rich-Edwards, J.W., Stuebe, A., Oken, E., 2015. Preterm birth and long-term maternal cardiovascular health. Annals of Epidemiology 25:40-45.
- Pertile, R., Pavanello, L., Soffiati, M., Manica, L., Piffer, S., 2018. Length of stay for childbirth in Trentino (North-East of Italy): the impact of maternal characteristics and organizational features of the maternity unit on the probability of early discharge of healthy, term infants. European Journal of Pediatrics 177:155-59.
- Petersen, I., Peltola, T., Kaski, S., Walters, K.R., Hardoon, S., 2018. Depression, depressive symptoms and treatments in women who have recently given birth: UK cohort study. BMJ Open 8 (10) (no pagination).
- Pintassilgo, S., Carvalho, H., 2017. Trends and consequences of the technocratic paradigm of childbirth in Portugal: A population-based analysis of birth conditions and social characteristics of parents. Sexual and Reproductive Healthcare 13:58-67.
- Pizzi, C., Cole, T.J., Richiardi, L., Dos-Santos-Silva, I., Corvalan, C., De Stavola, B., 2014. Prenatal influences on size, velocity and tempo of infant growth: Findings from three contemporary cohorts. PLoS One 9 (2) (no pagination).
- Plans, P., Alvarez, E., De Ory, F., Campins, M., Paya, T., Balfagon, P., Godoy, P., Cayla, J., Carreras, R., et al., 2014. Prevalence of antibody to bordetella pertussis in neonates and prevalence of recent pertussis infection in pregnant women in Catalonia (Spain) in 2003 and 2013. Pediatric Infectious Disease Journal 33:1114-18.
- Prady, S.L., Pickett, K.E., Croudace, T., Fairley, L., Bloor, K., Gilbody, S., Kiernan, K.E., Wright, J., 2013. Psychological Distress during Pregnancy in a Multi-Ethnic Community: Findings from the Born in Bradford Cohort Study. PLoS One 8 (4) (no pagination).
- Raikkonen, K., O'Reilly, J.R., Pesonen, A.K., Kajantie, E., Villa, P., Laivuori, H., Hamalainen, E., Seckl, J.R., Reynolds, R.M., 2014. Associations between maternal level of education and occupational status with placental glucocorticoid regeneration and sensitivity. Clinical Endocrinology 81:175-82.
- Raleigh, V., Hussey, D., Seccombe, I., Hallt, K., 2010. Ethnic and social inequalities in women's experience of maternity care in England: results of a national survey. Journal of the Royal Society of Medicine 103:188-98.
- Ratcliff, B.G., Sharapova, A., Suardi, F., Borel, F., 2015. Factors associated with antenatal depression and obstetric complications in immigrant women in Geneva. Midwifery 31:871-78.
- RCM, 2012. Evidence Based Guidelines for Midwifery-Led Care in Labour. Royal College of Midwives, London.
- RCM, 2017. Stepping up to Public Health: A new maternity model for women and families, midwives and maternity support workers. Royal College of Midwives, London.
- RCoOa, G., 2014. Healthy eating and vitamin supplements in pregnancy. Online: Royal College of Obstectrics and Gynaecology.
- Reading, R., Reynolds, S., 2001. Debt, social disadvantage and maternal depression. Social Science and Medicine 53:441-53. Redshaw, M., Henderson, J., 2013. From Antenatal to Postnatal Depression: Associated Factors and Mitigating Influences. Journal of Women's Health (15409996) 22:518-25.
- Reid, M., Scott, J.A., Shaker, I., 2004. Parental attitudes toward breastfeeding: their association with feeding outcome at hospital discharge. Birth: Issues in Perinatal Care 31:125-31.
- Reilly, R., Paranjothy, S., Fone, D.L., 2014. Adolescent pregnancy in the United Kingdom. Cherry, Andrew L [Ed]// Dillon, Mary E [Ed] (2014) International handbook of adolescent pregnancy: Medical, psychosocial, and public health responses (pp 643-659) xiv, 712 pp New York, NY, US: Springer Science + Business Media// US:643-59.
- Rendall, M., Aracil, E., Bagavos, C., Couet, C., DeRose, A., DiGiulio, P., Lappegard, T., Robert-Bobee, I., Ronsen, M., et al., 2010. Increasingly heterogeneous ages at first birth by education in Southern European and Anglo-American family-policy regimes: A seven-country comparison by birth cohort. Population Studies 64:209-27.
- Reverte Simó, M., Aguirre Fernández, M.I., Alvarez Diez, P., Barcos San Andrés, S., Milán Capaces, T., 2015. Breastfeeding. Factors associated with initiation, exclusivity and duration. Metas de Enfermería 18:69-75.
- Reynolds, C.M.E., Egan, B., McMahon, L., O'Malley, E.G., Sheehan, S.R., Turner, M.J., 2019. Maternal obesity trends in a large Irish university hospital. European Journal of Obstetrics and Gynecology and Reproductive Biology 238:95-99.
- Rezeberga, D., Lazdane, G., Donders, G.G.G., 2007. The impact of social factors on attendance at antenatal care services and the subsequent effect on mothers' health, measured during the years of economic transition in Latvia. European Clinics in Obstetrics and Gynaecology 3:47-51.
- Romero-Gutierrez, G., Duenas-de la Rosa, E.M., Regalado-Cedillo, C.A., Ponce-Ponce de Leon, A.L., 2010. [Prevalence of maternal sadness and its associated factors]. Ginecologia y Obstetricia de Mexico 78:53-7.
- Romero Hernández, M.E., Algaba Piña, S., Albar Marín, M.I., Núñez Ollero, E., Calero Barbe, C., Pérez Cabellero, I.M., 2003.

  Prevalence of breastfeeding and hospital practices in maternity wards in the city of Sevilla. Metas de Enfermería 6:18-23.
- Romero, M.E., Algaba, S., Albar, M.J., Núñez, E., Calero, C., Pérez, I.M., 2004. Influence of hospital practices on duration of breastfeeding. Enfermeria Clinica 14:194-202.
- Rouhani, P., Fleming, L.E., Frías, J., Martínez-Frías, M.L., Bermejo, E., Mendioroz, J., 2007. Pilot study of socioeconomic class, nutrition and birth defects in Spain. Maternal & Child Health Journal 11:403-05.
- Rowan, S., 2003. Implications of changes in the United Kingdom social and occupational classifications in 2001 on infant mortality statistics, Health Statistics Quarterly. Office of National Statistics, pp. 33-40.
- Roza, S.J.M.D., Lier, P.A.C.v.P.H.D., Jaddoe, V.W.V.M.D., Steegers, E.A.P.M.D., Moll, H.A.M.D., Mackenbach, J.P.M.D., Hofman, A.M.D., Verhulst, F.C.M.D., Tiemeier, H.M.D., 2008. Intrauterine Growth and Infant Temperamental Difficulties: The Generation R Study. Journal of the American Academy of Child and Adolescent Psychiatry 47:264.
- Rubertsson, C., Waldenstrom, U., Wickberg, B., 2003. Depressive mood in early pregnancy: Prevalence and women at risk in a national Swedish sample. Journal of Reproductive and Infant Psychology 21:113-23.

- Rubertsson, C., Waldenstrom, U., Wickberg, B., Radestad, I., Hildingsson, I., 2005a. Depressive mood in early pregnancy and postpartum: prevalence and women at risk in a national Swedish sample. Journal of Reproductive and Infant Psychology 23:155-66.
- Rubertsson, C., Wickberg, B., Gustavsson, P., Rådestad, I., 2005b. Depressive symptoms in early pregnancy, two months and one year postpartum-prevalence and psychosocial risk factors in a national Swedish sample. Archives of Women's Mental Health 8:97-104.
- Ruffin, S.D., Renaud, M., 2015. Prenatal education, significant other support and demographic determinants of breastfeeding within a rural community. Online Journal of Rural Nursing and Health Care 15:132-51.
- Ruiz-Ramos, M., Ivanez-Gimeno, L., Garcia Leon, F.J., 2012. Sociodemographic characteristics of induced abortions in Andalusia (Spain): Differences between native and foreign populations. [Spanish]. Gaceta Sanitaria 26:504-11.
- Sahrakorpi, N., Koivusalo, S., Eriksson, J., Kautiainen, H., Stach-Lempinen, B., Roine, R., 2017. Perceived Financial Satisfaction, Health Related Quality of Life and depressive Symptoms in Early Pregnancy. Maternal & Child Health Journal 21:1493-99.
- Sahrakorpi, N., Koivusalo, S.B., Stach-Lempinen, B., Eriksson, J.G., Kautiainen, H., Roine, R.P., 2017. The burden of pregnancy// heavier for the heaviest? The changes in health related quality of life (HRQoL) assessed by the 15D instrument during pregnancy and postpartum in different body mass index groups: A longitudinal survey. Acta Obstetricia et Gynecologica Scandinavica 96:352-58.
- Salehi, L., Tavafian, S., Salehi, F., 2009. Demographic features affecting on postpartum depression. Journal of Nursing & Midwifery 19:25-25.
- Saligheh, M., Rooney, R.M., McNamara, B., Kane, R.T., 2014. The relationship between postnatal depression, sociodemographic factors, level of partner support, and levels of physical activity. Frontiers in Psychology 5.
- Saurel-Cubizolles, M.J., Romito, P., Ancel, P.Y., Lelong, N., 2000. Unemployment and psychological distress one year after childbirth in France. Journal of Epidemiology & Community Health 54:185-91.
- Schytt, E., Hildingsson, I., 2011. Physical and emotional self-rated health among Swedish women and men during pregnancy and the first year of parenthood. Sexual & Reproductive Healthcare: official journal of the Swedish Association of Midwives 2:57-64.
- Segonds-Pichon, A., Daly, F.H., Morrison, J.J., Bury, G., Murphy, A.W., Kelleher, C.C., 2007. Socio-demographic, lifestyle and cross-generation predictors of self-rated health in mothers during pregnancy. Irish Medical Journal 100:suppl 7-12.
- Seguin, L., Potvin, L., St-Denis, M., Loiselle, J., 1999. Socio-environmental factors and postnatal depressive symptomatology a longitudinal study. Women & Health 29:57-71.
- Selo-Ojeme, D.O., Omosaiye, M., Battacharjee, P., Kadir, R.A., 2005. Risk factors for obstetric admissions to the intensive care unit in a tertiary hospital: a case-control study. Archives of Gynecology and Obstetrics 272:207-10.
- Sequi-Canet, J.M., Sala-Langa, M.J., Collar del Castillo, J.I., 2014. Perinatal factors affecting the detection of otoacoustic emissions in vaginally delivered, healthy newborns, during the first 48 hours of life. [Spanish]. Acta Otorrinolaringologica Espanola 65:01-Jul.
- Sharan, H., Kaplan, B., Weizer, N., Sulkes, J., Merlob, P., 2006. Early screening of postpartum depression using the Edinburgh Postnatal Depression Scale. International Journal of Risk and Safety in Medicine 18:213-18.
- Sheikh, M., Hantoushzadeh, S., Shariat, M., 2014. Maternal perception of decreased fetal movements from maternal and fetal perspectives, a cohort study. BMC Pregnancy & Childbirth 14:286.
- Shepherd, C.K., Power, K.G., Carter, H., 2000. Examining the correspondence of breastfeeding and bottle-feeding couples' infant feeding attitudes. Journal of Advanced Nursing 31:651-60.
- Shwartz, N., Shoahm-Vardi, I., Daoud, N., 2019. Postpartum depression among Arab and Jewish women in Israel: Ethnic inequalities and risk factors. Midwifery 70:54-63.
- Sidor, A., Kohler, H., Cierpka, M., 2018. [Impact of Socioeconomic Risk Exposure on Maternal Sensitivity, Stress and Family Functionality]. Praxis der Kinderpsychologie und Kinderpsychiatrie 67:257-73.
- Sihvo, S., Bajos, N., Ducot, B., Kaminski, M., 2003. Women's life cycle and abortion decision in unintended pregnancies.

  Journal of Epidemiology & Community Health 57:601-05.
- Simpson, D.A., Quigley, M.A., Kurinczuk, J.J., Carson, C., 2019. Twenty-five-year trends in breastfeeding initiation: The effects of sociodemographic changes in Great Britain, 1985-2010. PLoS One 14 (1) (no pagination).
- Skafida, V., 2009. The relative importance of social class and maternal education for breast-feeding initiation. Public Health Nutrition 12:2285-92.
- Smith, H.A., Hourihane, J.O.B., Kenny, L.C., Kiely, M., Murray, D.M., Leahy-Warren, P., 2015. Early life factors associated with the exclusivity and duration of breast feeding in an Irish birth cohort study. Midwifery 31:904-11.

  Soni, S., Guota, A., Jacobs, A.J., 2011. Exclusive breastfeeding rates in a multiethnic population at a community hospital.
- Journal of Reproductive Medicine for the Obstetrician and Gynecologist 56:195-98.

  Stepanikova, I., Kukla, L., 2017. Is Perceived Discrimination in Pregnancy Prospectively Linked to Postpartum Depression:
- Stepanikova, I., Kukla, L., 2017. Is Perceived Discrimination in Pregnancy Prospectively Linked to Postpartum Depression? Exploring the Role of Education. Maternal & Child Health Journal 21:1669-77.

  Stokholm, J., Schjorring, S., Pedersen, L., Bischoff, A.L., Folsgaard, N., Carson, C.G., Chawes, B.L.K., Bonnelykke, K., Molgaard,
- Stokholm, J., Schjorring, S., Pedersen, L., Bischoff, A.L., Folsgaard, N., Carson, C.G., Chawes, B.L.K., Bonnelykke, K., Molgaard, A., et al., 2013. Prevalence and predictors of antibiotic administration during pregnancy and birth. PLoS One 8 (12) (no pagination).
- Strandqvist, A., Falhammar, H., Lichtenstein, P., Hirschberg, A.L., Wedell, A., Norrby, C., Nordenskjold, A., Frisen, L., Nordenstrom, A., 2014. Suboptimal psychosocial outcomes in patients with congenital adrenal hyperplasia: Epidemiological studies in a nonbiased national cohort in Sweden. Journal of Clinical Endocrinology and Metabolism 99:1425-32.
- Suchomlinov, A., Tutkuviene, J., 2016. FACTORS ASSOCIATED WITH CHILDREN'S HEIGHT AND BODY MASS INDEX IN LITHUANIA, 1990-2008. Journal of Biosocial Science 48:502-29.
- Sumilo, D., Kurinczuk, J.J., Redshaw, M.E., Gray, R., 2012. Prevalence and impact of disability in women who had recently given birth in the UK. BMC Pregnancy & Childbirth 12:31-31.
- Sylven, S.M., Thomopoulos, T.P., Kollia, N., Jonsson, M., Skalkidou, A., 2017. Correlates of postpartum depression in first time mothers without previous psychiatric contact. European Psychiatry 40:04-Dec.
- Szerafin, L., Jako, J., 2010. [Anemia in pregnancy: characteristics in Szabolcs-Szatmar-Bereg County, Hungary]. Orvosi Hetilap 151:1347-52.
- Tammentie, T., Tarkka, M.T., Astedt-Kurki, P., Paavilainen, E., 2002. Sociodemographic factors of families related to postnatal depressive symptoms of mothers. International Journal of Nursing Practice 8:240-46.
  Tanz, L.J., Stuart, J.J., Rich-Edwards, J.W., James-Todd, T.M., Williams, P.L., Rimm, E.B., Missmer, S.A., 2019. Preterm Delivery
- Tanz, L.J., Stuart, J.J., Rich-Edwards, J.W., James-Todd, T.M., Williams, P.L., Rimm, E.B., Missmer, S.A., 2019. Preterm Delivery and Maternal Cardiovascular Disease Risk Factors: The Nurses' Health Study II. Journal of Women's Health (15409996) 28:677-85.
- Tappin, D.M., Mackenzie, J.M., Brown, A.J., Girdwood, R.W.A., Britten, J., Broadfoot, M., Warren, J., 2001. Breastfeeding rates are increasing in Scotland. Health Bulletin 59:102-13.
- Tata, L.J., 2012. Impact of sociodeprivation on maternal perinatal mental illnesses presenting to UK general practice. British Journal of General Practice 62:524-25.

- Tavoulari, E.-F., Benetou, V., Vlastarakos, P.V., Andriopoulou, E., Kreatsas, G., Linos, A., 2015. Factors affecting breast-feeding initiation in Greece: What is important? Midwifery 31:323-31.
- Tavoulari, E.F., Benetou, V., Vlastarakos, P.V., Kreatsas, G., Linos, A., 2015. Immigrant status as important determinant of breastfeeding practice in southern Europe. Central European Journal of Public Health 23:39-44.
- Thio, I.M., 2004. Resilience against stress and depression in the postpartum period. Dissertation Abstracts International: Section B: The Sciences and Engineering 65:454.
- Thulier, D., Mercer, J., 2009. Variables associated with breastfeeding duration. JOGNN: Journal of Obstetric, Gynecologic & Neonatal Nursing 38:259-68.
- Tonei, V., 2019. Mother's mental health after childbirth: Does the delivery method matter? Journal of Health Economics 63:182-96.
- Turton, P., Evans, C., Hughes, P., 2009. Long-term psychosocial sequelae of stillbirth: phase II of a nested case-control cohort study. Archives of Women's Mental Health 12:35-41.
- Turton, P., Hughes, P., Bolton, H., Sedgwick, P., 1999. Incidence and demographic correlates of eating disorder symptoms in a pregnant population. International Journal of Eating Disorders 26:448-52.
- Tuschy, B., Berlit, S., Stutzer, P., Lis, S., Schmahl, C., Baumgartner, U., Sutterlin, M., 2018. Evaluation of psychosocial and biological parameters in women seeking for a caesarean section and women who are aiming for vaginal delivery: a cross-sectional study. Archives of Gynecology and Obstetrics 297:897-905.
- Uguz, F., Akman, C., Sahingoz, M., Kaya, N., Kucur, R., 2009. One year follow-up of post-partum-onset depression: The role of depressive symptom severity and personality disorders. Journal of Psychosomatic Obstetrics and Gynecology 30:141-45.
- Vaisanen, H., 2015. The association between education and induced abortion for three cohorts of adults in Finland. Population Studies 69:373-88.
- Väisänen, H., 2016. EDUCATIONAL INEQUALITIES IN REPEAT ABORTION: A LONGITUDINAL REGISTER STUDY IN FINLAND 1975-2010. Journal of Biosocial Science 48:820-32.
- Valdrez, K., Alves, E., Coelho, T., Silva, S., 2014. Prevalence of use of preimplantation genetic diagnosis in unidade clinica de paramiloidose from centro hospitalar do porto. Acta Medica Portuguesa 27:710-16.
- Valeur-Jensen, A.K., Pedersen, C.B., Westergaard, I.P., Jensen, I.P., Lebech, M., Andersen, P.K., Aaby, P., Pedersen, B.N., Melbye, M., et al., 1999. Risk factors for parvovirus B19 infection in pregnancy. JAMA: Journal of the American Medical Association 281:1099-105.
- van der Waerden, J., Galéra, C., Saurel-Cubizolles, M.J., Sutter-Dallay, A.L., Melchior, M., 2015. Predictors of persistent maternal depression trajectories in early childhood: results from the EDEN mother-child cohort study in France. Psychological Medicine 45:1999-2012.
- Van Kerschaver, E., 2013. Universal neonatal hearing screening in Flanders reveals socio-demographic risk factors for hearing impairment. B-Ent:03-Aug.
- Van Kerschaver, E., Boudewyns, A.N., Declau, F., Van de Heyning, P.H., Wuyts, F.L., 2013. Socio-demographic determinants of hearing impairment studied in 103835 term babies. European Journal of Public Health 23:55-60.
- Van Winckel, M., Van De Keere, N., Deblaere, S., Van Put, V., Robberecht, E., 2000. Breastfeeding in Gent, Belgium. A cohort study on breastfeeding rate and duration. Advances in Experimental Medicine & Biology 478:431-2.
- Vassilaki, M., Chatzi, L., Bagkeris, E., Papadopoulou, E., Karachaliou, M., Koutis, A., Philalithis, A., Kogevinas, M., 2014.

  Smoking and caesarean deliveries: Major negative predictors for breastfeeding in the mother-child cohort in Crete,
  Greece (Rhea study). Maternal and Child Nutrition 10:335-46.
- Vernon, M.M., Young-Hyman, D., Looney, S.W., 2010. Maternal stress, physical activity, and body mass index during new mothers' first year postpartum. Women and Health 50:544-62.
- Vessiere-Varigny, M., Garlantezec, R., Gremmo-Feger, G., Collet, M., Sizun, J., 2010. Breastfeeding in a population of preterm infants: A prospective study in a university-affiliated hospital. [French]. Archives de Pediatrie 17:1416-24.
- Victora, C.G., De Onis, M., Garza, C., Cole, T., Frongillo, E.A., Cameron, N., Shekar, M., Yip, R., Bhatnagar, S., et al., 2000. Growth patterns of breastfed infants in seven countries. Acta Paediatrica, International Journal of Paediatrics 89:215-22.
- Vigoureux, S., Blondel, B., Ringa, V., Saurel-Cubizolles, M.-J., 2016. Who are the Women Who Work in Their Last Month of Pregnancy? Social and Occupational Characteristics and Birth Outcomes of Women Working Until the Last Month of Pregnancy in France. Maternal & Child Health Journal 20:1774-79.
- Viguera, A.C., Tondo, L., Koukopoulos, A.E., Reginaldi, D., Lepri, B., Baldessarini, R.J., 2011. Episdes of mood disorders in 2,252 pregnancies and postpartum periods. American Journal of Psychiatry 168:1179-85.
- von der Lippe, E., Brettschneider, A.K., Gutsche, J., Poethko-Muller, C., 2014. Factors influencing the prevalence and duration of breastfeeding in Germany: results of the KiGGS study: first follow up (KiGGS Wave 1). [German]. Bundesgesundheitsblatt, Gesundheitsforschung, Gesundheitsschutz 57:849-59.
- Voskaridou, E., Ladis, V., Kattamis, A., Hassapopoulou, E., Economou, M., Kourakli, A., Maragkos, K., Kontogianni, K., Lafioniatis, S., et al., 2012. A national registry of haemoglobinopathies in Greece: deducted demographics, trends in mortality and affected births. Annals of Hematology 91:1451-8.
- mortality and affected pirths. Affiais of Hematology 91:1491-8.

  Waldenstrom, U., Chattingjus, S., Norman, M., Schytt, E., 2015. Advanced Maternal Age and Stillbirth Risk in Nulliparous and Parous Women. Obstetrics and Gynecology 126:355-62.
- Wallby, T., Hjern, A., 2009. Region of birth, income and breastfeeding in a Swedish county. Acta Paediatrica 98:1799-804. Wang, L., Wu, T., Anderson, J.L., Florence, J.E., 2011. Prevalence and Risk Factors of Maternal Depression During the First Three Years of Child Rearing. Journal of Women's Health (15409996) 20:711-18.
- Ward, M., Sheridan, A., Howell, F., Hegarty, I., O'Farrell, A., 2004. Infant feeding: Factors affecting initiation, exclusivity and duration. Irish Medical Journal 97:197-99.
- Weisman, O., Granat, A., Gilboa-schechtman, E., Singer, M., Gordon, I., Azulay, H., Kuint, J., Feldman, R., 2010. The experience of labor, maternal perception of the infant, and the mother's postpartum mood in a low-risk community cohort. Archives of Women's Mental Health 13:505.
- Weiss, B.D., Sheehan, C.P., Gushwa, L.L., 2009. Is low literacy a risk factor for symptoms of depression in postpartum women? Journal of Reproductive Medicine 54:563-8.
- Wenz-Gross, M., Weinreb, L., Upshur, C., 2016. Screening for Post-traumatic Stress Disorder in Prenatal Care: Prevalence and Characteristics in a Low-Income Population. Maternal & Child Health Journal 20:1995-2002.
- Westdahl, C., Milan, S., Magriples, U., Kershaw, T.S., Rising, S.S., Ickovics, J.R., Westdahl, C., Milan, S., Magriples, U., et al., 2007. Social support and social conflict as predictors of prenatal depression. Obstetrics & Gynecology 110:134-40.
- Winkvist, A., Brantsaeter, A.L., Brandhagen, M., Haugen, M., Meltzer, H.M., Lissner, L., 2015. Maternal prepregnant body mass index and gestational weight gain are associated with initiation and duration of breastfeeding among Norwegian mothers. Journal of Nutrition 145:1263-70.
- Wujcicka, W., Gaj, Z., Wilczynski, J., Sobala, W., Spiewak, E., Nowakowska, D., 2014. Impact of socioeconomic risk factors or the seroprevalence of cytomegalovirus infections in a cohort of pregnant Polish women between 2010 and 2011. European Journal of Clinical Microbiology and Infectious Diseases 33:1951-58.

Yucesoy, G., Ozkan, S., Yildiz, M., Cakiroglu, Y., Bodur, H., 2011. Postpartum depression: Prevalence and contributing risk
factors. Turkiye Klinikleri Jinekoloji Obstetrik 21:06-Dec.

- Zachariassen, G., Faerk, J., Grytter, C., Esberg, B.H., Juvonen, P., Halken, S., 2010. Factors associated with successful establishment of breastfeeding in very preterm infants. Acta Paediatrica, International Journal of Paediatrics 99:1000-04.
- Zadzinska, E., Sitek, A., Rosset, I., 2016. Relationship between pre-natal factors, the perinatal environment, motor development in the first year of life and the timing of first deciduous tooth emergence. Annals of Human Biology 43:25-33.
- Zakarija-Grković, I., Šegvić, O., Vučković Vukušić, A., Lozančić, T., Božinović, T., Cuže, A., Burmaz, T., 2016. Predictors of suboptimal breastfeeding: an opportunity for public health interventions. European Journal of Public Health 26:282-89.
- Zeitlin, J., Gwanfogbe, C.D., Delmas, D., Pilkington, H., Jarreau, P.H., Chabernaud, J.L., Breart, G., Papiernik, E., 2008. Risk factors for not delivering in a level III unit before 32 weeks of gestation: Results from a population-based study in Paris and surrounding districts in 2003. Paediatric and Perinatal Epidemiology 22:126-35.
- Zielinska, M.A., Hamulka, J., 2018. Reasons for non-exclusive breast-feeding in the first 6 months. Pediatrics International 60:276-81.
- Zur, M., Shmuel, B.S., Bilenko, N., Hadar, A., Bulotin, A., Sheiner, E., 2004. [Breastfeeding patterns according to ethnic origin in two Well Child-Care Clinics in Beer Sheva and Ofakim]. Harefuah 143:475-8, 551.
- Πέτρος, Γ., Ελισάβετ, Φ., Ευγενία, Τ., Ολυμπία, Κ., Αγγελική, Μ., Ειρήνη, Β., Μάμας, Θ., 2018. Η επίδραση της κατάθλιψης στις συνήθειες ύπνου των εγκύων. Rostrum of Asclepius / Vima tou Asklipiou 17:314-32.

# The paper is not a primary observational study (includes systematic reviews) (n=67)

Abayomi, J., Wood, L., Spelman, S., Morrison, G., Purewal, T., 2013. The multidisciplinary management of type 2 and gestational diabetes in pregnancy. British Journal of Midwifery 21:236-42.

Abu-Saad, K., Fraser, D., 2010. Maternal nutrition and birth outcomes. Epidemiologic Reviews 32: May-25.

Ahlberg, N., Vangen, S., 2005. [Pregnancy and birth in multicultural Norway]. Tidsskrift for Den Norske Laegeforening 125:586-8.

Albu, A., Anca, A., Horhoianu, V., Horhoianu, I., 2014. Predictive factors for intrauterine growth restriction. Journal of Medicine and Life 7:165.

Alves, E., Correia, S., Barros, H., Azevedo, A., Alves, E., Correia, S., Barros, H., Azevedo, A., 2012. Prevalence of self-reported cardiovascular risk factors in Portuguese women: a survey after delivery. International Journal of Public Health 57:837-47

Amjad, S., Voaklander, D., Ospina, M.B., MacDonald, I., Chandra, S., Chambers, T., Osornio-Vargas, A., 2019. Social determinants of health and adverse maternal and birth outcomes in adolescent pregnancies: A systematic review and meta-analysis. Paediatric & Perinatal Epidemiology 33:88-99.

Anonymous, 2002. Deprivation blamed for low birth weight babies. The practising midwife 5:7.

Anonymous, 2006. Obstetric fistula. Nursing times 102:27.

Appiah-Sakyi, K., Konje, J.C., 2015. Prevention of preterm labour. Obstetrics, Gynaecology and Reproductive Medicine 25:255-60.

Appiah-Sakyi, K., Shaikh, H., Abid, H., 2017. Preventing preterm labour, our current understanding. Obstetrics and Gynaecology Forum 27:Dec-19.

Arai, L., 2007. Peer and neighbourhood influences on teenage pregnancy and fertility: qualitative findings from research in English communities. Health & Place 13:87-98.

Arntzen, A., Nybo Andersen, A.M., 2004. Social determinants for infant mortality in the Nordic countries, 1980-2001. Scandinavian Journal of Public Health 32:381-89.

Artieta-Pinedo, I., Paz-Pascual, C., Grandes, G., Remiro-Fernandezdegamboa, G., Odriozola-Hermosilla, I., Bacigalupe, A., Payo, J., 2010. The Benefits of Antenatal Education for the Childbirth Process in Spain. Nursing Research 59:194.

Aylward, G.P., 2010. Methodological considerations in neurodevelopmental outcome studies of infants born prematurely. Neurodevelopmental Outcomes of Preterm Birth: From Childhood to Adult Life:164-75.

Azria, E., Stewart, Z., Gonthier, C., Estellat, C., Deneux-Tharaux, C., 2015. Social inequalities in maternal health. [French]. Gynecologie Obstetrique et Fertilite 43:676-82.

Barona-Vilar, C., Escribá-Agüir, V., Ferrero-Gandía, R., 2009. A qualitative approach to social support and breast-feeding decisions. Midwifery 25:187-94.

Blumenshipe P. Fgerter S. Barclay, C.L. Cubbin, C. Brayeman, P.A. 2010. Socioeconomic Disparities in Adverse Birth.

Blumenshine, P., Egerter, S., Barclay, C.J., Cubbin, C., Braveman, P.A., 2010. Socioeconomic Disparities in Adverse Birth Outcomes: A Systematic Review. American Journal of Preventive Medicine 39:263-72.

Bonde, J.P.E., Jørgensen, K.T., Bonzini, M., Palmer, K.T., 2013. Risk of miscarriage and occupational activity: a systematic review and meta-analysis regarding shift work, working hours, lifting, standing and physical workload. Scandinavian journal of work, environment & health 39:325.

Bonzini, M., Coggon, D., Palmer, K.T., 2007. Risk of prematurity, low birthweight and pre-eclampsia in relation to working hours and physical activities: a systematic review. Occupational and Environmental Medicine 64:228-43.

Boskabadi, H., Zakerihamidi, M., 2019. Evaluation of Maternal Risk Factors, Delivery, and Neonatal Outcomes of Premature Rupture of Membrane: A Systematic Review Study. Journal of Pediatrics Review 7:77-87.

Brüggmann, D., Wagner, C., Klingelhöfer, D., Schöffel, N., Bendels, M., Louwen, F., Jaque, J., Groneberg, D., 2017. Maternal depression research: socioeconomic analysis and density-equalizing mapping of the global research architecture. Archives of Women's Mental Health 20:25-37.

Cai, C., Vandermeer, B., Khurana, R., Nerenberg, K., Featherstone, R., Sebastianski, M., Davenport, M.H., 2019a. The impact of occupational activities during pregnancy on pregnancy outcomes: a systematic review and meta-analysis. American Journal of Obstetrics and Gynecology.

Cai, C., Vandermeer, B., Khurana, R., Nerenberg, K., Featherstone, R., Sebastianski, M., Davenport, M.H., 2019b. The impact of occupational shift work and working hours during pregnancy on health outcomes: a systematic review and metaanalysis. American Journal of Obstetrics and Gynecology.

Campbell, E.E., Seabrook, J.A., 2016. The Influence of Socioeconomic Status on Adverse Birth Outcomes. Canadian Journal of Midwifery Research & Practice 15:Oct-20.

Carroll, P., 2011. Legally Induced Abortion: The Demographic Profile and Hazards to the Health of Women. Studies on Ethno-Medicine 5:01-Oct.

Chircor, L., Mehedinti, R., Hincu, M., 2009. Risk factors related to omphalocele and gastroschisis. Romanian Journal of Morphology and Embryology 50:645-49.

Collison D. Dev. C. Hangab, G. Stevenson, L. 2007. Income inequality and child mortality in wealthy nations. Journal

Collison, D., Dey, C., Hannah, G., Stevenson, L., 2007. Income inequality and child mortality in wealthy nations. Journal of Public Health 29:114-17.

Connolly, G., Shuhai, Z.M., McKenna, P., Geary, M., 2005. Birth-weight trends in primiparous women in the twentieth century. Irish Medical Journal 98:6-7.

Coxon, K., Sandall, J., Fulop, N.J., 2014. To what extent are women free to choose where to give birth? How discourses of risk, blame and responsibility influence birth place decisions. Health, Risk & Society 16:51-67.

Currie, J., 2011. Inequalities at birth: Some causes and consequences. Perspektiven der Wirtschaftspolitik 12:42-65.

- de Bernabé, J.V., Soriano, T., Albaladejo, R., Juarranz, M., Calle, M.a.E., Martínez, D., Domínguez-Rojas, V., 2004. Risk factors for low birth weight: a review. European Journal of Obstetrics & Gynecology and Reproductive Biology 116:3-15.
- de Graaf, J.P., Steegers, E.A., Bonsel, G.J., 2013. Inequalities in perinatal and maternal health. Current Opinion in Obstetrics and Gynecology 25:98-108.
- Donkin, A., Marmot, M., 2018. Health inequalities and the importance of action on perinatal risk factors. Leach, Penelope [Ed] (2018) Transforming infant wellbeing: Research, policy and practice for the first 1001 critical days (pp 69-71) xxii, 284 pp New York, NY, US: Routledge/Taylor & Francis Group// US:69-71.
- Drife, J.O., 1993. Maternal" near miss" reports? BMJ: British Medical Journal 307:1087.
- Ek, M., Stjernholm, Y.V., Günther, A., Hällsjö-Sander, C., Herman-Jacobsen, P., 2016. Reumatisk hjärtsjukdom bakom livshotande hjärtsvikt hos gravid. Lakartidningen 113:984.
- Ferrer Serret, L., Solsona Pairo, M., 2018. The place of abortion in the pregnancy decision-making process in young adult women in Catalonia, Spain. Sociology of Health & Illness 40:1087-103.
- Flenady, V., Koopmans, L., Middleton, P., Frøen, J.F., Smith, G.C., Gibbons, K., Coory, M., Gordon, A., Ellwood, D., et al., 2011. Major risk factors for stillbirth in high-income countries: a systematic review and meta-analysis. The Lancet 377:1331-
- Gardosi, J., Francis, A., 2010. Social deprivation, smoking and maternal characteristics as risk factors for small-for-gestational age birthweight. Archives of Disease in Childhood-Fetal and Neonatal Edition 95:Fa96-Fa96.
- Goldenberg, R.L., Culhane, J.F., lams, J.D., Romero, R., 2008. Epidemiology and causes of preterm birth. The Lancet 371:75-84.
- Healey, C., Morriss, R., Henshaw, C., Wadoo, O., Sajjad, A., Scholefield, H., Kinderman, P., 2013. Self-harm in postpartum depression and referrals to a perinatal mental health team: an audit study. Archives of Women's Mental Health 16:327
- Hobel, C., Culhane, J., 2003. Role of psychosocial and nutritional stress on poor pregnancy outcome. The Journal of Nutrition 133:1709S-17S.
- Hollowell, J., Kurinczuk, J.J., Brocklehurst, P., Gray, R., 2011. Social and ethnic inequalities in infant mortality: a perspective from the United Kingdom, Seminars in Perinatology. Elsevier, pp. 240-44.
- Johnson, C., Jones, S., Paranjothy, S., Wales, N., 2014. Low Birth Weight. Public Health Wales.
- Jorgensen, T., Mortensen, L.H., Andersen, A.-M.N., 2008. Social inequality in fetal and perinatal mortality in the Nordic countries. Scandinavian Journal of Public Health 36:635-49.
- Kim, D., Saada, A., 2013. The social determinants of infant mortality and birth outcomes in Western developed nations: a cross-country systematic review. International Journal of Environmental Research and Public Health 10:2296-335.
- Kingdon, C., Roberts, D., Turner, M.A., Storey, C., Crossland, N., Finlayson, K.W., Downe, S., 2019. Inequalities and stillbirth in the UK: a meta-narrative review. BMJ open 9:e029672.
- Knight, M., Kurinczuk, J.J., Tuffnell, D., Brocklehurst, P., 2005. The UK obstetric surveillance system for raredisorders of pregnancy. BJOG: An International Journal of Obstetrics & Gynaecology 112:263-65.
- Kramer, M.R., Hogue, C.R., 2009. What causes racial disparities in very preterm birth? A biosocial perspective. Epidemiologic Reviews 31:84-98.
- Kramer, M.S., Seguin, L., Lydon, J., Goulet, L., 2000. Socio-economic disparities in pregnancy outcome: why do the poor fare so poorly? Paediatric and perinatal epidemiology 14:194-210.
- Lancaster, C.A., Gold, K.J., Flynn, H.A., Yoo, H., Marcus, S.M., Davis, M.M., Lancaster, C.A., Gold, K.J., Flynn, H.A., et al., 2010. Risk factors for depressive symptoms during pregnancy: a systematic review. American Journal of Obstetrics & Gynecology 202:May-14.
- Lusk, S.L., Somers, C.A., 2000. Working conditions and adverse pregnancy outcomes. Aaohn Journal 48:414-17. Macfarlane, A.J., 2004. Social class and elective caesareans in the NHS: Analysis is not really about social class. BMJ 329:291.
- Macintyre, S., Maciver, S., Sooman, A., 1993. Area, class and health: should we be focusing on places or people? Journal of Social Policy 22:213-34.
- Maher, J., Macfarlane, A., 2004. Trends in live births and birthweight by social class, marital status and mother's age, 1976-2000, Health Statistics Quarterly. Office of National Statistics, London, pp. 34-43.
- Maness, S.B., Buhi, E.R., 2016. Associations Between Social Determinants of Health and Pregnancy Among Young People: A Systematic Review of Research Published During the Past 25 Years. Public Health Reports 131:86-99.
- McCowan, L., Horgan, R.P., 2009. Risk factors for small for gestational age infants. Best Practice & Research Clinical Obstetrics & Gynaecology 23:779-93.
- Metcalfe, A., Lail, P., Ghali, W.A., Sauve, R.S., 2011. The association between neighbourhoods and adverse birth outcomes: A systematic review and meta-analysis of multi-level studies. Paediatric and Perinatal Epidemiology 25:236-45.

  Milligan, R.A., Pugh, L.C., Bronner, Y.L., Spatz, D.L., Brown, L.P., 2000. Breastfeeding duration among low income women.
- Journal of Midwifery and Women's Health 45:246-52.

  Mortensen, L.H., Diderichsen, F., Davey Smith, G., Nybo Andersen, A.M., 2009. Time is on whose side? Time trends in the
- Mortensen, E.H., Diderichsen, F., Davey Smith, G., Nybo Andersen, A.M., 2009. Time is on whose side? Time trends in the association between maternal social disadvantage and offspring fetal growth. A study of 1 409 339 births in Denmark, 1981-2004. Journal of Epidemiology and Community Health 63:281-85.
- Moser, K., 2009. Gestation-specific infant mortality by social and biological factors among babies born in Enland and Wales in 2006, Health statistics quarterly Office for National Statistics, pp. 78-87.
- Mozurkewich, E.L., Luke, B., Avni, M., Wolf, F.M., 2000. Working conditions and adverse pregnancy outcome: a metaanalysis. Obstetrics & Gynecology 95:623-35.
- Palmer, K.T., Bonzini, M., Harris, E.C., Linaker, C., Bonde, J.P., 2013. Work activities and risk of prematurity, low birth weight and pre-eclampsia: an updated review with meta-analysis. Occupational and Environmental Medicine 70:213-22.
- Puthussery, S., 2016. Perinatal outcomes among migrant mothers in the United Kingdom: is it a matter of biology, behaviour, policy, social determinants or access to health care? Best Practice & Research Clinical Obstetrics & Gynaecology 32:39-49
- Ruiz, M., Goldblatt, P., Morrison, J., Kukla, L., Švancara, J., Riitta-Järvelin, M., Taanila, A., Saurel-Cubizolles, M.-J., Lioret, S., et al., 2015. Mother's education and the risk of preterm and small for gestational age birth: a DRIVERS meta-analysis of 12 European cohorts. Journal of Epidemiology & Community Health 69:826-33.
- Sahu, P., Srivastav, U.R., Jain, M., 2015. Occupational predictors of low birth weight: A systematic review of literature. Indian Journal of Health & Wellbeing 6.
- Salihu, H., Myers, J., August, E., 2012. Pregnancy in the workplace. Occupational Medicine 62:88-97.
- Sarki, M., Parlesak, A., Robertson, A., 2019. Comparison of national cross-sectional breast-feeding surveys by maternal education in Europe (2006-2016). Public Health Nutrition 22:848-61.
- Saugstad, L.F., 1999. Optimality of the birth population reduces learning and behaviour disorders and sudden infant death after the first month. Acta Paediatrica, International Journal of Paediatrics, Supplement 88:Sep-28.
- Shah, P.S., Births, K.S.G.o.D.o.P.L.B., 2010. Paternal factors and low birthweight, preterm, and small for gestational age births: a systematic review. American Journal of Obstetrics and Gynecology 202:103-23.

mi Spencer	N., Bambang, S., Logan, S., Gill, L., 1999. Socioeconomic status and birth weight: comparison of an area-based easure with the Registrar General's social class. Journal of Epidemiology & Community Health 53:495-98. N., Logan, S., 2002. Social influences on birth weight. BMJ Publishing Group.
vo	A., Boccuzzo, G., Grandolfo, M.E., Buratta, V., Pediconi, M., Donati, S., Frova, L., Timperi, F., 1999. [Evolution of luntary interruption of pregnancy in Italy from its legalization until today]. Annali Dell'Istituto Superiore di Sanita 307-14.
Stocker,	LLJ, MacKlon, N.S., Cheong, Y.C., Bewley, S.J., 2014. Influence of shift work on early reproductive outcomes: a stematic review and meta-analysis. Obstetrics & Gynecology 124:99-110.
20	ric, M., Bojanic, V., Musovic, D., Milosevic, Z., Stojanovic, D., Visnjic, A., Vucic, M., Milosavljevic, I., Vidanovic, M.,  10. Maternal smoking during pregnancy and socioeconomic factors as predictors of low birth weight in term
Thomso	egnancies in Nis. [Croatian]. Vojnosanitetski Pregled 67:145-50. n, G., Delap, N.F., Balaam, MC., Van Lessen, L., 2017. Caring to make a difference with vulnerable women: the pact of targeted support on birth-related outcomes and experiences. Practising Midwife 20:6.
Tooth, L	, Mishra, G.D., 2015. Mother's education and adverse birth outcomes. BMJ Publishing Group Ltd. H., Ancel, P.Y., Jarreau, P.H., Goffinet, F., 2015. Epidemiology of preterm birth: Prevalence, recent trends, short- and
Van Beu de	ng-term outcomes. [French]. Journal de Gynecologie Obstetrique et Biologie de la Reproduction 44:723-31. kering, M., Van Melick, M., Mol, B., Frings-Dresen, M., Hulshof, C., 2014. Physically demanding work and preterm livery: a systematic review and meta-analysis. International Archives of Occupational and Environmental Health 809-34.
Van Mel	ick, M., Van Beukering, M., Mol, B., Frings-Dresen, M., Hulshof, C., 2014. Shift work, long working hours and preterm th: a systematic review and meta-analysis. International Archives of Occupational and Environmental Health 87:835-
Vos, A.A	r., Posthumus, A.G., Bonsel, G.J., Steegers, E.A.P., Denktas, S., 2014. Deprived neighborhoods and adverse perinatal tcome: a systematic review and meta-analysis. Acta Obstetricia et Gynecologica Scandinavica 93:727-40.
со	ntrol study / Commentary: BMJ BMJ. British Medical Journal 322:1089-93// discussion 93-4.
The paper is all	I., Vangen, S., Forsen, L., Stray-Pedersen, B., 2008. Prevalence and risk factors of severe obstetric haemorrhage. DG: An International Journal of Obstetrics & Gynaecology 115:1265-72. H.M.D.P., Martens, G.E., Keirse, M.J.N.C.M.D.D.D.P.H.F.F., 2011. Mothers' Level of Education and Childbirth
	reventions: A Population-based Study in Flanders, Northern Belgium. Birth 38:191.
' ' ue Graan	, J.P., Steegers, E.A., Bonsel, G.J., 2013. Inequalities in perinatal and maternal health. Current Opinion in Obstetrics d Gynecology 25:98-108.
ac	ck, K.E., Sellers, S., Spark, P., Kurinczuk, J.J., Brocklehurst, P., Knight, M., 2012. Incidence and risk factors for placenta creta/increta/percreta in the UK: a national case-control study. PLoS One 7:e52893.
Lindquis	R.C.O.P.a.C., 2017. State of child health 2 - Conception, pregnancy and infancy indicators. t, A., Knight, M., Kurinczuk, J.J., 2013. Variation in severe maternal morbidity according to socioeconomic position: a t national case—control study. BMJ open 3:e002742.
Madden	, D., 2015. The relationship between low birth weight and socioeconomic status in Ireland–corrigendum. Journal of social Science 47:559-63.
Materna	I, N., 2014. Saving Lives, Improving Mothers' Care. MBRRACE-UK.
Pe	i, M.B., Smith, L., Evans, T.A., Hyman-Taylor, P., Kurinczuk, J., Field, D., Smith, P., Draper, E., collaboration, MU., rinatal Mortality Surveillance Report UK Perinatal Deaths for births from January to December 2013. Leicester: The ant Mortality and Morbidity Group, Department of Health Sciences, University of Leicester: 2015.
Moser, H	K., Macfarlane, A., Chow, Y.H., Hilder, L., Dattani, N., 2007. Introducing new data on gestation-specific infant ortality among babies born in 2005 in England and Wales, Health Statistics Quarterly. Office of National Statistics, p.
dir	. Kurinczuk, J., Brocklehurst, P., Sellers, S., Lewis, G., Knight, M., 2015. Factors associated with maternal death from ect pregnancy complications: a UK national case—control study. BJOG: An International Journal of Obstetrics & naecology 122:653-62.
	. Kurinczuk, J.J., Knight, M., 2014. Ethnic variations in severe maternal morbidity in the UK–a case control study. PLoS ne 9:e95086.
	ery, S., 2016. Perinatal outcomes among migrant mothers in the United Kingdom: is it a matter of biology, behaviour, licy, social determinants or access to health care? Best Practice & Research Clinical Obstetrics & Gynaecology 32:39-
an	n, S., Kramer, M.R., Gissler, M., Saari, J., Heinonen, S., 2014. Unemployment at municipality level is associated with increased risk of small for gestational age births a multilevel analysis of all singleton births during 2005-2010 in aland. International Journal for Equity in Health 13:215-35.
ne	n, N.C., Rona, R.J., Dobson, P., Cochrane, R., Wolfe, C., 2004. Assessing the determinants of stillbirths and early onatal deaths using routinely collected data in an inner city area. BMC Medicine 2:27.
be	a, Z., Velebil, P., 2000. Development of reproductive health in women in the Czech Republic 1993-1997. IV. Relation tween contraception and induced abortion. [Czech]. Ceska Gynekologie / Ceska lekarska spolecnost J Ev. Purkyne. :250-56.
20	rić, M., Bojanić, V., Mušović, D., Milošević, Z., Stojanović, D., Višnjić, A., Vućić, M., Milosavljevic, I., Vidanovic, M., 10. Maternal smoking during pregnancy and socioeconomic factors as predictors of low birth weight in term egnancies in Niš. Vojnosanitetski Pregled 67:145-50.
Vinturac sp	containeds in Nis. Volidosanices in Figica of 149-30.  McKeating, A., Daly, N., Sheehan, S., Turner, M., 2017. Maternal body mass index and the prevalence of ontaneous and elective preterm deliveries in an Irish obstetric population: a retrospective cohort study. BMJ open e015258.
	, Orton, E., Kendrick, D., Tata, L.J., 2015. Maternal depression in the 5 years after childbirth among women with and
describes a Emond,	thout perinatal depression: a population-based cohort study. The Lancet 386:522.  A., Drewett, R., Blair, P., Emmett, P., 2007. Postnatal factors associated with failure to thrive in term infants in the on Longitudinal Study of Parents and Children. Child: Care, Health and Development 33:351.
Conference Meltzer-	on Longitudinal Study of Parents and Children. Child: Care, Health and Development 33:351.  Brody, S., 2013. Mental illness is prevalent among UK women in the perinatal period and is associated with
Olson	cioeconomic deprivation. Evidence-Based Mental Health 16:57. , Basso, O., Christensen, K., 1999. Male factors and socioeconomic indicators correlate with the risk of spontaneous
(n=10)	ortion. Journal of Obstetrics and Gynaecology 19:49-53.
pr	k, E., Parslow, R., McKinney, P., Tufnell, D., Leon, D., Raynor, P., Lawlor, D., Wright, J., 2010. P13 Association of enatal and postnatal smoking and alcohol consumption on birth weight in the white British population in Bradford: eliminary findings from the born in Bradford study. Journal of Epidemiology & Community Health 64:A38-9.
Sibai, B.I	M., 1990. Eclampsia: VI. Maternal-perinatal outcome in 254 consecutive cases. American Journal of Obstetrics and necology 163:1049-54.

- Sliwa, K., Mebazaa, A., Hilfiker-Kleiner, D., Petrie, M.C., Maggioni, A.P., Laroche, C., Regitz-Zagrosek, V., Schaufelberger, M., Tavazzi, L., et al., 2017. Clinical characteristics of patients from the worldwide registry on peripartum cardiomyopathy (PPCM): EURObservational Research Programme in conjunction with the Heart Failure Association of the European Society of Cardiology Study Group on PPCM. European Journal of Heart Failure 19:1131-41.

  Taylor-Robinson, D., Agarwal, U., Platt, M.J., Diggle, P., Yoxall, B., Alfirevic, Z., 2010. P16 Quantifying the risk of deprivation on
- preterm birth in UK maternity units. Journal of Epidemiology & Community Health 64:A39-A39.
- West, J., Lawlor, D.A., Fairley, L., Wright, J., 2010. 028 Birth size differences between white and Pakistani-origin infants by generation: results from the Born in Bradford Cohort Study. Journal of Epidemiology & Community Health 64:A11-A11. Wilding, S., Ziauddeen, N., Roderick, P., Alwan, N.A., 2018. Socioeconomic inequalities in risk of small for gestational age
- birth in primiparous and multiparous women: analysis of a population-based cohort in the south of England. The Lancet 392:S92.

Supplemental material

#### Cohort name Publication 1 Publication 2 Decision ONS ONS1 Maher et al.2 LBW by social class reported for the years 1990, 1995 Study period: 1990-2017 Study period: 1990, 1995, 2000 and 2000 in Maher et al.<sup>2</sup> All years included in ONS.<sup>1</sup> **Sample size**: 172.168 Sample size: Outcomes: Neonatal death, perinatal mortality, VLBW, Outcomes: LBW Decision: LBW, birth weight < 3,000 g and birthweight > 4,000 g The ONS<sup>1</sup> data covers the period 1990 to 2017 annually, **Exposures**: Social class **Exposures**: Social class so the Maher et al.<sup>2</sup> publication is excluded as it only represented three years of data already included in the ONS.1 ONS ONS1 Moser and Power<sup>3</sup> LBW by social class reported for the years 1993-2000 in Study period: 1990-2017 **Study period**: 1993-2000 Moser and Power.<sup>3</sup> All years included in ONS.<sup>1</sup> Sample size: Sample size: 583.027 Outcomes: Neonatal death, perinatal mortality, VLBW, Outcomes: LBW Decision: LBW, birth weight < 3,000 g and birthweight > 4,000 g The ONS<sup>1</sup> data covers the period 1990 to 2017 annually. **Exposures**: Social class/occupation Exposures: Social class/occupation so the Moser and Power <sup>3</sup> publication is excluded as it only represented three years of data already included in the ONS.1 ONS ONS1 Spencer et al.4 Issue: Birthweight reported for the years 1991-1993 in 500 g **Study period**: 1990-2017 Study period: 1991-1993 increments from < 1,500 g to > 3,500 g in Spencer et al.4. Sample size: Sample size: 208,567 All years included in ONS 1, with birthweight reported in Outcomes: Neonatal death, perinatal mortality, VLBW, Outcomes: LBW, birthweight under 3,000 g, birthweight 500 g increments from < 1,500 g to > 4,000 g enabling LBW, birth weight < 3,000 g and birthweight > 4,000 g VLBW, LBW, birthweight < 3,000 g and macrosomia to over 3,500 g **Exposures**: Social class/occupation be calculated. Exposures: Social class/occupation Decision: The ONS<sup>1</sup> data covers the period 1990 to 2017 annually. so the Spencer et al. <sup>4</sup> publication is excluded as it only represented three years of data already included in the ONS 1. ONS ONS1 Dibben et al.5 Issue: Birthweight by occupational class in Dibben et al.<sup>5</sup> is also Study period: 1990-2017 Study period: 1996-2000 replicated in the larger ONS1 dataset. Sample size: Sample size: 306,067 Outcomes: Neonatal death, perinatal mortality, VLBW, Outcomes: LBW, VLBW Decision: LBW, birth weight < 3,000 g and birthweight > 4,000 g

	Exposures: Social class/occupation	Exposures: Social class/occupation and household income	The ONS <sup>1</sup> data covers the period 1990 to 2017 annually, so the Dibben et al. <sup>5</sup> data for LBW/VLBW by occupation is excluded from further analysis. Birthweight outcomes by income remain.
NPRS	NPRS <sup>6</sup> Study period: 1990-1993; 1999 – 2016  Sample size: 1,355,937  Outcomes: VLBW, LBW, MLBW, macrosomia, stillbirth, neonatal death and perinatal death.  Exposures: Social class/occupation	McAvoy et al. <sup>7</sup> Study period: NPRS (1999), ERHA (1999-2001)  Sample size: 52,830 (NPRS), 63,571 (ERHA)  Outcomes: LBW  Exposures: Social class/occupation	Issue: The NPRS data contained in McAvoy et al. <sup>7</sup> for the year 1999, is replicated in the full NPRS dataset which comprises all the data for the period 1990-1993; 1999 – 2016.  Decision: The NPRS data for 1999 reported in McAvoy et al. <sup>7</sup> is excluded from further analysis.
UKCOSS	Nair et al. <sup>8</sup> Study period: 2005-January 2013  Sample size: 1753 (cases), 3,312 (controls)  Outcomes: Severe maternal morbidity (defined as defined as antenatal pulmonary embolism, eclampsia, acute fatty liver of pregnancy, amniotic fluid embolism, peripartum hysterectomy stroke in pregnancy, uterine rupture, placenta accreta, HELLP syndrome and severe sepsis).  Exposures: Social class/occupation	Study period: 2005-2006 Sample size: 686 (cases), 1,227 (controls) Outcomes: Severe maternal morbidities (defined as acute fatty liver of pregnancy, amniotic fluid embolism, antenatal pulmonary embolism, eclampsia and peripartum hysterectomy). Exposures: Social class/occupation	Issue: Severe maternal morbidities (defined slightly differently in each paper) in Nair et al. <sup>8</sup> and Knight et al. <sup>9</sup> Decision: The Nair et al. <sup>8</sup> data is 7 years one month in length compared to the Knight et al. <sup>9</sup> data which is only a year. The Knight et al. <sup>9</sup> data will be excluded.
UKCOSS	Nair et al. 20148  Study period: 2005-January 2013  Sample size: 1753 (cases), 3,312 (controls)  Outcomes: Severe maternal morbidity (defined as defined as antenatal pulmonary embolism, eclampsia, acute fatty liver of pregnancy, amniotic fluid embolism, peripartum hysterectomy stroke in pregnancy, uterine rupture, placenta accreta, HELLP syndrome and severe sepsis).  Exposures: Social class/occupation	Study period: 2005-2010 (varies for each condition — some, e.g. eclampsia are just a year, whereas others such as amniotic fluid embolism are 5 years).  Sample size: 1,144 (cases), 2,256 (controls)  Outcomes: Severe maternal morbidities (defined as amniotic fluid embolism, acute fatty liver of pregnancy, eclampsia, peripartum hysterectomy, therapies for major peripartum haemorrhage and uterine rupture.  Exposures: Social class/occupation	Issue: Severe maternal morbidities (defined differently in each paper) in Nair et al. 8 and Lindquist et al. 2013. 10  Decision: The Nair et al. 8 data is 7 years one month in length compared to the Lindquist et al. 2013 10 paper which varies in length but is typically one year for most of the conditions. Consequently the Lindquist et al. 2013 10 data will be excluded.
Born in Bradford	Poulsen et al. 2015 <sup>11</sup> Study period: 2007-2010 Sample size: 10,850 Outcomes: PTB	Stacey et al. 2016 <sup>12</sup> Study period: 2007-2010  Sample size: 9,680  Outcomes: PTB, SGA	Issue: PTB by education is duplicated in Stacey et al. 12 and Poulsen et al. 11  Decision:

	<b>Exposures</b> : Education (either basic, further education or long education) <sup>1</sup>	<b>Exposures</b> : Education (as a binary variable), household measures (as binary variables related to 'not managing financially' <sup>2</sup> and 'behind with bills' <sup>3</sup>	As the Poulsen et al. <sup>11</sup> dataset is larger and has three categories of education (as opposed to two), PTB by education reported by Stacey et al. <sup>12</sup> is not analysed. The odds of PTB by other household measures are still included.
Lifeways	Niedhammer et al. <sup>13</sup> Study period: 2001-03  Sample size: 1,124  Outcomes: Birthweight < 3, 000 g, LBW, PTD, SGA  Exposures: Educational, occupation/social class, work contract, working hours per week, shift work, physical demands, job satisfaction and job stress.	Murrin et al. <sup>14</sup> Study period: 2007-2010  Sample size: 1,048  Outcomes: Birthweight < 3,060 g (approximately MLBW) and birthweight > 3,966 g (approximately macrosomia)  Exposures: Mother's education and mother's family education.	Issue:  MLBW reported by maternal education is replicated in Niedhammer et al. 13 and Murrin et al. 14  Decision:  As the definitions of MLBW in Murrin et al. 14 is only approximate, these are excluded from further analysis, and instead the Niedhammer et al. 13 data is used only (for education/MLBW). MLBW by education and MLBW and macrosomia for mother's family education remains in the review.
Lifeways	Study period: 2001-03 Sample size: 1,124 (676 for education) Outcomes: Birthweight < 3, 000 g, LBW, PTD, SGA Exposures: Educational, occupation/social class, work contract, working hours per week, shift work, physical demands, job satisfaction and job stress.	Niedhammer et al. <sup>13</sup> Study period: 2001-03  Sample size: 1,124 (913 for education)  Outcomes: PTB  Exposures: Rented home, crowded home and education	Issue:  PTB is duplicated by education in both Niedhammer et al. 15 and Niedhamnmer et al. 13. The educational categories are the same in both, however those in Niedhammer et al. 13 have a larger sample size for education (n=913) compared to Niedhammer et al. 13 (n=676). HRs are used in Niedhammer et al. 13 compared to ORs used in Niedhammer et al. 15.  Decision:  As the sample size for PTB by education is larger in Niedhammer et al. 15, the ORs reported in Niedhammer et al. 15 will be excluded.

## References:

- 1. Office for National Statistics. Mortality Statistics: Childhood, infant and perinatal, England and Wales (1990 2007) and Child mortality (death cohort) tables in England and Wales (2008 2017). Newport, Wales, 1990 2017.
- 2. Maher J, Macfarlane A. Trends in live births and birthweight by social class, marital status and mother's age, 1976-2000. Health Statistics Quarterly 2004(23):34-43.
- 3. Moser K, Li L, Power C. Social inequalities in low birth weight in England and Wales: trends and implications for future population health. *Journal of Epidemiology & Community Health* 2003;57(9):687-91.

- 4. Spencer N, Bambang S, Logan S, et al. Socioeconomic status and birth weight: comparison of an area-based measure with the Registrar General's social class. *Journal of Epidemiology & Community Health* 1999;53(8):495-98.
- 5. Dibben C, Sigala M, Macfarlane A. Area deprivation, individual factors and low birth weight in England: is there evidence of an 'area effect'? *Journal of Epidemiology & Community Health* 2006;60(12):1053-59.
- 6. National Perinatal Reporting System. Perinatal Statistics. Dublin, Republic of Ireland, 1990-3, 1999-2016.
- 7. McAvoy H, Sturley J, Burke S, et al. Unequal at Birth: Inequalities in the occurrence of low birthweight babies in Ireland. Dublin/Belfast: Institute of Public Health in Ireland, 2006:96.
- 8. Nair M, Kurinczuk JJ, Knight M. Ethnic Variations in Severe Maternal Morbidity in the UK- A Case Control Study. PLOS ONE 2014;9(4):e95086. doi: 10.1371/journal.pone.0095086
- 9. Knight M, Kurinczuk JJ, Spark P, et al. Inequalities in maternal health: national cohort study of ethnic variation in severe maternal morbidities. Bmj 2009;338:b542.
- 10. Lindquist A, Knight M, Kurinczuk JJ. Variation in severe maternal morbidity according to socioeconomic position: a UK national case-control study. BMJ Open 2013;3(6):e002742.
- 11. Poulsen G, Strandberg-Larsen K, Mortensen L, et al. Exploring Educational Disparities in Risk of Preterm Delivery: A Comparative Study of 12 European Birth Cohorts. *Paediatric and Perinatal Epidemiology* 2015;29(3):172-83.
- 12. Stacey T, Prady S, Haith-Cooper M, et al. Ethno-Specific Risk Factors for Adverse Pregnancy Outcomes: Findings from the Born in Bradford Cohort Study. *Maternal and child health journal* 2016;20(7):1394-404.
- 13. Niedhammer I, Murrin C, O'Mahony D, et al. Explanations for social inequalities in preterm delivery in the prospective Lifeways cohort in the Republic of Ireland. *European Journal of Public Health* 2012;22(4):533-38. doi: http://doi.org/10.1093/eurpub/ckr089
- 14. Murrin C, Segonds-Pichon A, Fallon U, et al. Self-reported pre-pregnancy maternal body mass index and infant birth-weight. Ir Med J 2007;100(8):20-3.
- 15. Niedhammer I, O'Mahony D, Daly S, et al. Occupational predictors of pregnancy outcomes in Irish working women in the Lifeways cohort. *BJOG: An International Journal of Obstetrics* & *Gynaecology* 2009;116(7):943-52. doi: 10.1111/j.1471-0528.2009.02160.x

# Supplementary appendix S9: Newcastle-Ottawa quality scores for all included studies

Case Control			Quality rating <sup>3</sup>	Independent reviewer initials <sup>4</sup>							
	1	2	3	4	5	6	7	8	Total stars <sup>2</sup>		
Bush et al. (2013) <sup>1</sup>	b	a*	a*	a*	C <sup>5</sup>	d	a*	a*	5	Moderate	KT & OA
Fitzpatrick et al. (2012) <sup>2</sup>	b	a*	a*	a*	c <sup>5</sup>	С	a*	a*	5	Moderate	MM & OA
Fitzpatrick et al. (2015) <sup>3</sup>	b	a*	a*	a*	a&b**	d	a*	a*	7	High	KT & OA
Knight et al. (2008) <sup>4</sup>	b	a*	a*	a*	a&b**	С	a*	a*	7	High	KT & OA
Nair et al. (2014) <sup>5</sup>	b	a*	a*	a*	a&b**	d	a*	a*	7	High	KT & OA
Nair et al. (2016) <sup>6</sup>	b	a*	a*	a*	a&b**	d	a*	a*	7	High	MM & KT & OA (Pilot)
Scott et al. (2012) <sup>7</sup>	b	a*	a*	a*	C <sup>5</sup>	С	a*	a*	5	Moderate	KT & OA
Tuthill et al. (1999) <sup>8</sup>	b	a*	a*	a*	c <sup>5</sup>	d	b	a*	4	Moderate	KT & OA
Waterstone et al. (2001) <sup>9</sup>	b	a*	a*	a*	C <sup>5</sup>	d	a*	a*	5	Moderate	KT & OA
Wolke et al. (2014) <sup>10</sup>	b	a*	a*	a*	С	d	a*	b	4	Moderate	KT & OA
Summary totals (out of 10 included studies)	n*=0 (0%)	n*=10 (100%)	n*=10 (100%)	n*=10 (100%)	n*=0 (0%) n**=4 (40%)	n*=0 (0%)	n*=9 (90%)	n*=9 (90%)	Range 4-7	Low n=0 (0%) Moderate n=6 (60%) High n=4 (40%)	

#### Footnote:

Case control questions: 1) Is the case definition adequate; 2) Representativeness of the cases; 3) Selection of controls; 4) Definition of controls; 5) Comparability of cases and controls on the basis of the design or analysis; 6) Assessment of exposure; 7) Same method of ascertainment for cases and controls; 8) Non response rate

- 1. Newcastle-Ottawa question numbers 1-8 and associated number of stars (\*) are detailed in Supplemenatry Appendix S5.
- 2. Minimum number of possible stars to be awarded = 0, maximum number of possible stars to be awarded = 9.
- 3. Categories were allocated as: Low = 0-3 stars, Moderate = 4-6 stars, High = 7-9 stars.
- 4. Reviewer's initials relate to manuscript authors: KT, Katie Thomson; OA, Olawatomi Arisa; MM, Malcolm Moffat.
- 5. Newcastle-Ottawa score for question 4 refers to univariate analysis reported in publication (or where ORs were calculated subsequently from frequencies). Study reports multivariate analysis (with or without smoking and additional confounding variable(s)) but not for socioeconomic exposure of interest, therefore study given 0 stars for this question.

Cohort Studies		Number of stars awarded <sup>1</sup>									
	1	2	3	4	5	6	7	Total stars <sup>2</sup>	Quality rating <sup>3</sup>		
Brick et al. (2016) <sup>11</sup>	a*	a*	b*	C <sup>5</sup>	b*	a*	a*	6	High	KT & OA	
Clemens and Dibben (2016)12	b*	a*	b*	C <sup>5</sup>	b*	a*	d	5	Moderate	KT & OA	
Collingwood Bakeo and Clark (2006) <sup>13</sup>	a*	a*	b*	b*	b*	a*	b*	7	High	KT & OA	
Dibben et al. (2006) <sup>14</sup>	b*	a*	b*	b*	b*	a*	a*	7	High	MM & OA	
Essex et al. (2013) <sup>15</sup>	b*	a*	b*	b*	С	a*	С	5	Moderate	MM & KT & OA (Pilot)	
Fairley et al. (2011) <sup>16</sup>	a*	a*	b*	b*	b*	b*	a*	7	High	KT & OA	
Fairley and Leyland (2006) <sup>17</sup>	a*	a*	b*	С	b*	a*	d	5	Moderate	KT & OA	
Gardosi et al. (2013) <sup>18</sup>	a*	a*	b*	C <sup>5</sup>	b*	a*	a*	6	High	MM & OA	
Martinson and Reichman (2016) <sup>19</sup>	b*	a*	С	b*	С	a*	С	4	Moderate	MM & OA	
Matijasevich et al. (2012) <sup>20</sup>	b*	a*	С	a&b**	b*	a*	b*	7	High	MM & OA	
McAvoy et al. (2006) <sup>21</sup>	d	a*	d	С	b*	a*	d	3	Moderate	KT & OA	
Murrin et al. (2007) <sup>22</sup>	a*	a*	b*	С	b*	a*	b*	6	High	KT & OA	
NPRS <sup>23</sup>	a*	a*	b*	С	b*	a*	a*	6	High	KT & OA	
National Records of Scotland <sup>24</sup>	a*	a*	b*	С	b*	a*	a*	6	High	KT & OA	
Niedhammer et al. (2009) <sup>25</sup>	a*	a*	С	a&b**	b*	a*	a*	7	High	KT & OA	
Niedhammer et al. (2012) <sup>26</sup>	b*	a*	С	a&b**	b*	a*	b*	7	High	KT & OA	
Office for National Statistics <sup>27</sup>	a*	a*	b*	С	b*	a*	a*	6	High	KT & OA	
Patel et al. (2005) <sup>28</sup>	a*	a*	С	С	b*	a*	b*	5	Moderate	MM & OA	
Poulsen et al. (2015) <sup>29</sup>	b*	a*	С	С	b*	a*	b*	5	Moderate	MM & OA	
Sheridan et al. (2013) <sup>30</sup>	a*	a*	b*	C <sup>5</sup>	b*	a*	b*	6	High	KT & OA	
Sinnott et al. (2016) <sup>31</sup>	a*	a*	b*	C <sup>5</sup>	b*	a*	b*	6	High	KT & OA	
Snelgrove and Murphy (2015) 32	b*	a*	b*	b*	b*	a*	b*	7	High	KT & OA	
Stacey et al. (2016) <sup>33</sup>	a*	a*	b*	a&b**	b*	a*	b*	8	High	KT & OA	
Vinturache et al. (2017) <sup>34</sup>	a*	a*	b*	C <sup>5</sup>	b*	a*	b*	6	High	KT & OA	
Wilding et al. (2019) <sup>35</sup>	b*	a*	b*	a&b**	b*	a*	a*	8	High	KT & OA	

Summary totals (out of 25 included studies)	n*=24	n*=25	n*=18	n*=6	n*=23	n*=25	n*=20	Range 3-8	Low n=0 (0%)	
	(96%)	(100%)	(72%)	(24%)	(92%)	(100%)	(80%)		Moderate n=7	
				n**=5					(28%)	
				(20%)					High n=19	
									(72%)	

Footnote:

Cohort questions: 1) Representativeness of the exposed cohort; 2) Selection of the non-exposed cohort; 3) Ascertainment of exposure; 4) Comparability of cohorts on the basis of the design or analysis; 5) Assessment of outcome; 6) Was follow-up long enough for outcomes to occur; 7) Adequacy of follow up of cohorts

- 1. Newcastle-Ottawa question numbers 1-8 and associated number of stars (\*) are detailed in Supplemenatry Appendix S5.
- 2. Minimum number of possible stars to be awarded = 0, maximum number of possible stars to be awarded = 8.
- 3. Categories were allocated as: Low = 0-2 stars, Moderate = 3-5 stars, High = 6-8 stars.
- 4. Reviewers initials relate to manuscript authors: KT, Katie Thomson; OA, Olawatomi Arisa; MM, Malcolm Moffat.
- 5. Newcastle-Ottawa score for question 4 refers to univariate analysis reported in publication (or where ORs were calculated subsequently from frequencies). Study reports multivariate analysis (with or without smoking and additional confounding variable(s)) but not for socioeconomic exposure of interest, therefore study given 0 stars for this question.

#### References:

- 1. Bush N, Nelson-Piercy C, Spark P, et al. Myocardial infarction in pregnancy and postpartum in the UK. European Journal of Preventive Cardiology 2013;20(1):12-20.
- 2. Fitzpatrick KE, Sellers S, Spark P, et al. Incidence and risk factors for placenta accreta/increta/percreta in the UK: a national case-control study. PLoS One 2012;7(12):e52893.
- 3. Fitzpatrick K, Tuffnell D, Kurinczuk J, et al. Incidence, risk factors, management and outcomes of amniotic-fluid embolism: a population-based cohort and nested case—control study. *BJOG: An International Journal of Obstetrics & Gynaecology* 2015;123(1):100-09.
- 4. Knight M, UKOSS. Antenatal pulmonary embolism: risk factors, management and outcomes. *BJOG: An International Journal of Obstetrics & Gynaecology* 2008;115(4):453-61. doi: 10.1111/j.1471-0528.2007.01622.x
- 5. Nair M, Kurinczuk JJ, Knight M. Ethnic variations in severe maternal morbidity in the UK- a case control study. PLoS ONE 2014;9(4):e95086.
- 6. Nair M, Knight M, Kurinczuk JJ. Risk factors and newborn outcomes associated with maternal deaths in the UK from 2009 to 2013: a national case-control study. BJOG: An International Journal of Obstetrics & Gynaecology 2016;123(10):1654.
- 7. Scott CA, Bewley S, Rudd A, et al. Incidence, risk factors, management, and outcomes of stroke in pregnancy. Obstetrics & Gynecology 2012;120(2 Part 1):318-24.
- 8. Tuthill DP, Stewart JH, Coles EC, et al. Maternal cigarette smoking and pregnancy outcome. Paediatric and Perinatal Epidemiology 1999;13(3):245-53.
- 9. Waterstone M, Bewley S, Wolfe C. Incidence and predictors of severe obstetric morbidity: case-control study. BMJ 2001;322(7294):1089-94.
- 10. Wolke D, Eryigit-Madzwamuse S, Gutbrod T. Very preterm/very low birthweight infants' attachment: Infant and maternal characteristics. *Archives of Disease in Childhood: Fetal and Neonatal Edition* 2014;99(1):F70-F75.
- 11. Brick A, Layte R, Nolan A, et al. Differences in nulliparous caesarean section rates across models of care: a decomposition analysis. *BMC Health Serv Res* 2016;16:239-39. doi: 10.1186/s12913-016-1494-3
- 12. Clemens T, Dibben C. Living in stressful neighbourhoods during pregnancy: an observational study of crime rates and birth outcomes. European Journal of Public Health 2017;27(2):197-202.
- 13. Collingwood Bakeo A, Clarke Y. Risk factors for low birthweight based on birth registration and census information, England and Wales, 1981-2000. Health Statistics Quarterly 2006(30):15-21

- 14. Dibben C, Sigala M, Macfarlane A. Area deprivation, individual factors and low birth weight in England: is there evidence of an 'area effect'? *Journal of Epidemiology & Community Health* 2006;60(12):1053-59.
- 15. Essex HN, Green J, Baston H, et al. Which women are at an increased risk of a caesarean section or an instrumental vaginal birth in the UK: an exploration within the Millennium Cohort Study. BJOG: An International Journal of Obstetrics & Gynaecology 2013;120(6):732.
- 16. Fairley L, Dundas R, Leyland AH. The influence of both individual and area based socioeconomic status on temporal trends in Caesarean sections in Scotland 1980-2000. BMC Public Health 2011;11(1):330-30.
- 17. Fairley L, Leyland AH. Social class inequalities in perinatal outcomes: Scotland 1980-2000. Journal of Epidemiology and Community Health 2006;60(1):31-36.
- 18. Gardosi J, Madurasinghe V, Williams M, et al. Maternal and fetal risk factors for stillbirth: population based study. BMJ 2013;346:f108.
- 19. Martinson ML, Reichman NE. Socioeconomic Inequalities in Low Birth Weight in the United States, the United Kingdom, Canada, and Australia. *American Journal of Public Health* 2016;106(4):748-54. doi: 10.2105/AJPH.2015.303007
- 20. Matijasevich A, Victora CG, Lawlor DA, et al. Association of socioeconomic position with maternal pregnancy and infant health outcomes in birth cohort studies from Brazil and the UK.

  Journal of Epidemiology & Community Health 2012;66(2):127-35. doi: 10.1136/jech.2010.108605
- 21. McAvoy H, Sturley J, Burke S, et al. Unequal at Birth: Inequalities in the occurrence of low birthweight babies in Ireland. Dublin/Belfast: Institute of Public Health in Ireland, 2006:96.
- 22. Murrin C, Segonds-Pichon A, Fallon U, et al. Self-reported pre-pregnancy maternal body mass index and infant birth-weight. Irish Medical Journal 2007;100(8):20-3.
- 23. National Perinatal Reporting System. Perinatal Statistics. Dublin, Republic of Ireland, 1990-3, 1999-2016.
- 24. National Records of Scotland. Numbers of births, stillbirths and neonatal deaths, registered in Scotland in each year from 1990 to 2018 [bespoke request]. Edinburgh: National Records of Scotland, 2019
- 25. Niedhammer I, O'Mahony D, Daly S, et al. Occupational predictors of pregnancy outcomes in Irish working women in the Lifeways cohort. *BJOG: An International Journal of Obstetrics & Gynaecology* 2009:116(7):943-52.
- 26. Niedhammer I, Murrin C, O'Mahony D, et al. Explanations for social inequalities in preterm delivery in the prospective Lifeways cohort in the Republic of Ireland. *European Journal of Public Health* 2012;22(4):533-38.
- 27. Office for National Statistics. Mortality Statistics: Childhood, infant and perinatal, England and Wales (1990 2007) and Child mortality (death cohort) tables in England and Wales (2008 2017). Newport, Wales, 1990 2017.
- 28. Patel RR, Peters TJ, Murphy DJ. Prenatal risk factors for Caesarean section. Analyses of the ALSPAC cohort of 12 944 women in England. *International Journal of Epidemiology* 2005;34(2):353-67.
- 29. Poulsen G, Strandberg-Larsen K, Mortensen L, et al. Exploring Educational Disparities in Risk of Preterm Delivery: A Comparative Study of 12 European Birth Cohorts. *Paediatric and Perinatal Epidemiology* 2015;29(3):172-83.
- 30. Sheridan E, Wright J, Small N, et al. Risk factors for congenital anomaly in a multiethnic birth cohort: an analysis of the Born in Bradford study. The Lancet 2013;382(9901):1350.
- 31. Sinnott S-J, Layte R, Brick A, et al. Variation in induction of labour rates across Irish hospitals; a cross-sectional study. The European Journal of Public Health 2016;26(5):753-60.
- 32. Snelgrove JW, Murphy KE. Preterm birth and social inequality: assessing the effects of material and psychosocial disadvantage in a UK birth cohort. *Acta Obstetricia et Gynecologica Scandinavica* 2015;94(7):766-75.
- 33. Stacey T, Prady S, Haith-Cooper M, et al. Ethno-Specific Risk Factors for Adverse Pregnancy Outcomes: Findings from the Born in Bradford Cohort Study. *Maternal and Child Health Journal* 2016;20(7):1394-404.
- 34. Vinturache A, McKeating A, Daly N, et al. Maternal body mass index and the prevalence of spontaneous and elective preterm deliveries in an Irish obstetric population: a retrospective cohort study. *BMJ Open* 2017;7(10):e015258. doi: 10.1136/bmjopen-2016-015258
- 35. Wilding S, Ziauddeen N, Roderick P, et al. Are socioeconomic inequalities in the incidence of small-for-gestational-age birth narrowing? Findings from a population-based cohort in the South of England. *BMJ Open* 2019;9(7):e026998.

## Supplementary appendix S10: Occupational classifications

Due to the changing labour market over the past 30 years for which we have collated data, occupation/social class classifications have changed in England, Wales and Scotland. To help synthesise the data, we collapsed the occupational groups which were reported to a three-class system in the UK, and a five-class system in the Republic of Ireland. For the Irish data, SEG-A (which encompassed higher and lower professionals) was used as the comparison group, intermediate occupations were SEG-B and SEG-C and all other groups were labelled 'manual occupations and other'. For the most recent data in England and Wales, and for the ROI, we used standardised published systems to aggregate the data. However, for the Registrar General's social class system which was in operation in England and Wales until 2001 and Scotland until 2000, we devised our own.

## **England, Wales and Scotland**

## A. Registrar General's social class

The Registrar General social class classification was split into three classes, to attempt to align occupations in the 1990s/early 2000s to the Standard Occupational Classifications (used post 2001) which was routinely split into three classes.<sup>1</sup>

Code	Description	
1	Professional occupations	Professional and managerial (used as the 'comparison
П	Managerial and technical occupations	group' in the meta-analysis)
IIIN	Skilled occupations (non-manual)	Intermediate occupations (used as the 'exposed group' in
IIIM	Skilled occupations (manual)	the meta-analysis)
IV	Partly skilled occupations	Partly skilled/unskilled (termed 'manual occupations and
V		other' and used as the 'exposed group' in the meta-
	Unskilled occupations	analysis)
Other	Other	

## B. Standard Occupational Classification (National Statistics Socio-economic Classification - NS-SEC)

Eig	ht classes	Three classes				
2.	Higher managerial, administrative and professional occupations  1.1 Large employers and higher managerial and administrative occupations  1.2 Higher professional occupations Lower managerial, administrative and professional occupations	Higher managerial, administrative and professional occupations (used as the 'comparison group' in the meta-analysis)				
3.	Intermediate occupations	2. Intermediate occupations (used as the 'exposed group'				
4.	Small employers and own account workers	in the meta-analysis)				
5.	Large supervisory and technical occupations					
6.	Semi-routine occupations	3. Routine and manual occupations (termed 'manual				
7.	Routine occupations	occupations and other' and used as the 'exposed group' in the meta-analysis)				
8.	Never worked and long-term unemployed	*Never worked and long-term unemployed				

# <u>Ireland</u>

Occupation	Socio-economic group (SEG)
Farmers	Farmers (termed 'manual occupations and other' and used
	as the 'exposed group' in the meta-analysis)
Higher professionals	SEG-A (used as the 'comparison group' in the meta-
Lower professionals	analysis)
Employers and managers	SEG-B (termed 'intermediate' and used as the 'exposed
Salaried employers	group' in the meta-analysis)
Non-manual wage earners / Intermediate non-manual	SEG-C (termed 'intermediate' and used as the 'exposed
workers	group' in the meta-analysis)
Other non-manual workers	
Skilled manual workers	
Semi-skilled manual workers	SEG-D (termed 'manual occupations and other' and used
Unskilled manual workers	as the 'exposed group' in the meta-analysis)
Farm labourers	
Unknown	Unknown (termed 'manual occupations and other' and
	used as the 'exposed group' in the meta-analysis)
Unemployed	Unemployed (termed 'manual occupations and other' and
	used as the 'exposed group' in the meta-analysis)

## References:

1. Office for National Statistics. Standard Occupational Classification 2010: Volume 3 The National Statistics Socio-economic Classification: (Rebased on the SOC2010) User Manual. Palgrave Macmillian: Palgrave Macmillan, 2010.

Supplementary appendix S11: Associations between socioeconomic inequalities and pregnancy outcomes

## Mortality outcomes:

Table a: Associations between occupation/social class and stillbirth.

Study	Outcome	Sample	Comparison	Exposed group(s)	Result(s)
		size	group		
No employm	ent				
Gardosi et	Stillbirth	86,969	Mother/Father	Mother unemployed	OR 1.24 (95% CI 1.00, 1.54)*
al. 2013 <sup>1</sup>		99,180	employed	Father unemployed	OR 2.26 (95% CI 1.69, 3.02)*
Manual occu	pations and othe	er			
ONS <sup>2</sup>	Stillbirth	99,502	Professional /	Partly skilled/unskilled1	OR 1.60 (95% CI 1.51, 1.70)*
	(1990-2001)	74,186	managerial <sup>1</sup>	Other <sup>1</sup>	OR 1.84 (95% CI 1.68, 2.01)*
ONS <sup>2</sup>	Stillbirth	7,852,069	Professional /	Routine and manual	OR 1.47 (95% CI 1.44, 1.49)*
	(2002-2017)	5,026,761	managerial	Other	OR 1.95 (95% CI 1.89, 2.01)*
NRS <sup>3</sup>	Stillbirth	334,794	Professional /	Partly skilled/unskilled	OR 1.29 (95% CI 1.18, 1.42)*
	(1990-2000)	192,476	managerial	Inadequately described	OR 1.33 (95% CI 0.95, 1.86)
		257,621		Not stated/no information	OR 1.78 (95% CI 1.61, 1.98)*
NRS <sup>3</sup>	Stillbirth	656,936	Professional /	Routine and manual	OR 1.36 (95% CI 1.27, 1.47)*
	(2001-2018)	309,654	managerial	Never worked/unemployed	OR 3.13 (95% CI 2.32, 4.24)*
		456,282		Other	OR 1.84 (95% CI 1.69, 1.99)*
NPRS <sup>4</sup>	Stillbirth	250,297	SEG-A	SEG-D	OR 1.33 (95% CI 1.18, 1.51)*
	(Father's	211,675		Farmers	OR 1.37 (95% CI 1.19, 1.58)*
	occupation)	203,888		Unemployed	OR 1.97 (95% CI 1.72, 2.25)*
		511,304		Other	OR 1.73 (95% CI 1.58, 1.90)*
NPRS <sup>4</sup>	Stillbirth	278,306	SEG-A	SEG-D	OR 1.51 (95% CI 1.31, 1.75)*
	(Mother's	233,449		Farmers	OR 1.88 (95% CI 0.93, 3.77)
	occupation)	279,771		Unemployed	OR 1.95 (95% CI 1.71, 2.22)*
		552,884		Other	OR 1.75 (95% CI 1.61, 1.90)*
Tuthill et al. 1999 <sup>5</sup>	Stillbirth	15,711	Non-manual	Manual	OR 1.88 (95% CI 1.54, 2.28)*
Other non-m	anual occupatio	ns			
NPRS <sup>4</sup>	Stillbirth	290,213	Father: SEG-A	SEG-B	OR 0.95 (95% CI 0.84, 1.08)
NPRS <sup>4</sup>	Stillbirth	325,729	Mother: SEG-A	SEG-B	OR 1.08 (95% CI 0.96, 1.23)
Intermediate	occupations				
ONS <sup>2</sup>	Stillbirth	132,326	Professional /	Intermediate 1990-2000	OR 1.32 (95% CI 1.26, 1.40)*
			managerial <sup>1</sup>	Intermediate 2002-2017	OR 1.16 (95% CI 1.14, 1.19)*
NRS <sup>3</sup>	Stillbirth	1,252,525	Professional /	Intermediate 1990-2000	OR 1.23 (95% CI 1.13, 1.33)*
			managerial	Intermediate 2001-2018	OR 1.10 (95% CI 1.01, 1.20)*
NPRS <sup>4</sup>	Stillbirth	659,516	Father: SEG-A	SEG-C	OR 1.11 (95% CI 1.02, 1.22)*
NPRS <sup>4</sup>	Stillbirth	643,628	Mother: SEG-A	SEG-C	OR 1.17 (95% CI 1.08, 1.28)*

OR=odds ratio, CI=confidence interval, \*=significant association, SEG-A=Higher professionals/ lower professionals, SEG-B=Employers and managers/ salaried employers, SEG-C= Non-manual wage earners (or intermediate non-manual workers)/ other non-manual workers and skilled manual workers, SEG-D=Semi-skilled manual workers/ unskilled manual workers and farm labourers.

## Footnote:

1. See supplementary appendix S10 for details of occupational classifications.

Table b: Associations between occupation/social class and perinatal death.

Study	l		Comparison group	Exposed group(s)	Result(s)
Manual occ	upation and other	•			
ONS <sup>2</sup>	ONS <sup>2</sup> Perinatal death		Professional /	Partly skilled/ unskilled1	OR 1.65 (95% CI 1.58, 1.74)*
	(1990-2001)	74,186	managerial <sup>1</sup>	Other <sup>1</sup>	OR 1.94 (95% CI 1.80, 2.08)*
ONS <sup>2</sup>	ONS <sup>2</sup> Perinatal death 7,852,069 Profession		Professional /	Routine and manual	OR 1.49 (95% CI 1.46, 1.51)*
	(2002-2017)	5,026,761	managerial	Other	OR 1.91 (95% CI 1.87, 1.96)*

NPRS <sup>4</sup>	Perinatal death	250,297	Father: SEG-A	SEG-D	OR 1.33 (95% CI 1.18, 1.51)*
		211,675		Farmers	OR 1.37 (95% CI 1.19, 1.58)*
		203,888		Unemployed	OR 1.97 (95% CI 1.72, 2.25)*
		511,304		Other	OR 1.73 (95% CI 1.58, 1.90)*
NPRS <sup>4</sup>	Perinatal death	278,306	Mother: SEG-A	SEG-D	OR 1.39 (95% CI 1.23, 1.57)*
		233,449		Farmers	OR 1.42 (95% CI 0.73, 2.73)
		279,771		Unemployed	OR 1.85 (95% CI 1.66, 2.06)*
		552,884		Other	OR 1.70 (95% CI 1.59, 1.82)*
Tuthill et	Perinatal death	15,976	Mother: Non-	Manual	OR 1.70 (95% CI 1.45, 1.98)*
al. 1999 <sup>5</sup>			manual		
Other non-	manual occupation	า			
NPRS <sup>4</sup>	Perinatal death	290,213	Father: SEG-A	SEG-B	OR 1.00 (95% CI 0.91, 1.11)
NPRS <sup>4</sup>	Perinatal death	325,729	Mother: SEG-A	SEG-B	OR 1.06 (95% CI 0.95, 1.17)
Intermedia	te occupations				
ONS <sup>2</sup>	Perinatal death	132,326	Professional /	Intermediate	OR 1.32 (95% CI 1.26, 1.40)*
	(1990-2001)		managerial <sup>1</sup>	occupations <sup>1</sup>	, , ,
ONS <sup>2</sup>	Perinatal death	6,518,061	Professional /	Intermediate occupations	OR 1.18 (95% CI 1.16, 1.21)*
	(2002-2017)		managerial		
NPRS <sup>4</sup>	Perinatal death	659,516	Father: SEG-A	SEG-C	OR 1.15 (95% CI 1.06, 1.24)*
NPRS <sup>4</sup>	Perinatal death	643,628	Mother: SEG-A	SEG-C	OR 1.14 (95% CI 1.07, 1.22)*

OR=odds ratio, AOR=adjusted odds ratio, Cl=confidence interval, \*=significant association, SEG-A=Higher professionals/ lower professionals, SEG-B=Employers and managers/ salaried employers, SEG-C= Non-manual wage earners (or intermediate non-manual workers)/ other non-manual workers and skilled manual workers, SEG-D=Semi-skilled manual workers/ unskilled manual workers and farm labourers.

Footnote:

1. See supplementary appendix S10 for details of occupational classifications.

Table c: Associations between occupation/social class and neonatal death.

Study	Outcome	Sample size	Comparison group	Exposed group(s)	Result(s)
Manual occu	pations and other				
ONS <sup>2</sup>	Neonatal death (1990-2001)	94,872 71,012	Professional / managerial <sup>1</sup>	Partly skilled/ unskilled <sup>1</sup> Other <sup>1</sup>	OR 1.69 (95% CI 1.57, 1.81)* OR 2.17 (95% CI 1.96, 2.39)*
ONS <sup>2</sup>	Neonatal death (2002-2017)	7,812,762 5,003,294	Professional / managerial	Routine and manual Other	OR 1.57 (95% CI 1.53, 1.61)* OR 1.96 (95% CI 1.88, 2.04)*
NRS <sup>3</sup>	Neonatal death (1990-2000)	332,895 191,437 256,027	Professional / managerial	Partly skilled/unskilled Inadequately described Not stated/no information	OR 1.35 (95% CI 1.20, 1.52)* OR 1.37 (95% CI 0.9, 2.07) OR 2.96 (95% CI 2.64, 3.33)*
NRS <sup>3</sup>	Neonatal death (2001-2018)	653,902 308.425 454,032	Professional / managerial	Routine and manual Never worked/unemployed Other	OR 1.77 (95% CI 1.61, 1.95)* OR 0.38 (95% CI 0.12, 1.19) OR 1.07 (95% CI 0.94, 1.22)
Tuthill et al. 1999 <sup>5</sup>	Neonatal death	15,517	Non-manual	Manual	OR 1.64 (95% CI 1.30, 2.08)*
Intermediate	occupations				
ONS <sup>2</sup>	Neonatal death (1990-2001)	126,382	Professional / managerial <sup>1</sup>	Intermediate occupations <sup>1</sup>	OR 1.41 (95% CI 1.33, 1.50)*
ONS <sup>2</sup>	Neonatal death (2002-2017)	6,489,542	Higher managerial, administrative / professional	Intermediate occupations	OR 1.25 (95% CI 1.21, 1.29)*
NRS <sup>3</sup>	Neonatal death (1990-2001)	1,252,527	Professional / managerial	Intermediate (skilled occupations)	OR 1.17 (95% CI 1.05, 1.30)*
NRS <sup>3</sup>	Neonatal death (2002-2017)	500,726	Higher managerial, administrative / professional	Intermediate	OR 1.00 (95% CI 0.89, 1.13)

OR=odds ratio, AOR=adjusted odds ratio, CI=confidence interval, \*=significant association, SEG-A=Higher professionals/lower professionals, SEG-B=Employers and managers/salaried employers, SEG-C= Non-manual wage earners (or intermediate non-manual workers)/ other non-manual workers and skilled manual workers, SEG-D=Semi-skilled manual workers/unskilled manual workers and farm labourers.

#### Footnote:

1. See supplementary appendix S10 for details of occupational classifications.

Table d: Associations between occupation/social class and maternal mortality.

Study	Outcome	Sample size	Comparison group	Exposed group(s)	Result(s)
Nair et al.	Maternal	1,515	Employed	Unemployed	AOR <sup>1</sup> 1.81 (95% CI 1.08, 3.04)*
2016 <sup>6</sup>	death	1,943		Missing	AOR1 0.63 (95% CI 0.40, 0.97)*

Abbreviations: AOR=adjusted odds ratio, CI=confidence interval, \*=significant association. Footnote:

 Adjusted for multiple pregnancy during current pregnancy, gestational diabetes during current pregnancy, anaemia during current pregnancy, inadequate use of antenatal care, previous pregnancy problems, pre-existing medical problems, BMI, maternal age, smoking status, substance misuse and ethnicity.

Table e: Associations between occupation/social class and very low birth weight (<1,500g).

Study	Outcome	Sample size	Comparison group	Exposed group(s)	Result(s)
Manual occu	pations/ unemployed				
ONS <sup>2</sup>	VLBW	928,959	Professional /	Partly skilled / manual <sup>1</sup>	OR 1.36 (95% CI 1.30, 1.41)*
	(1990-2001)	706,743	managerial <sup>1</sup>	Other <sup>1</sup>	OR 1.40 (95% CI 1.31, 1.50)*
ONS <sup>2</sup>	VLBW (2002-	6,526,730	Higher	Routine / manual <sup>1</sup>	OR 1.31 (95% CI 1.29, 1.33)*
	2017)	4,209,475	managerial,	Other <sup>1</sup>	OR 1.68 (95% CI 1.64, 1.72)*
			administrative		
			/		
			professional <sup>1</sup>		
NPRS <sup>4</sup>	VLBW	55,044	SEG-A <sup>1</sup>	SEG-D	OR 0.88 (95% CI 0.73, 1.04)
	(Mother's	37,728		Farmers	OR 0.85 (95% CI 0.27, 2.67)
	occupation)	234,501		Other	OR 0.53 (95% CI 0.47, 0.59)*
		45,698		Unemployed	OR 2.18 (95% CI 1.84, 2.58)*
NPRS <sup>4</sup>	VLBW	84,369	SEG-A	SEG-D	OR 0.47 (95% CI 0.39, 0.56)*
	(Father's	40,188		Farmers	OR 1.78 (95% CI 1.42, 2.23)*
	occupation)	233,062		Other	OR 0.75 (95% CI 0.66, 0.85)*
		41,577		Unemployed	OR 2.18 (95% CI 1.79, 2.65)*
Non-manual					
NPRS <sup>4</sup>	VLBW	76,746	SEG-A	SEG-B	OR 0.50 (95% CI 0.42, 0.59)*
	(2000-2006	154,498		SEG-C	OR 1.22 (95% CI 1.07, 1.38)*
	Mothers				
	occupation)				
NPRS <sup>4</sup>	VLBW	70250	SEG-A	SEG-B	OR 0.80 (95% CI 0.67, 0.94)*
	(2000-2006	122,357		SEG-C	OR 1.22 (95% CI 1.07, 1.38)*
	Fathers				
	occupation)				
Intermediate	coccupations				
ONS <sup>2</sup>	VLBW	1,380,880	Professional /	Intermediate (skilled	OR 1.19 (95% CI 1.15, 1.23)*
	(1990-2001)		managerial <sup>1</sup>	occupations)	
ONS <sup>2</sup>	VLBW	5,482,688	Higher	Intermediate	OR 1.19 (95% CI 1.18, 1.21)*
	(2002-2017)		managerial,	occupations	
			administrative		
			/		
			professional <sup>1</sup>		

Abbreviations: VLBW=very low birth weight, OR=odds ratio, CI=confidence interval, SE=standard error \*=significant association, SEG-A=Higher professionals/ lower professionals, SEG-B=Employers and managers/ salaried employers, SEG-C= Non-manual wage earners (or intermediate non-manual workers)/ other non-manual workers and skilled manual workers, SEG-D=Semi-skilled manual workers/ unskilled manual workers and farm labourers.

 ${\bf 1.} \quad {\bf See \ Supplementary \ appendix \ S10 \ for \ details \ of \ occupational \ classifications.}$ 

Study	Outcome	Sample size	Comparison group	Exposed group(s)	Result(s)
Manual occupati	ons/ unemploy	ed			
ONS <sup>2</sup>	LBW	983,826	Professional /	Partly skilled and manual <sup>1</sup>	OR 1.37 (95% CI 1.35, 1.40)*
ONS	(1990- 2001)	745,166	managerial <sup>1</sup>	Other	OR 1.31 (95% CI 1.27, 1.34)*
ONS <sup>2</sup>	LBW <sup>2</sup> (2002- 2017)	6,738,298 4,467,295	Higher managerial, administrative / professional	Routine / manual Other	OR 1.29 (95% CI 1.28, 1.30)* OR 1.61 (95% CI 1.59, 1.62)*
NPRS <sup>4</sup>	LBW	56,783 38,690 244,997 47,120	Mother's occupation: SEG-A	SEG-D Farmers Other Unemployed	OR 1.47 (95% CI 1.36, 1.60)* OR 0.97 (95% CI 0.53, 1.78) OR 1.47 (95% CI 1.38, 1.55)* OR 2.23 (95% CI 2.03, 2.45)*
NPRS <sup>4</sup>	LBW	87,520 41,312 245,236 42,961	Father's occupation: SEG-A	SEG-D Farmers Other Unemployed	OR 1.19 (95% CI 1.11, 1.28)* OR 0.89 (95% CI 0.76, 1.03) OR 1.61 (95% CI 1.52, 1.71)* OR 1.78 (95% CI 1.60, 1.98)*
McAvoy et al. 2006 <sup>7</sup>	LBW <sup>3</sup> (ERHA 1999)	4,222 2,949 5,572	SEG-A	SEG-D Farmers Unknown	OR 2.05 (95% CI 1.53, 2.76)* OR 1.19 (95% CI 0.59, 2.40) OR 2.15 (95% CI 1.66, 2.78)*
Fairley and Leyland 2006 <sup>8</sup>	LBW (1995- 2000)	79,077 62,179 34,138 60,970	Professional (I)	Skilled manual (IIIM) Semi-skilled (IV) Unskilled (V) Undetermined	AOR <sup>4</sup> 1.81 (95% CI 1.65, 1.99)* AOR <sup>4</sup> 2.17 (95% CI 1.98, 2.39)* AOR <sup>4</sup> 2.07 (95% CI 1.86, 2.31)* AOR <sup>4</sup> 2.70 (95% CI 2.47, 2.96)*
Collingwood Bakeo and Clarke 2006 <sup>9</sup>	LBW	Not reported	Employed	Unemployed Inactive At school/student	AOR <sup>5</sup> 1.45 (95% CI 1.27, 1.67)* AOR <sup>5</sup> 1.09 (95% CI 0.99, 1.20) AOR <sup>5</sup> 1.22 (95% CI 1.02, 1.45)*
Non-manual		•			<u> </u>
NPRS <sup>4</sup>	LBW	79,070 160,040	Mother's occupation: SEG-A	SEG-B SEG-C	OR 1.09 (95% CI 1.01, 1.17)* OR 1.32 (95% CI 1.25, 1.40)*
NPRS <sup>4</sup>	LBW	72,334 126,455	Father's occupation: SEG-A	SEG-B SEG-C	OR 0.94 (95% CI 0.87, 1.02) OR 1.18 (95% CI 1.11, 1.26)*
McAvoy et al. 2006 <sup>7</sup>	LBW (ERHA 1999) <sup>3</sup>	6,811 11,947	SEG-A	SEG-B SEG-C	OR 1.21 (95% CI 0.92, 1.57)* OR 1.63 (95% CI 1.30, 2.06)*
Intermediate occ					
ONS 2	LBW (1990- 2001)	1,460,060	Professional / managerial <sup>1</sup>	Intermediate (skilled occupations) <sup>1</sup>	OR 1.17 (95% CI 1.15, 1.19)*
ONS <sup>2</sup>	LBW (2002- 2017)	5,834,805	Higher managerial, administrative / professional	Intermediate occupations	OR 1.15 (95% CI 1.14, 1.16)*
Other occupation	n categories/em	ployment dat	a		
Niedhammer et al. 2009 <sup>10</sup>	LBW	663	Permanent post	Contract post	AOR <sup>6</sup> 1.98 (95% CI 0.37, 10.69)
Niedhammer et al. 2009 <sup>10</sup>	LBW	663	Working hours per week: <40	≥40	AOR <sup>6</sup> 1.80 (95% CI 0.56, 5.80)
Niedhammer et al. 2009 <sup>10</sup>	LBW	662	Shift work: No	Yes	AOR <sup>6</sup> 0.92 (95% CI 0.26, 3.26)
Niedhammer et al. 2009 <sup>10</sup>	LBW	672	Job fairly/not very/not at all physically active	Job very physically active	AOR <sup>6</sup> 4.32 (95% CI 1.24, 15.00)

Study	Outcome	Sample size	Comparison	Exposed group(s)	Result(s)
Niedhammer et	LBW	673	Job stress:	High	AOR <sup>6</sup> 0.65 (95% CI 0.23, 1.86)
al. 2009 <sup>10</sup>			Low		

Abbreviations: ERHA=Eastern Regional Health Authority, LBW=low birth weight, OR=odds ratio, AOR=adjusted odds ratio, CI=confidence interval, SE=standard error \*=significant association, SEG-A=Higher professionals/ lower professionals, SEG-B=Employers and managers/ salaried employers, SEG-C= Non-manual wage earners (or intermediate non-manual workers)/ other non-manual workers and skilled manual workers, SEG-D=Semi-skilled manual workers/ unskilled manual workers and farm labourers.

#### Footnotes:

- 1. See supplementary appendix S10 for details of occupational classifications.
- OR for LBW for years 2008-2017 calculated from births > 2,500 g and LBW births (i.e. non-LBW comprises weights >2,500 g).
- 3. OR for LBW calculated from total births and LBW births (i.e. non-LBW comprises weights >2,500 g).
- 4. Adjusted for marital status, maternal age, maternal height and parity.
- 5. Adjusted for sex of baby, mothers age, marital status at birth, economic activity, number of people in household, number of rooms, number of cars, tenure, usual residence, Carstairs quintile, long-term illness, ethnicity
- Adjusted for age, parity, complications during pregnancy, BMI, smoking, alcohol consumption, education, marital status, planned pregnancy, region, work contract, working hrs per week, shift work, physical demands, job stress.

Table g: Associations between occupation/social class and macrosomia (>4,000g).

Study	Outcome	Sample size	Comparison group	Exposed group(s)	Result(s)					
Manual oc	Manual occupations/unemployed and other									
ONS <sup>2</sup>	Macrosomia	264,801	Professional /	Partly skilled / manual <sup>1</sup>	OR 0.77 (95% CI 0.75, 0.79)*					
	(1990-2001)	193,047	managerial <sup>1</sup>	Other <sup>1</sup>	OR 0.75 (95% CI 0.71, 0.78)*					
ONS <sup>2</sup>	Macrosomia (2002-2007)	2,026,226 1,252,527	Higher managerial, administrative / professional	Routine and manual Other	OR 0.80 (95% CI 0.79, 0.81)* OR 0.62 (95% CI 0.61, 0.63)*					
NPRS <sup>4</sup>	Macrosomia	10,4696 50,374 281,303 51,035	Father's occupation: SEG-A	SEG-D Farmers Other Unemployed	OR 0.94 (95% CI 0.91, 0.97)* OR 1.22 (95% CI 1.16, 1.29)* OR 0.81 (95% CI 0.79, 0.83)* OR 0.65 (95% CI 0.61, 0.70)*					
NPRS <sup>4</sup>	Macrosomia	67,622 47,095 2,855,909 55,854	Mother's occupation: SEG-A	SEG-D Farmers Other Unemployed	OR 0.75 (95% CI 0.72, 0.78)* OR 0.75 (95% CI 0.57, 1.00) OR 0.84 (95% CI 0.82, 0.86)* OR 0.49 (95% CI 0.46, 0.53)*					
Intermedia	te occupations									
ONS 2	Macrosomia (1990-2001)	365,386	Professional / managerial <sup>1</sup>	Intermediate <sup>1</sup>	OR 0.87 (95% CI 0.85, 0.88)*					
ONS <sup>2</sup>	Macrosomia (2002-2007)	1,641,611	Higher managerial, administrative / professional	Intermediate occupations	OR 0.91 (95% CI 0.90, 0.91)*					
Other non-	manual									
NPRS <sup>4</sup>	Macrosomia	87,811 150,574	Father's occupation: SEG-A	SEG-B SEG-C	OR 1.02 (95% CI 0.99, 1.05) OR 0.93 (95% CI 0.90, 0.95)*					
NPRS <sup>4</sup>	Macrosomia	95,663 188,429	Mother's occupation: SEG-A	SEG-B SEG-C	OR 0.96 (95% CI 0.93, 0.99) * OR 0.84 (95% CI 0.82, 0.87)*					

Abbreviations: OR=odds ratio, CI=confidence interval, SE=standard error \*=significant association, SEG-A=Higher professionals/lower professionals, SEG-B= Employees and managers/salaried employees, SEG-C= Intermediate non-manual workers/ other non-manual workers/ skilled manual workers, SEG-D= Semi-skilled manual workers/ unskilled manual workers

## Footnotes:

 $7. \ \ See \ supplementary \ appendix \ S10 \ for \ details \ of \ occupational \ classifications.$ 

Table h: Associations between occupation/social class and mid-low birth weight (<3,000 g).

Study	Outcome	Sample size	Comparison group	Exposed group(s)	Result(s)					
Manual oc	Manual occupations/unemployed and other									
ONS <sup>2</sup>	MLBW	983,826	Professional and	Partly skilled / manual <sup>1</sup>	OR 1.40 (95% CI 1.39, 1.42)*					
	(1990-2001)	745,166	managerial <sup>1</sup>	Other	OR 1.31 (95% CI 1.29, 1.33)*					
ONS <sup>2</sup>	MLBW	1,741,040	Higher managerial,	Routine / manual	OR 1.34 (95% CI 1.33, 1.34)*					
	(2002-2007) <sup>2</sup>	1,178,265	administrative / professional	Other	OR 1.55 (95% CI 1.53, 1.57)*					
NPRS <sup>4</sup>	MLBW	87,520	Father's	SEG-D	OR 1.18 (95% CI 1.14, 1.23)*					
		41,312	occupation:	Farmers	OR 0.87 (95% CI 0.80, 0.94)*					
		243,958	SEG-A	Other	OR 1.43 (95% CI 1.39, 1.48)*					
		42,961		Unemployed	OR 1.76 (95% CI 1.66, 1.87)*					
NPRS <sup>4</sup>	MLBW	56,783	Mother's	SEG-D	OR 1.50 (95% CI 1.43, 1.57)*					
		38,690	occupation:	Farmers	OR 0.88 (95% CI 0.63, 1.23)					
		244,997	SEG-A	Other	OR 1.43 (95% CI 1.39, 1.47)*					
		47,120		Unemployed	OR 2.15 (95% CI 2.03, 2.27)*					
Intermedia	ate occupations									
ONS <sup>2</sup>	MLBW (1990-2001)	1,460,060	Professional and managerial <sup>1</sup>	Intermediate occupations <sup>1</sup>	OR 1.18 (95% CI 1.17, 1.19)*					
ONS <sup>2</sup>	MLBW (2002-2007) <sup>2</sup>	5,694,256	Higher managerial, administrative and professional	Intermediate occupations	OR 1.19 (95% CI 1.18, 1.20)*					
Other non	-manual									
NPRS <sup>4</sup>	MLBW	72,334	Father's	SEG-B	OR 1.00 (95% CI 0.96, 1.04)					
		126,455	occupation: SEG-A	SEG-C	OR 1.18 (95% CI 1.14, 1.22)*					
NPRS <sup>4</sup>	MLBW	79,070	Mother's	SEG-B	OR 1.08 (95% CI 1.03, 1.12)*					
		160,040	occupation: SEG-A	SEG-C	OR 1.30 (95% CI 1.26, 1.35)*					

Abbreviations: OR=odds ratio, AOR=adjusted odds ratio, Cl=confidence interval, SE=standard error \*=significant association, MLBW=mid-low Birth weight; SEG-A=Higher professionals/lower professionals, SEG-B= Employees and managers/salaried employees, SEG-C= Intermediate non-manual workers/ other non-manual workers/ skilled manual workers, SEG-D= Semi-skilled manual workers/ unskilled manual workers. Footnotes:

- 1. See supplementary appendix S10 for details of three-tier occupational classification.
- 2. MLBW data only available for 2002-2007, not more recently as data format reporting has changed (e.g. only reports births < 1,500 g, < 2,500 g and > 2,500 g).

Table i: Associations between occupation/social class and small for gestational age (<5<sup>th</sup> percentile and <10<sup>th</sup> percentile).

Study	Outcome	Sample	Comparison	Exposed group(s)	Result(s)				
-		size	group						
Manual occupations/unemployed									
Fairley and	SGA (<5th)	84,733	Professional	Skilled manual (IIIM)	AOR <sup>1</sup> 1.95 (95% CI 1.76, 2.15)*				
Leyland 2006 8	(1990-1994)	70,955	(1)	Semi-skilled (IV)	AOR <sup>1</sup> 2.34 (95% CI 2.11, 2.58)*				
		43,553		Unskilled (V)	AOR <sup>1</sup> 2.53 (95% CI 2.28, 2.82)*				
		48,682		Undetermined	AOR <sup>1</sup> 2.69 (95% CI 2.43, 2.99)*				
Fairley and	SGA (<5th)	79,077	Professional	Skilled manual (IIIM)	AOR1 1.93 (95% CI 1.75, 2.14)*				
Leyland 2006 8	(1995-2000)	62,179	(1)	Semi-skilled (IV)	AOR1 2.42 (95% CI 2.18, 2.68)*				
		34,138		Unskilled (V)	AOR1 2.28 (95% CI 2.03, 2.57)*				
		60,970		Undetermined	AOR1 2.71 (95% CI 2.44, 3.00)*				
Wilding et al.	SGA (<10 <sup>th</sup> )	65,417	Maternal	Unemployed	AOR <sup>2</sup> 1.27 (95% CI 1.16, 1.38)*				
2019 11			employed						
Wilding et al.	SGA (<10 <sup>th</sup> ),	Not	Maternal	Unemployed	AOR <sup>2</sup> 1.29 (95% CI 1.13, 1.46)*				
2019 11	primiparous)	reported	employed						
Wilding et al.	SGA (<10 <sup>th</sup> ),	Not	Maternal	Unemployed	AOR <sup>2</sup> 1.17 (95% CI 0.99, 1.38)				
2019 11	multiparous)	reported	employed						
Wilding et al.	SGA (<10 <sup>th</sup> ),	61,576	Partner	Unemployed	AOR <sup>2</sup> 1.27 (95% CI 1.13, 1.43)*				
2019 11	all parity		employed						

Wilding et al.	SGA (<10 <sup>th</sup> ),	Not	Partner	Unemployed	AOR <sup>2</sup> 1.33 (95% CI 1.12, 1.58)*			
2019 11	primiparous)	reported	employed					
Wilding et al.	SGA (<10 <sup>th</sup> ),	Not	Partner	Unemployed	AOR <sup>2</sup> 1.17 (95% CI 0.99, 1.38)			
2019 11	multiparous)	reported	employed					
Non-manual occupations								
Niedhammer et	SGA (<10 <sup>th</sup> )	346	Managers,	Technicians, ass. prof	OR 1.82 (95% CI 0.69, 4.82)			
al. 2009 <sup>10</sup>		265	professionals	Clerical support workers	OR 1.82 (95% CI 0.63, 5.26)			
		271		Service and sale workers	OR 0.93 (95% CI 0.28, 3.12)			
		206		Blue collar workers	OR 1.14 (95% CI 0.28, 4.72)			
Fairley and	SGA (<5 <sup>th</sup> )	72,500	Professional	Managerial/technical (II)	AOR <sup>1</sup> 1.41 (95% CI 1.27, 1.56)*			
Leyland 2006 <sup>8</sup>	(1990-1994)	57,009	(1)	Skilled non-manual (IIINM)	AOR <sup>1</sup> 2.03 (95% CI 1.83, 2.25)*			
Fairley and	SGA (<5th)	79,448	Professional	Managerial/technical (II)	AOR1 1.35 (95% CI 1.21, 1.50)*			
Leyland 2006 8	(1995-2000)	62,064	(1)	Skilled non-manual	AOR <sup>1</sup> 1.94 (95% CI 1.74, 2.15)*			
				(IIINM)				
Other occupation	categories/emp	loyment dat	a					
Niedhammer et al. 2009 10	SGA (<10 <sup>th</sup> )	663	Permanent post	Contract post	AOR <sup>3</sup> 0.52 (95% CI 0.11, 2.45)			
Niedhammer et al. 2009 <sup>10</sup>	SGA (<10 <sup>th</sup> )	663	Working hours per week: <40	≥40	AOR <sup>3</sup> 1.42 (95% CI 0.58, 3.51)			
Niedhammer et al. 2009 10	SGA (<10 <sup>th</sup> )	662	Shift work: No	Yes	AOR <sup>3</sup> 1.32 (95% CI 0.50, 3.46)			
Niedhammer et al. 2009 <sup>10</sup>	SGA (<10 <sup>th</sup> )	672	Fairly/not very/not at all active	Job very physically active	AOR <sup>3</sup> 1.44 (95% CI 0.53, 3.86)			
Niedhammer et al. 2009 10	SGA (<10 <sup>th</sup> )	673	Job stress: Low	High	AOR <sup>3</sup> 0.60 (95% CI 0.26, 1.37)			

Abbreviations: ass. prof. = associate professionals, SGA=small for gestational age, OR=odds ratio, AOR=adjusted odds ratio, CI=confidence interval, SE=standard error \*=significant association Footnotes:

- 1. Adjusted for marital status, maternal age, maternal height and parity.
- 2. Adjusted for maternal age, ethnicity, gestational diabetes and systolic blood pressure, the other two socioeconomic status indicators, maternal body mass index as a potential mediator, maternal smoking history and parity.
- 3. Adjusted for age, parity, complications during pregnancy, BMI, smoking, alcohol consumption, education, marital status, planned pregnancy, region, work contract, working hrs per week, shift work, physical demands and job stress.

Table j: Associations between education and birth weight outcomes.

Study	Outcome	Sample	Comparison	Exposed group(s)	Result(s)
		size	group		
Niedhammer	LBW	461	Higher than	Lower than secondary	AOR <sup>1</sup> 0.35 (95% CI 0.03, 4.04)
et al. 2009 10		606	secondary	Complete secondary	AOR <sup>1</sup> 0.94 (95% CI 0.30, 2.88)
Martinson &	LBW	5,864	≥ bachelor's	Some college/equivalent	AOR <sup>2</sup> 1.20 (95% CI 0.91, 1.58)
Reichman		8,280	degree	High school/equivalent	AOR <sup>2</sup> 1.42 (95% CI 1.11, 1.83)*
2016 <sup>12</sup>		4,807		<high equivalent<="" school="" td=""><td>AOR<sup>2</sup> 2.42 (95% CI 1.78, 3.30)*</td></high>	AOR <sup>2</sup> 2.42 (95% CI 1.78, 3.30)*
Niedhammer	MLBW	461	Higher than	Lower than secondary	AOR <sup>1</sup> 0.90 (95% CI 0.36, 2.25)
et al. 2009 10		606	secondary	Complete secondary	AOR <sup>1</sup> 0.94 (95% CI 0.53, 1.68)
Murrin et al.	MLBW	264	Two	No school/1st level only	OR 1.01 (95% CI 0.39, 2.62)
2007 13	(<3,060g)	237	grandparents	Some 2 <sup>nd</sup> level school	OR 1.21 (95% CI 0.47, 3.15)
		158	complete 3 <sup>rd</sup>	Complete 2 <sup>nd</sup> level school	OR 1.21 (95% CI 0.45, 3.25)
		111	level <sup>3</sup>	One grandparent	OR 1.00 (95% CI 0.35, 2.85)
				complete 3 <sup>rd</sup> level	
Murrin et al.	Macrosomia	417	Mother's	No school	OR 18.56 (95% CI 8.41, 41.05)*
2007 13	(>3,966 g)	545	education:	Some 2 <sup>nd</sup> level school	OR 3.40 (95% CI 2.24, 5.16)*
		682	Complete 3 <sup>rd</sup>	Complete 2 <sup>nd</sup> level school	OR 2.83 (95% CI 1.96, 4.07)*
			level		
Murrin et al.	Macrosomia	276	Two	No school/1st level only	OR 0.91 (95% CI 0.39, 2.15)
2007 13	(>3,966 g)	236	grandparents	Some 2 <sup>nd</sup> level school	OR 0.86 (95% CI 0.36, 2.04)
		171	complete 3 <sup>rd</sup>	Complete 2 <sup>nd</sup> level school	OR 1.23 (95% CI 0.51, 2.98)
		113	level	One grandparent	OR 0.75 (95% CI 0.29, 1.97)
				complete 3 <sup>rd</sup> level	

Wolke et al.	VLBW/VPTB	185	>10 years	10 years	OR 1.05 (95% CI 0.05, 3.14)
2014 14		69		<10 years	OR 1.54 (95% CI 1.01, 2.35)
Niedhammer	SGA	461	Higher than	Lower than secondary	AOR <sup>1</sup> 1.04 (95% CI 0.28, 3.84)
et al. 2009 10		606	secondary	Complete secondary	AOR <sup>1</sup> 0.74 (95% CI 0.30, 1.84)
Wilding et al.	SGA	45,457	University	College	AOR4 1.11 (95% CI 1.00, 1.22)*
2019 11	(all parity)	39,455	degree/	Secondary school/lower	AOR <sup>4</sup> 1.31 (95% CI 1.17, 1.47)*
			higher		
Wilding et al.	SGA	Not	University	College	AOR <sup>4</sup> 1.09 (95% CI 0.97, 1.24)
2019 11	(primiparous)	reported	degree/	Secondary school/lower	AOR4 1.28 (95% CI 1.12, 1.47)*
			higher		
Wilding et al.	SGA	Not	University	College	AOR4 1.19 (95% CI 0.93, 1.50)
2019 11	(multiparous)	reported	degree/	Secondary school/lower	AOR⁴ 1.40 (95% CI 1.10, 1.77)*
			higher		
Stacey et al.	SGA	9,658	Higher	Less education <sup>5</sup>	AOR <sup>6</sup> 1.06 (95% CI 0.94, 1.20)
2016 <sup>15</sup>			education		
Matijasevich	IUGR	6,737	A-level/	CSE/none	AOR <sup>6</sup> 1.8 (95% CI 1.3, 2.6)*
et al. 2012 16			degree		

Abbreviations: OR=odds ratio, AOR=adjusted odds ratio, Cl=confidence interval, \*=significant association, LBW=low birth weight, VLBW=very low birth weight, VPTB=very preterm birth, IUGR=intrauterine growth restriction, MLBW=mid-low birth weight, SGA=small for gestational age.

### Footnotes:

- 1.Adjusted for age, parity, complications during pregnancy, BMI, smoking, alcohol consumption, education, marital status, planned pregnancy, region, work contract, working hrs per week, shift work, physical demands, job stress.
- 2. Adjusted for parity, child sex, maternal nativity, marital status and maternal age at birth.
- 3.The Irish educational system comprises three levels primary, up to the age of 12; secondary from aged 12 years until the students complete a Leaving Certificate, and third level which is either university, the technological sector and the colleges of education.
- 4. Adjusted for maternal age, ethnicity, gestational diabetes and systolic blood pressure, the other two socioeconomic status indicators, maternal body mass index as a potential mediator, maternal smoking history and parity.
- 5.Education was reported as a binary indicator comparing those with fewer than five GCSEs (General Certificate of Secondary Education), unknown, or equivalent that could not be classified, with those who achieved five GCSEs or higher.
- 6.Adjusted for age, parity, BMI, ethnicity, migration history, health behaviours (smoking in pregnancy, alcohol in pregnancy), psycho-social factors (not married, more deprived Index of Multiple Deprivation, less education, at risk for distress, at risk of hopelessness, not managing financially, behind with bills) and medical conditions (diabetes and hypertension).
- 7. Adjusted for pre-pregnancy BMI, ethnic origin, maternal age, marital status, parity, urinary tract infections, hypertension, hospital admission during pregnancy, ever smoked during pregnancy and maternal education.

Table k: Associations between income/finances and birth weight outcomes.

Study	Outcome	Sample size	Comparison	Exposed group(s)	Result(s)
Martinson and Reichman 2016	LBW	Not reported	Income: Top quintile (highest)	Fourth quintile Middle quintile Second quintile Bottom quintile (lowest)	AOR <sup>1</sup> 1.07 (95% CI 0.80, 1.42) AOR 1.40 (95% CI 1.07, 1.84)* AOR 1.42 (95% CI 1.04, 1.93)* AOR 1.78 (95% CI 1.30, 2.44)*
Dibben et al. 2006 <sup>17</sup>	LBW	Not reported	Household income: <£18,000 (lowest)	£18-19,000 £20-24,000 £25-29,000 £30-34,000 £35-39,000 ≥£40,000 (highest)	AOR <sup>2</sup> 1.01 (SE 0.1) AOR <sup>2</sup> 0.87 (SE 0.08)* AOR <sup>2</sup> 0.83 (SE 0.07)* AOR <sup>2</sup> 0.81 (SE 0.07)* AOR <sup>2</sup> 0.79 (SE 0.07)* AOR <sup>2</sup> 0.79 (SE 0.08)*
Wolke et al. 2014 <sup>14</sup>	VLBW/VPT B	105 132	Income: >£40,000	£25,001-£40k £0-£25k	OR 1.56 (95% CI 0.70, 3.47) OR 1.78 (95% CI 0.88, 3.62)
Matijasevich et al. 2012 <sup>16</sup>	IUGR	3,453	Income: 5th quintile (highest)	Income: 1st quintile (lowest)	AOR <sup>3</sup> 1.2 (95% CI 0.8, 1.7)
Stacey et al. 2016 15	SGA	9,622	Managing financially <sup>4</sup>	Not managing financially <sup>4</sup>	AOR <sup>5</sup> 1.12 (95% CI 0.91, 1.38)
Stacey et al. 2016 <sup>15</sup>	SGA	9,381	Not behind with bills	Behind with bills <sup>6</sup>	AOR <sup>5</sup> 1.07 (95% CI 0.89, 1.29)

Abbreviations: LBW=low birth weight, VLBW=very low birth weight, VPTB=very preterm birth, IUGR=intrauterine growth restriction, SGA=small for gestational age, OR=odds ratio, AOR=adjusted odds ratio, CI=confidence interval, \*=significant association

#### Footnotes:

- 1. Adjusted for parity, child sex, maternal nativity, marital status and maternal age at birth.
- 2.Adjusted for mother's age, parents' social class, registration status and SOA level income deprivation.
- 3.Adjusted for pre-pregnancy BMI, ethnic origin, maternal age, marital status, parity, UTI, hypertension, hospital admission during pregnancy, ever smoked during pregnancy and maternal education.
- 4. Women were asked 'How well would you say you or you and your husband/partner are managing financially' Respondents were classed as either financially secure (if they reported they were 'living comfortably', 'doing alright' or 'just getting by' and struggling financially if they responded 'finding it quite difficult' or 'very difficult'.
- 5.Adjusted for age, parity, BMI, ethnicity, migration history, health behaviours (smoking in pregnancy, alcohol in pregnancy), psycho-social factors (not married, more deprived Index of Multiple Deprivation, less education, at risk for distress, at risk of hopelessness, not managing financially, behind with bills) and medical conditions (diabetes and hypertension).
- 6. Women were asked whether they were 'behind with bills' as a binary indicator (yes, no). No other details were provided.

Table I: Associations between housing and low birth weight (<2500g).

Study	Outcome	Sample size	Comparison group	Exposed group(s)	Result(s)
Collingwood Bakeo and Clarke 2006 <sup>9</sup>	LBW	Not reported	3/4 people in household	1 or 2 people ≥5 people	AOR <sup>1</sup> 1.02 (95% CI 0.94, 1.11) AOR <sup>1</sup> 1.35 (95% CI 1.23, 1.49)*
Collingwood Bakeo and Clarke 2006 <sup>9</sup>	LBW	Not reported	5 or more rooms	1 or 2 rooms 3 or 4 rooms	AOR <sup>1</sup> 1.04 (95% CI 0.85, 1.28) AOR <sup>1</sup> 0.97 (95% CI 0.89, 1.06)
Collingwood Bakeo and Clarke 2006 <sup>9</sup>	LBW	Not reported	Owner	Council/housing ass. Renting other	AOR <sup>1</sup> 1.60 (95% CI 1.48, 1.78)* AOR <sup>1</sup> 1.08 (95% CI 0.95, 1.23)

Abbreviations: AOR=adjusted odds ratio, CI=confidence interval, \*=significant association, LBW=low birth weight. Footnotes:

Table m: Associations between car ownership and low birth weight (<2500g).

Study	Outcome	Sample size	Comparis	Exposed group(s)	Result(s)
			on group		
Collingwood Bakeo and Clarke 2006 <sup>9</sup>	LBW	Not reported	1 car	No cars More than 1 car	AOR <sup>1</sup> 1.44 (95% CI 1.32, 1.57)* AOR <sup>1</sup> 0.84 (95% CI 0.77, 0.92)*

Abbreviations: LBW=low birth weight, AOR=adjusted odds ratio, CI=confidence interval, \*=significant association Footnotes:

1.Adjusted for sex of baby, mother's age, marital status at birth, economic activity, number of people in household, number of rooms, number of cars, tenure, usual residence, Carstairs quintile, long-term illness and ethnicity.

Table n: Associations between occupation/social class and preterm birth (<37 weeks).

Study	Outcome	Sample	Comparison	Exposed group(s)	Result(s)
		size	group		
Fairley &	Preterm	72,500	Professional	Managerial/technical	AOR <sup>1</sup> 1.12 (95% CI 1.03, 1.21)*
Leyland	(births	57,009		Skilled non-manual	AOR <sup>1</sup> 1.40 (95% CI 1.29, 1.53)*
2006 8	between	84,733		Skilled manual	AOR <sup>1</sup> 1.32 (95% CI 1.22, 1.44)*
	1990 and	70,955		Semi-skilled	AOR <sup>1</sup> 1.40 (95% CI 1.29, 1.52)*
	1994)	43,553		Unskilled	AOR <sup>1</sup> 1.43 (95% CI 1.30, 1.56)*
		48,682		Undetermined	AOR <sup>1</sup> 1.70 (95% CI 1.56, 1.85)*
Fairley &	Preterm	79,448	Professional	Managerial/technical	AOR <sup>1</sup> 1.21 (95% CI 1.11, 1.32)*
Leyland	(births	62,064		Skilled non-manual	AOR <sup>1</sup> 1.47 (95% CI 1.35, 1.60)*
2006 8	between	79,077		Skilled manual	AOR <sup>1</sup> 1.46 (95% CI 1.34, 1.58)*
	1995 and	62,179		Semi-skilled	AOR <sup>1</sup> 1.60 (95% CI 1.47, 1.74)*
	2000)	34,138		Unskilled	AOR <sup>1</sup> 1.56 (95% CI 1.41, 1.73)*
		60,970		Undetermined	AOR <sup>1</sup> 1.90 (95% CI 1.75, 2.07)*

<sup>1.</sup>Adjusted for sex of baby, mother's age, marital status at birth, economic activity, number of people in household, number of rooms, number of cars, tenure, usual residence, Carstairs quintile, long-term illness and ethnicity.

Clemens &	Preterm	7,062	Professional	Managerial and technical	OR 1.19 (95% CI 0.84, 1.70)
Dibben		8,942		Skilled non-manual	OR 1.47 (95% CI 1.04, 2.06)*
2017 18		2,933		Skilled manual	OR 1.41 (95% CI 0.96, 2.08)
		4,712		Partly skilled	OR 1.74 (95% CI 1.22, 2.48)*
		1,965		Unskilled	OR 1.60 (95% CI 1.05, 2.43)*
		2,362		Unemployed	OR 1.71 (95% CI 1.15, 2.53)*
Vinturache	Preterm	39,283	Employed	Unemployed	OR 1.4 (95% CI 1.2, 1.5)*
et al. 2017	Spontaneous	38,033			OR 1.57 (95% CI 1.34, 1.83)*
19	Elective	38,238			OR 1.26 (95% CI 1.08, 1.47)*
Snelgrove &	Preterm	17,285	Employed	Unemployed	AOR <sup>2</sup> 1.52 (95% CI 1.21, 1.90)*
Murphy					
2015 <sup>20</sup>					

Abbreviations: OR=odds ratio, AOR=adjusted odds ratio, CI=confidence interval, \*=significant association Footnotes:

- 1. Adjusted for marital status, maternal age, maternal height, parity.
- 2.Adjusted for maternal age, parity, income, housing tenure, education, household employment, no contact with friends, family would not help financially, no other parents to talk to, marital status, ethnicity, self-rated health, smoking, alcohol, fetal sex, feeling toward pregnancy, antenatal care, delivery place, mode of delivery, induced labour, pregnancy complications (preeclampsia, preterm premature rupture of membranes, antepartum haemorrhage, placental disorder, amniotic fluid disorder, diabetes, genitourinary infection, maternal condition, intrauterine growth restriction, congenital anomaly).

Table o: Associations between education and preterm birth (<37 weeks).

Study	Outcome	Sample size	Comparison group	Exposed group(s)	Result(s)
Snelgrove &	Preterm	11,665	Below	Secondary	AOR <sup>2</sup> 1.04 (95% CI 0.87, 1.25)
Murphy 2015 <sup>20</sup>		7,746	secondary <sup>1</sup>	Post-secondary	AOR <sup>2</sup> 1.07 (95% CI 0.85, 1.34)
		3,052		Overseas	AOR <sup>2</sup> 0.66 (95% CI 0.41, 1.04)
Poulsen et al.	Preterm	Not	Long	Basic education <sup>3</sup>	RR 1.0 (95% CI 0.8, 1.2)
2015 21		reported	education <sup>3</sup>	Further education <sup>3</sup>	RR 1.1 (95% CI 0.8, 1.4)
Matijasevich et	Preterm	6737	A-level/	CSE/none	AOR <sup>4</sup> 0.9 (95% CI 0.5, 1.7)
al. 2012 <sup>16</sup>			degree		
Niedhammer et	Preterm	913 <sup>5</sup>	Higher than	Complete secondary	AHR <sup>6</sup> 0.78 (95% CI 0.36, 1.68)
al. 2012 <sup>22</sup>			secondary	Lower secondary	AHR <sup>6</sup> 2.14 (95% CI 1.05, 4.38)*
Clemens &	Preterm	12,910	Professional	None	OR 1.60 (95% CI 1.29, 1.98)*
Dibben 2016 18		16,833	qualification /	O' grade/Standard Grade	OR 1.41 (95% CI 1.16, 1.72)*
		10,113	equivalent	Higher, 'A' level	OR 1.28 (95% CI 0.98, 1.67)
		15,275		GSVQ/SVQ Level 1/2	OR 1.27 (95% CI 1.03, 1.57)*
		8,872		GSVQ/SVQ Level 3	OR 1.24 (95% CI 0.91, 1.69)
		9,892		HNC/HND/SVQ 4/5	OR 0.98 (95% CI 1.75, 1.27)*
		10,176		First / higher degree	OR 0.93 (95% CI 0.69, 1.24)

Abbreviations: OR=odds ratio, AOR=adjusted odds ratio, AHR=adjusted hazard ratio, CI=confidence interval, \*=significant association, CSE=Certificate of Secondary Education, O'grade=Ordinary-grade; A level=Advance Level; GSVQ=General Scottish Vocational Qualification, SVQ=Scottish Vocational Qualification, HNC=Higher National Certificate, HND=Higher National Diploma.

## Footnotes:

- 1. Note: lowest education (below secondary) used as the comparison group.
- 2.Adjusted for maternal age, parity, income, housing tenure, education, household employment, no contact with friends, family would not help financially, no other parents to talk to, marital status, ethnicity, self-rated health, smoking, alcohol, fetal sex, feeling toward pregnancy, antenatal care, delivery place, mode of delivery, induced labour, pregnancy complications (preeclampsia, preterm premature rupture of membranes, antepartum haemorrhage, placental disorder, amniotic fluid disorder, diabetes, genitourinary infection, maternal condition, intrauterine growth restriction, congenital anomaly).
- 3. Education reported as either basic (completed mandatory schooling or less), further education (corresponding to less than a university degree), or long education (corresponding to having at least a bachelor degree).
- 4.Adjusted for pre-pregnancy BMI, ethnic origin, maternal age, marital status, parity, urinary infection, hypertension, hospital admission during pregnancy, ever smoked during pregnancy, caesarean section, delivery assisted by a doctor, IUGR and socioeconomic position.
- 5. Sample size not split between comparison/ exposed groups in publication.
- 6. Adjusted for maternal age and parity.

Table p: Associations between income/finances and preterm birth (<37 weeks).

Study	Outcome	Sample size	Comparison group	Exposed group(s)	Result(s)
Snelgrove & Murphy <sup>20</sup>	Preterm	7,997 7,465 7,261 7,015	1st-low income <sup>1</sup>	2nd 3rd 4th 5th-high income	AOR <sup>2</sup> 1.12 (95% CI 0.90, 1.38) AOR <sup>2</sup> 1.37 (95% CI 1.06, 1.77)* AOR <sup>2</sup> 0.99 (95% CI 0.75, 1.32) AOR <sup>2</sup> 1.28 (95% CI 0.82, 1.16)
Matijasevich et al. 2012 <sup>16</sup>	Preterm	3,453	5th quintile (better-off)	1st quintile (poorest)	AOR <sup>3</sup> 1.7 (95% CI 1.0, 3.0)*
Stacey et al. 2016 <sup>15</sup>	Preterm	9,622	Managing financially	Not managing financially <sup>4</sup>	AOR <sup>5</sup> 1.45 (95% CI 1.06, 1.98)*
Stacey et al. 2016 <sup>15</sup>	Preterm	9,381	Not behind with bills	Behind with bills <sup>6</sup>	AOR <sup>5</sup> 1.01 (95% CI 0.74, 1.37)

Abbreviations: AOR=adjusted odds ratio, CI=confidence interval, \*=significant association Footnotes:

- 1.Note: low income is the reference group not high income measured by quintile based on equalised scales from the Organization for Economic Co-operation and Development.
- 2.Adjusted for maternal age, parity, income, housing tenure, education, household employment, no contact with friends, family would not help financially, no other parents to talk to, marital status, ethnicity, self-rated health, smoking, alcohol, fetal sex, feeling toward pregnancy, antenatal care, delivery place, mode of delivery, induced labour, pregnancy complications (preeclampsia, preterm premature rupture of membranes, antepartum haemorrhage, placental disorder, amniotic fluid disorder, diabetes, genitourinary infection, maternal condition, intrauterine growth restriction, congenital anomaly).
- 3.Adjusted for pre-pregnancy BMI, ethnic origin, maternal age, marital status, parity, urinary infection, hypertension, hospital admission during pregnancy, ever smoked during pregnancy, caesarean section, delivery assisted by a doctor, intrauterine growth restriction and socioeconomic position.
- 4. Women were asked 'How well would you say you or you and your husband/partner are managing financially' Respondents were classed as either financially secure (if they reported they were 'living comfortably', 'doing alright' or 'just getting by' and struggling financially if they responded 'finding it quite difficult' or 'very difficult'.
- 5.Adjusted for age, parity, BMI, ethnicity, migration history, health behaviours (smoking in pregnancy, alcohol in pregnancy), psycho-social factors (not married, more deprived Index of Multiple Deprivation, less education, at risk for distress, at risk of hopelessness, not managing financially, behind with bills) and medical conditions (diabetes and hypertension).
- 6. Women were asked whether they were 'behind with bills' as a binary indicator (yes, no). No other details were provided.

Table q: Associations between housing and preterm birth (<37 weeks).

Study	Outcome	Sample	Comparison	Exposed group(s)	Result(s)
		size	group		
Snelgrove & Murphy 2015 <sup>20</sup>	Preterm	17,285	Unowned/ rented <sup>1</sup>	Owned housing	AOR <sup>2</sup> 0.98 (95% CI 0.82, 1.16)
Niedhammer et al. 2012 <sup>22</sup>	Preterm	900	Rented home (No)	Rented home (Yes)	HR 1.98 (95% CI 1.06, 3.70)*
Niedhammer et al. 2012 <sup>22</sup>	Preterm	916	Crowded home (No)	Crowded home (Yes)	HR 2.56 (95% CI 1.23, 5.32)*

Abbreviations: AOR=adjusted odds ratio, CI=confidence interval, HR=hazard ratio, \*=significant association Footnotes:

- 1. Note: unowned / rented housing used as comparison group and owned housing as the exposed group.
- 2.Adjusted for age, parity, income, housing tenure, education, household employment, no contact with friends, family would not help financially, no other parents to talk to, marital status, ethnicity, self-rated health, smoking, alcohol, fetal sex, feeling toward pregnancy, antenatal care, delivery place, mode of delivery, induced labour, pregnancy complications.

Table r: Associations between occupation/social class and caesarean delivery.

Study	Outcome	Sample	Comparison	Exposed group(s)	Result(s)			
		size	group					
Manual occupations and other categories								
Brick et al.	Caesarean	7,721	SEG-A	SEG-D	OR 0.73 (95% CI 0.63, 0.84)*			
2016 <sup>23</sup>	(any)	6,417		Farmers	OR 0.67 (95% CI 0.25, 1.80)			
		7,422		Unemployed	OR 0.59 (95% CI 0.50, 0.70)*			
		9,852		Home duties	OR 0.71 (95% CI 0.64, 0.78)*			

	1	1		T	1
		8,261		Other	OR 0.53 (95% CI 0.47, 0.61)*
Brick et al.	Caesarean	6,012	SEG-A	SEG-D	OR 0.71 (95% CI 0.54, 0.92)*
2016 <sup>23</sup>	(elective)	4,947		Farmers	OR 0.60 (95% CI 0.08, 4.54)
	` ′	5,789		Unemployed	OR 0.49 (95% CI 0.35, 0.69)*
		7,720		Home duties	OR 0.50 (95% CI 0.41, 0.62)*
		6,508		Other	OR 0.37 (95% CI 0.28, 0.50)*
Brick et al.	Caesarean	7,240	SEG-A	SEG-D	OR 0.73 (95% CI 0.63, 0.86)*
2016 <sup>23</sup>	(emergency)	6,001		Farmers	OR 0.68 (95% CI 0.23, 2.02)
	(	6,970		Unemployed	OR 0.62 (95% CI 0.52, 0.74)*
		9,314		Home duties	OR 0.77 (95% CI 0.69, 0.85)*
		7,794		Other	OR 0.58 (95% CI 0.50, 0.66)*
Essex et	Caesarean	1,817	Higher	Lower supervisory/technical	ARR <sup>1</sup> 2.59 (95% CI 1.30, 5.15)*
al. 2013 <sup>24</sup>	(elective,	2,373	managerial /	Semi-routine	ARR <sup>1</sup> 2.44 (95% CI 1.37, 4.36)*
	primiparous)	1,855	professional	Routine	ARR <sup>1</sup> 2.86 (95% CI 1.33, 6.15)*
		1,619		Unclassified	ARR <sup>1</sup> 2.09 (95% CI 0.89, 4.93)
Essex et	Caesarean	2,419	Higher	Lower supervisory/technical	ARR <sup>1</sup> 1.17 (95% CI 0.81, 1.70)
al. 2013 <sup>24</sup>	(elective,	3,209	managerial	Semi-routine	ARR <sup>1</sup> 1.02 (95% CI 0.74, 1.41)
	multiparous)	2,504	/professional	Routine	ARR <sup>1</sup> 1.36 (95% CI 0.86, 2.15)
		2,112	, , , , , , , , , , , , , , , , , , , ,	Unclassified	ARR <sup>1</sup> 0.72 (95% CI 0.40, 1.31)
Essex et	Caesarean	1,817	Higher	Lower supervisory/technical	ARR <sup>1</sup> 0.90 (95% CI 0.57, 1.42)
al. 2013 <sup>24</sup>	(emergency,	2,373	managerial	Semi-routine	ARR <sup>1</sup> 0.95 (95% CI 0.64, 1.43)
u 2020	primiparous)	1,855	/professional	Routine	ARR <sup>1</sup> 1.22 (95% CI 0.75, 1.98)
	ppa. 645)	1,619	, p. 6. 655. 61. a.	Unclassified	ARR <sup>1</sup> 0.94 (95% CI 0.48, 1.84)
Essex et	Caesarean	2,419	Higher	Lower supervisory/technical	ARR <sup>1</sup> 1.60 (95% CI 0.97, 2.64)
al. 2013 <sup>24</sup>	(emergency,	3,209	managerial /	Semi-routine	ARR <sup>1</sup> 1.46 (95% CI 0.92, 2.31)
ui. 2015	multiparous)	2,504	professional	Routine	ARR <sup>1</sup> 1.12 (95% CI 0.65, 1.92)
	maniparous	2,112	professional	Unclassified	ARR <sup>1</sup> 1.03 (95% CI 0.52, 2.05)
Patel et	Caesarean	1,112	Professional	Skilled-manual	OR 0.57 (95% CI 0.36, 0.90)*
al. 2005 <sup>25</sup>	(any)	1,296	1101033101101	Partly skilled	OR 0.92 (95% CI 0.62, 1.38)
ai. 2005	(arry)	602		Unskilled	OR 1.07 (95% CI 0.62, 1.87)
Patel et	Caesarean	1,112	Professional	Skilled-manual	OR 0.70 (95% CI 0.34, 1.46)
al. 2005 <sup>25</sup>	(elective)	1,296	1101033101101	Partly skilled	OR 0.92 (95% CI 0.47, 1.81)
ai. 2005	(elective)	602		Unskilled	OR 1.89 (95% CI 0.86, 4.16)
Patel et	Caesarean	940	Professional	Skilled-manual	OR 0.50 (95% CI 0.28, 0.88)*
al. 2005 <sup>25</sup>	(emergency)	1,137	1101033101101	Partly skilled	OR 0.84 (95% CI 0.51, 1.37)
ai. 2005	(cinergency)	508		Unskilled	OR 0.60 (95% CI 0.27, 1.31)
Fairley et	Caesarean	Not	Top of social	Bottom of social hierarchy:	011 0.00 (93% 61 0.27, 1.91)
al. <sup>26</sup>	(emergency,	reported	hierarchy	1990-1991	AOR <sup>2</sup> 1.13 (95% CI 1.04, 1.23)*
ui.	all births)	reported	incrareny	1999-2000	AOR <sup>2</sup> 1.02 (95% CI 0.93, 1.12)
Fairley et	Caesarean	Not	Top of social	Bottom of social hierarchy:	AGR 1.02 (55% Cl 0.55, 1.12)
al. <sup>26</sup>	(emergency,	reported	hierarchy	1990-1991	AOR <sup>2</sup> 1.15 (95% CI 1.05, 1.26)*
ui.	no previous	reported	Incrarcity	1999-2000	AOR <sup>2</sup> 1.04 (95% CI 0.93, 1.15)
	CS)			1333 2000	7.61( 1.61 (55% 61 6.55, 1.15)
Fairley et	Caesarean	Not	Top of social	Bottom of social hierarchy:	
al. 2011 <sup>26</sup>	(emergency,	reported	hierarchy	1990-1991	AOR <sup>2</sup> 1.03 (95% CI 0.81, 1.30)
u 2011	previous CS)	reported	incrareny	1999-2000	AOR <sup>2</sup> 0.90 (95% CI 0.70, 1.17)
Fairley et	Caesarean	Not	Top of social	Bottom of social hierarchy:	7.61. 0.30 (33/0 61 6.70, 1.17)
al. 2011 <sup>26</sup>	(elective, all	reported	hierarchy	1990-1991	AOR <sup>2</sup> 1.04 (95% CI 0.92, 1.18)
J 2011	births)	Toporteu	Included	1999-2000	AOR 1.04 (95% CI 0.76, 1.18) AOR <sup>2</sup> 0.87 (95% CI 0.76, 1.00)
Fairley et	Caesarean	Not	Top of social	Bottom of social hierarchy:	7.51. 5.57 (55% 61 6.76, 1.00)
al. 2011 <sup>26</sup>	(elective, no	reported	hierarchy	1990-1991	AOR <sup>2</sup> 1.08 (95% CI 0.85, 1.37)
ui. 2011	previous CS)	reported	Anciarcity	1999-2000	AOR 1.08 (95% CI 0.83, 1.37) AOR <sup>2</sup> 0.91 (95% CI 0.73, 1.14)
Fairley et	Caesarean	Not	Top of social	Bottom of social hierarchy:	5.51 (55/6 61 6.75, 1.14)
al. 2011 <sup>26</sup>	(elective,	reported	hierarchy	1990-1991	AOR <sup>2</sup> 0.91 (95% CI 0.75, 1.10)
ai. 2011 -	previous CS)	reported	inclaidity	1999-2000	AOR <sup>2</sup> 0.81 (95% CI 0.65, 1.00)
Non manua	l occupations		1	1333-2000	AUN- 0.01 (35% CI 0.05, 1.00)
Non-manua	ii occupations				
Brick et al. 2016 <sup>23</sup>	Caesarean (any)	9,663	SEG-A	SEG-B	OR 0.97 (95% CI 0.88, 1.06)
Brick et al.	Caesarean	7,455	SEG-A	SEG-B	OR 0.92 (95% CI 0.77, 1.10)
2016 <sup>23</sup>	(elective)	1,133	323 /1		3 3.32 (33/3 51 3.//, 1.10)
	, 5.555.75		1	j	

Brick et al. 2016 <sup>23</sup>	Caesarean (emergency)	9,050	SEG-A	SEG-B	OR 0.98 (95% CI 0.89, 1.09)
Essex et al. 2013 <sup>24</sup>	Caesarean (elective, primiparous)	3,167	Higher managerial / professional	Lower managerial/professional	ARR <sup>1</sup> 0.91 (95% CI 0.56, 1.50)
Essex et al. 2013 <sup>24</sup>	Caesarean (elective, multiparous)	3,788	Higher managerial /professional	Lower managerial/professional	ARR <sup>1</sup> 1.13 (95% CI 0.86, 1.31)
Essex et al. 2013 <sup>24</sup>	Caesarean (emergency, primiparous)	3,167	Higher managerial /professional	Lower managerial/professional	ARR <sup>1</sup> 0.87 (95% CI 0.66, 1.14)
Essex et al. 2013 <sup>24</sup>	Caesarean (emergency, multiparous)	3,788	Higher managerial / professional	Lower managerial/professional	ARR <sup>1</sup> 1.22 (95% CI 0.87, 1.73)
Patel et al. 2005 <sup>25</sup>	Caesarean (any)	3,090 4,385	Professional	Managerial/clerical Skilled non-manual	OR 1.08 (95% CI 0.75, 1.54) OR 0.93 (95% CI 0.65, 1.32)
Patel et al. 2005 <sup>25</sup>	Caesarean (elective)	3,090 4,385	Professional	Managerial/clerical Skilled non-manual	OR 1.34 (95% CI 0.75, 2.39) OR 1.09 (95% CI 0.61, 1.95)
Patel et al. 2005 <sup>25</sup>	Caesarean (emergency)	2,511 3,666	Professional	Managerial/clerical Skilled non-manual	OR 0.95 (95% CI 0.61, 1.47) OR 0.83 (95% CI 0.54, 1.28)
Intermediat	te occupations				,
Brick et al. 2016 <sup>23</sup>	Caesarean (any)	18,898	SEG-A	SEG-C	OR 0.87 (95% CI 0.81, 0.93)*
Brick et al. 2016 <sup>23</sup>	Caesarean (elective)	14,792	SEG-A	SEG-C	OR 0.81 (95% CI 0.71, 0.92)*
Brick et al. 2016 <sup>23</sup>	Caesarean (emergency)	17,798	SEG-A	SEG-C	OR 0.89 (95% CI 0.82, 0.95)*
Essex et al. 2013 <sup>24</sup>	Caesarean (elective, primiparous)	2,322 1,527	Higher managerial / professional	Intermediate Small employer/self-employed	ARR <sup>1</sup> 1.52 (95% CI 0.86, 2.70) ARR <sup>1</sup> 1.79 (95% CI 0.88, 3.67)
Essex et al. 2013 <sup>24</sup>	Caesarean (elective, multiparous)	2,620 2,216	Higher managerial /professional	Intermediate Small employer/self-employed	ARR <sup>1</sup> 1.21 (95% CI 0.87, 1.67) ARR <sup>1</sup> 1.36 (95% CI 0.95, 1.95)
Essex et al. 2013 <sup>24</sup>	Caesarean (emergency, primiparous)	2,322 1,527	Higher managerial /professional	Intermediate Small employer/self-employed	ARR <sup>1</sup> 1.09 (95% CI 0.77, 1.55) ARR <sup>1</sup> 1.14 (95% CI 0.63, 2.08)
Essex et al. 2013 <sup>24</sup>	Caesarean (emergency, multiparous)	2,620 2,216	Higher managerial / professional	Intermediate Small employer/self-employed	ARR <sup>1</sup> 1.13 (95% CI 0.74, 1.73) ARR <sup>1</sup> 1.30 (95% CI 0.79, 2.15)

Abbreviations: OR=odds ratio, AOR=adjusted odds ratio, ARR=adjusted relative ratio, Cl=confidence interval, \*=significant association, SEG-A=Higher professionals/ lower professionals, SEG-B=Employers and managers/ salaried employers, SEG-C= Non-manual wage earners (or intermediate non-manual workers)/ other non-manual workers and skilled manual workers, SEG-D=Semi-skilled manual workers/ unskilled manual workers and farm labourers.

- 1.Adjusted for height, feelings about pregnancy, fertility treatment, pre-pregnancy BMI, problems during pregnancy, induction of labour, complications during labour, companionship during labour, birthweight and gestational age.
- 2.AOR based on Relative Index of Inequality (RII) to account for changes in social class inequalities and caesareans over time. Adjusted for maternal age, maternal height, parity, gestational age, marital status, social class and area deprivation.

Table s: Associations between income/finances and mode of delivery.

Study	Outcome	Sample	Comparison	Exposed group(s)	Result(s)
		size	group		
Matijasevich et	Caesarean	3,453	5th quintile	1st quintile (poorest)	AOR <sup>1</sup> 0.6 (95% CI 0.4, 0.9)*
al. 2012 <sup>16</sup>			(better-off)		
Matijasevich et	Delivery not	3,453	5th quintile	1st quintile (poorest)	AOR <sup>2</sup> 1.3 (95% CI 1.0, 1.8)*
al. 2012 <sup>16</sup>	assisted by		(better-off)		
	doctor				

Abbreviations: AOR=adjusted odds ratio, CI=confidence interval, \*=significant association.

1. Adjusted for pre-pregnancy BMI, ethnic origin, maternal age, marital status, parity, urinary tract infection, hypertension, hospital admission during pregnancy, ever smoked during pregnancy and education.

2.Adjusted for pre-pregnancy BMI, ethnic origin, maternal age, marital status, parity, urinary tract infection, hypertension, hospital admission during pregnancy, ever smoked during pregnancy, caesarean section and education.

Table t: Associations between housing and caesarean delivery.

Study	Outcome	Sample	Comparison	Exposed group(s)	Result(s)
		size	group		
Patel et al. 2005	Caesarean	9,752	Own/	Private/ rental	OR 0.84 (95% CI 0.65, 1.09)
25	(any)	10,781	mortgage	Council/housing ass.	OR 0.77 (95% CI 0.64, 0.93)*
		9,299		Other	OR 1.13 (95% CI 0.82, 1.55)
Patel et al. 2005	Caesarean	9,752	Own/	Private/ rental	OR 0.36 (95% CI 0.21, 0.63)*
25	(elective)	10,781	mortgage	Council/housing ass.	OR 0.75 (95% CI 0.57, 1.00)
		9,299		Other	OR 0.58 (95% CI 0.31, 1.10)
Patel et al. 2005	Caesarean	8,172	Own/	Private/ rental	OR 1.20 (95% CI 0.90, 1.59)
25	(emergency)	9,161	mortgage	Council/housing ass.	OR 0.72 (95% CI 0.57, 0.92)*
		7,784		Other	OR 1.45 (95% CI 1.00, 2.10) *

Abbreviations: AOR=adjusted odds ratio, CI=confidence interval, ass.=association, \*=significant association

Table u: Associations between education and mode of delivery.

Study	Outcome	Sample	Comparison	Exposed group(s)	Result(s)
		size	group		
Essex et al.	Instrumental	3,717	NVQ level 4/5	NVQ level 3	ARR <sup>1</sup> 0.89 (95% CI 0.68, 1.17)
2013 24	vaginal birth	4,654		NVQ level 2	ARR <sup>1</sup> 0.96 (95% CI 0.72, 1.27)
	(primiparous)	3,116		NVQ level 1	ARR <sup>1</sup> 1.02 (95% CI 0.69, 1.51)
		3,252		None	ARR <sup>1</sup> 0.83 (95% CI 0.52, 1.32)
		2,657		Overseas qualification	ARR <sup>1</sup> 1.09 (95% CI 0.44, 2.70)
Essex et al.	Instrumental	4,082	NVQ level 4/5	NVQ level 3	ARR <sup>1</sup> 0.85 (95% CI 0.54, 1.35)
2013 24	vaginal birth	5,841		NVQ level 2	ARR <sup>1</sup> 1.25 (95% CI 0.86, 1.81)
	(multiparous)	3,650		NVQ level 1	ARR <sup>1</sup> 1.03 (95% CI 0.57, 1.87)
		4,884		None	ARR <sup>1</sup> 0.89 (95% CI 0.47, 1.68)
		3,107		Overseas qualification	ARR <sup>1</sup> 2.08 (95% CI 0.99, 4.36)
Essex et al.	Caesarean	3,717	NVQ level 4/5	NVQ level 3	ARR <sup>1</sup> 0.74 (95% CI 0.44, 1.25)
2013 24	(elective,	4,654		NVQ level 2	ARR <sup>1</sup> 0.86 (95% CI 0.54, 1.35)
	primiparous)	3,116		NVQ level 1	ARR <sup>1</sup> 0.90 (95% CI 0.44, 1.82)
		3,252		None	ARR <sup>1</sup> 0.47 (95% CI 0.21, 1.03)
		2,657		Overseas qualification	ARR <sup>1</sup> 1.10 (95% CI 0.37, 3.23)
Essex et al.	Caesarean	4,082	NVQ level 4/5	NVQ level 3	ARR <sup>1</sup> 0.72 (95% CI 0.51, 0.99)*
2013 24	(elective,	5,841		NVQ level 2	ARR <sup>1</sup> 1.06 (95% CI 0.84, 1.34)
	multiparous)	3,650		NVQ level 1	ARR <sup>1</sup> 1.17 (95% CI 0.78, 1.77)
		4,884		None	ARR <sup>1</sup> 1.19 (95% CI 0.86, 1.65)
		3,107		Overseas qualification	ARR <sup>1</sup> 1.14 (95% CI 0.65, 2.00)
Essex et al.	Caesarean	3,717	NVQ level 4/5	NVQ level 3	ARR <sup>1</sup> 0.92 (95% CI 0.70, 1.23)
2013 24	(emergency,	4,654		NVQ level 2	ARR <sup>1</sup> 0.82 (95% CI 0.60, 1.11)
	primiparous)	3,116		NVQ level 1	ARR <sup>1</sup> 0.92 (95% CI 0.57, 1.48)
		3,252		None	ARR <sup>1</sup> 1.20 (95% CI 0.75, 1.94)
		2,657		Overseas qualification	ARR <sup>1</sup> 2.23 (95% CI 0.95, 5.26)
Essex et al.	Caesarean	4,082	NVQ level 4/5	NVQ level 3	ARR <sup>1</sup> 0.77 (95% CI 0.51, 1.16)
2013 24	(emergency,	5,841		NVQ level 2	ARR <sup>1</sup> 0.78 (95% CI 0.57, 1.07)
	multiparous)	3,650		NVQ level 1	ARR <sup>1</sup> 1.12 (95% CI 0.72, 1.74)
		4,884		None	ARR <sup>1</sup> 0.85 (95% CI 0.56, 1.30)
		3,107		Overseas qualification	ARR <sup>1</sup> 0.55 (95% CI 0.26, 1.19)
Matijasevich et	Caesarean	6,737	A-level/	CSE/none	AOR <sup>2</sup> 0.9 (95% CI 0.7, 1.4)
al. 2012 <sup>16</sup>			degree		
Matijasevich et	Delivery not	6,737	A-level/	CSE/none	AOR <sup>3</sup> 1.8 (95% CI 1.3, 2.5)*
al. 2012 <sup>16</sup>	assisted by doctor		degree		,

AOR=adjusted odds ratio, ARR=adjusted relative risk, CI=confidence interval, \*=significant association, NVQ-National Vocational Qualification; A-level=Advanced Level, CSE=Certificate of Secondary Education. Footnote:

<sup>1.</sup>Adjusted for height, feelings about pregnancy, fertility treatment, pre-pregnancy BMI, problems during pregnancy, induction of labour, complications during labour, companionship during labour, birthweight and gestational age.

<sup>2.</sup>Adjusted for pre-pregnancy BMI, ethnic origin, maternal age, marital status, parity, urinary tract infection, hypertension, hospital admission during pregnancy, ever smoked during pregnancy and education.

3.Adjusted for pre-pregnancy BMI, ethnic origin, maternal age, marital status, parity, urinary tract infection, hypertension, hospital admission during pregnancy, ever smoked during pregnancy, caesarean section and education.

Table v: Associations between employment and caesarean delivery.

Study	Outcome	Sample	Comparison	Exposed	Result(s)
		size	group	group(s)	
Patel et al. 2005	Caesarean (any)	11,808	Mostly sitting:	Yes	OR 1.24 (95% CI 1.10, 1.41)*
25	Caesarean (emergency)	10,041	No		OR 1.68 (95% CI 1.43, 1.97)*
Patel et al. 2005	Caesarean (any)	11,817	Bending a lot:	Yes	OR 0.77 (95% CI 0.68, 0.89)*
25	Caesarean (emergency)	10,051	No		OR 0.67 (95% CI 0.56, 0.80)*
Patel et al. 2005	Caesarean (any)	11,819	Standing a lot:	Yes	OR 0.78 (95% CI 0.68, 0.90)*
25	Caesarean (emergency)	10,053	No		OR 0.73 (95% CI 0.61, 0.87)*
Patel et al. 2005	Caesarean (any)	11,812	Demanding	Yes	OR 1.19 (95% CI 1.05, 1.35)*
25	Caesarean (emergency)	10,045	task: No		OR 1.58 (95% CI 1.34, 1.85)*
Patel et al. 2005	Caesarean (any)	11,819	Physical	Yes	OR 0.84 (95% CI 0.73, 0.97)*
25	Caesarean (emergency)	10,053	exertion: No		OR 0.75 (95% CI 0.63, 0.89)*
Patel et al. 2005	Caesarean (any)	10,707	Worked during	Yes	OR 1.36 (95% CI 1.17, 1.59)*
25	Caesarean (emergency)	9,077	pregnancy: No		OR 2.23 (95% CI 1.80, 2.77)*
Patel et al. 2005	Caesarean (any)	Not	Work per week	Yes	OR 1.27 (95% CI 1.01, 1.57)*
25	Caesarean (emergency)	reported	(hrs/50): No		OR 2.01 (95% CI 1.55, 2.61)*

Abbreviations: OR=odds ratio, CI=confidence interval, \*=significant association.

Table w: Associations between occupation/social class and instrumental delivery.

Study	Outcome	Sampl	Comparison	Exposed group(s)	Result(s)
		e size	group		
Essex et	Instrumental	3,167	Higher	Lower managerial/professional	ARR <sup>1</sup> 1.24 (95% CI 0.94, 1.64)
al. 2013	vaginal birth	2,322	managerial /	Intermediate	ARR1 1.49 (95% CI 1.08, 2.07)*
24	(primiparous)	1,527	professional	Small employer/self-employed	ARR <sup>1</sup> 1.52 (95% CI 0.96, 2.39)
		1,817		Lower supervisory/technical	ARR1 1.50 (95% CI 1.01, 2.23)*
		2,373		Semi-routine	ARR <sup>1</sup> 1.31 (95% CI 0.90, 1.91)
		1,855		Routine	ARR1 1.56 (95% CI 1.02, 2.39)*
		1,619		Unclassified	ARR1 1.58 (95% CI 0.95, 2.61)
Essex et	Instrumental	3,788	Higher	Lower managerial/professional	ARR <sup>1</sup> 1.23 (95% CI 0.78, 1.93)
al. 2013	vaginal birth	2,620	managerial /	Intermediate	ARR1 0.91 (95% CI 0.44, 1.86)
24	(multiparous)	2,216	professional	Small employer/self-employed	ARR1 0.83 (95% CI 0.37, 1.87)
		2,419		Lower supervisory/technical	ARR1 1.21 (95% CI 0.59, 2.47)
		3,209		Semi-routine	ARR1 1.38 (95% CI 0.79, 2.42)
		2,504		Routine	ARR <sup>1</sup> 1.51 (95% CI 0.71, 3.22)
		2,112		Unclassified	ARR <sup>1</sup> 1.32 (95% CI 0.46, 3.76)

Abbreviations: ARR=adjusted relative risk, CI=confidence interval, \*=significant association. Footnote:

Table x: Associations between occupation/social class and induction

Study	Outcome	Sampl	Comparison	Exposed group(s)	Result(s)
		e size	group		
Sinnott	Induction	16,640	Professional/	Clerical	OR 0.95 (95% CI 0.89, 1.01)
et al.	(nulliparous)	10,741	managerial	Skilled/semi-skilled	OR 0.91 (95% CI 0.82, 1.02)
2016 27		13,336		Unskilled	OR 0.88 (95% CI 0.81, 0.95)*
		9,886		Unemployed	OR 0.80 (95% CI 0.69, 0.92)*
		12,274		Home duties	OR 0.81 (95% CI 0.75, 0.89)*
		10,715		Other	OR 0.84 (95% CI 0.75, 0.94)*
Sinnott	Induction	15,218	Professional/	Clerical	OR 0.89 (95% CI 0.83, 0.96)*
et al.	(multiparous	9,666	managerial	Skilled/semi-skilled	OR 0.76 (95% CI 0.67, 0.87)*
2016 <sup>27</sup>	without prior	12,281		Unskilled	OR 0.81 (95% CI 0.74, 0.88)*
	caesarean)	9,097		Unemployed	OR 0.68 (95% CI 0.57, 0.81)*
		18,066		Home duties	OR 0.81 (95% CI 0.75, 0.86)*
		9,098		Other	OR 0.85 (95% CI 0.72, 1.00)*

<sup>1.</sup>Adjusted for height, feelings about pregnancy, fertility treatment, pre-pregnancy BMI, problems during pregnancy, induction of labour, complications during labour, companionship during labour, birthweight and gestational age.

Sinnott	Induction	4,003	Professional/	Clerical	OR 0.84 (95% CI 0.60, 1.17)
et al.	(multiparous	2,643	managerial	Skilled/semi-skilled	OR 0.72 (95% CI 0.37, 1.39)
2016 <sup>27</sup>	with prior	3,157		Unskilled	OR 0.86 (95% CI 0.57, 1.31)
	caesarean)	2,456		Unemployed	OR 0.08 (95% CI 0.00, 1.24)
		4,495		Home duties	OR 0.96 (95% CI 0.71, 1.29)
		2,478		Other	OR 0.98 (95% CI 0.45, 2.14)

Abbreviations: OR=odds ratio, CI=confidence interval, \*=significant association

Table y: Associations between occupation class and maternal morbidity.

Study	Outcome	Sam ple size	Comparison group	Exposed group(s)	Result(s)
Fitzpatrick et al. 2012 <sup>28</sup>	Placenta accreta/ increta/ percreta	312	Managerial/ professional	Other occupations <sup>1</sup>	OR 0.86 (95% CI 0.52, 1.41)
Waterstone et al. 2001 <sup>29</sup>	Severe maternal morbidity <sup>2</sup>	2,324 2042	Non-manual	Manual Unemployed	OR 0.83 (95% CI 0.66, 1.06) OR 1.25 (95% CI 0.95, 1.64)
Nair et al. 2014 <sup>30</sup>	Maternal morbidity <sup>3</sup>	2,330 2,661 2,011	Managerial	Intermediate Routine and manual Unemployed	OR <sup>3</sup> 1.04 (95% CI 0.87, 1.24) OR <sup>3</sup> 0.94 (95% CI 0.79, 1.11) OR <sup>3</sup> 0.92 (95% CI 0.74, 1.15)
Bush et al. 2013 <sup>31</sup>	Myocardial infarction	1,240	Professional/ managerial	Other/ unemployed	OR 0.8 (95% CI 0.32, 2.02)
Scott et al. 2012 <sup>32</sup>	Nonhemorrhagic antenatal stroke	85	Professional/ managerial	Nonprofessional/managerial	OR 4.6 (95% CI 0.6, 207)
Scott et al. 2012 <sup>32</sup>	Hemorrhagic antenatal stroke	82	Professional/ managerial	Nonprofessional/managerial	OR 0.2 (95% CI 0.03, 0.83)*
Scott et al. 2012 32	All antenatal stroke	95	Professional/ managerial	Nonprofessional/managerial	OR 0.7 (95% CI 0.2, 2.3)
Fitzpatrick et al. 2015 33	Amniotic-fluid embolism	3,154	Professional/ managerial	Nonprofessional/managerial	OR 0.81 (95% CI 0.52, 1.24)
Fitzpatrick et al. 2015 33	Amniotic-fluid embolism (severe) <sup>5</sup>	3,154	Professional/ managerial	Nonprofessional/managerial	OR 0.81 (95% CI 0.37, 1.78)

Abbreviations: OR=odds ratio, CI=confidence interval

## Footnote

- 1. No description of other occupations reported in paper.
- Severe maternal morbidity defined as antenatal pulmonary embolism, eclampsia, acute fatty liver of pregnancy, amniotic fluid embolism, peripartum hysterectomy stroke in pregnancy, uterine rupture, placenta accreta, HELLP syndrome and severe sepsis).
- 3. Maternal morbidity defined as (defined as severe pre-eclampsia; eclampsia; HELLP syndrome; severe haemorrhage; severe sepsis; and uterine rupture).
- 4. Adjusted for anaemia in current pregnancy, diabetes in current pregnancy, previous pregnancy problems, pre-existing medical problems, parity, smoking and inadequate utilisation of antenatal care services, socioeconomic status, age and RMI
- 5. Adjusted for age, ethnic group, socio-economic group, BMI at time of booking, smoking status, parity, multiple pregnancy, induction of labour using any method, gestation age at delivery, macrosomia and placenta praevia.
- 6. Severe amniotic-fluid embolism defined as women who died or had permanent neurological injury.

Table z: Associations between education and congenital anomalies.

Study	Outcome	Sample	Comparison	Exposed group(s)	Result(s)
		size	group		
Sheridan et al.	Congenital	5,365	Diploma,	<5 GCSE	OR 1.95 (95% CI 1.43, 2.66)*
2014 34	anomalies	6,400	degree, higher	≥5 GCSE (A-C)	OR 1.64 (95% CI 1.22, 2.22)*
		4,556	degree	2 A-level	OR 1.35 (95% CI 0.93, 1.96)
		3,538		Other	OR 1.64 (95% CI 1.02, 2.67)*
		3,027		Foreign unknown	OR 2.37 (95% CI 1.01, 5.59)*

Abbreviations: OR=odds ratio, Cl=confidence interval, \*=significant association, GCSE=General Certificate of Higher Education, A level=Advance Level

#### References

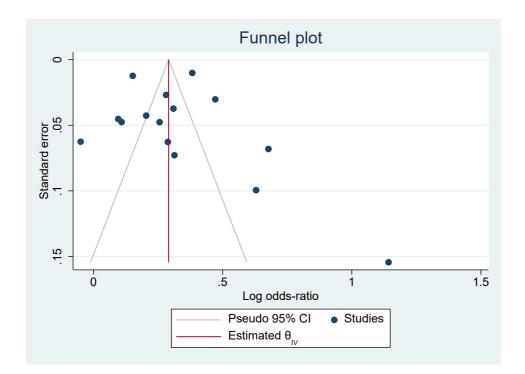
- 1. Gardosi J, Madurasinghe V, Williams M, et al. Maternal and fetal risk factors for stillbirth: population based study. *BMJ* 2013;346:f108.
- Office for National Statistics. Mortality Statistics: Childhood, infant and perinatal, England and Wales (1990 2007) and Child mortality (death cohort) tables in England and Wales (2008 - 2017). Newport, Wales, 1990 - 2017.
- 3. National Records of Scotland. Numbers of births, stillbirths and neonatal deaths, registered in Scotland in each year from 1990 to 2018 [bespoke request]. Edinburgh: National Records of Scotland, 2019.
- 4. National Perinatal Reporting System. Perinatal Statistics. Dublin, Republic of Ireland, 1990-3, 1999-2016.
- 5. Tuthill DP, Stewart JH, Coles EC, et al. Maternal cigarette smoking and pregnancy outcome. *Paediatric and Perinatal Epidemiology* 1999;13(3):245-53.
- Nair M, Knight M, Kurinczuk JJ. Risk factors and newborn outcomes associated with maternal deaths in the UK from 2009 to 2013: a national case-control study. BJOG: An International Journal of Obstetrics & Gynaecology 2016;123(10):1654.
- 7. McAvoy H, Sturley J, Burke S, et al. Unequal at Birth: Inequalities in the occurrence of low birthweight babies in Ireland. Dublin/Belfast: Institute of Public Health in Ireland, 2006:96.
- 8. Fairley L, Leyland AH. Social class inequalities in perinatal outcomes: Scotland 1980-2000. *Journal of Epidemiology and Community Health* 2006;60(1):31-36.
- Collingwood Bakeo A, Clarke Y. Risk factors for low birthweight based on birth registration and census information, England and Wales, 1981-2000. Health Statistics Quarterly 2006(30):15-21.
- 10. Niedhammer I, O'Mahony D, Daly S, et al. Occupational predictors of pregnancy outcomes in Irish working women in the Lifeways cohort. *BJOG: An International Journal of Obstetrics & Gynaecology* 2009;116(7):943-52.
- 11. Wilding S, Ziauddeen N, Roderick P, et al. Are socioeconomic inequalities in the incidence of small-for-gestational-age birth narrowing? Findings from a population-based cohort in the South of England. *BMJ Open* 2019;9(7):e026998.
- 12. Martinson ML, Reichman NE. Socioeconomic Inequalities in Low Birth Weight in the United States, the United Kingdom, Canada, and Australia. *American Journal of Public Health* 2016;106(4):748-54. doi: 10.2105/AJPH.2015.303007
- 13. Murrin C, Segonds-Pichon A, Fallon U, et al. Self-reported pre-pregnancy maternal body mass index and infant birthweight. *Irish Medical Journal* 2007;100(8):20-3.
- 14. Wolke D, Eryigit-Madzwamuse S, Gutbrod T. Very preterm/very low birthweight infants' attachment: Infant and maternal characteristics. *Archives of Disease in Childhood: Fetal and Neonatal Edition* 2014;99(1):F70-F75.
- 15. Stacey T, Prady S, Haith-Cooper M, et al. Ethno-Specific Risk Factors for Adverse Pregnancy Outcomes: Findings from the Born in Bradford Cohort Study. *Maternal and Child Health Journal* 2016;20(7):1394-404.
- Matijasevich A, Victora CG, Lawlor DA, et al. Association of socioeconomic position with maternal pregnancy and infant health outcomes in birth cohort studies from Brazil and the UK. *Journal of Epidemiology & Community Health* 2012;66(2):127-35. doi: 10.1136/jech.2010.108605
- 17. Dibben C, Sigala M, Macfarlane A. Area deprivation, individual factors and low birth weight in England: is there evidence of an 'area effect'? *Journal of Epidemiology & Community Health* 2006;60(12):1053-59.
- 18. Clemens T, Dibben C. Living in stressful neighbourhoods during pregnancy: an observational study of crime rates and birth outcomes. *European Journal of Public Health* 2017;27(2):197-202.
- 19. Vinturache A, McKeating A, Daly N, et al. Maternal body mass index and the prevalence of spontaneous and elective preterm deliveries in an Irish obstetric population: a retrospective cohort study. *BMJ Open* 2017;7(10):e015258. doi: 10.1136/bmjopen-2016-015258
- 20. Snelgrove JW, Murphy KE. Preterm birth and social inequality: assessing the effects of material and psychosocial disadvantage in a UK birth cohort. *Acta Obstetricia et Gynecologica Scandinavica* 2015;94(7):766-75.
- 21. Poulsen G, Strandberg-Larsen K, Mortensen L, et al. Exploring Educational Disparities in Risk of Preterm Delivery: A Comparative Study of 12 European Birth Cohorts. *Paediatric and Perinatal Epidemiology* 2015;29(3):172-83.
- 22. Niedhammer I, Murrin C, O'Mahony D, et al. Explanations for social inequalities in preterm delivery in the prospective Lifeways cohort in the Republic of Ireland. European Journal of Public Health 2012;22(4):533-38.
- 23. Brick A, Layte R, Nolan A, et al. Differences in nulliparous caesarean section rates across models of care: a decomposition analysis. *BMC Health Serv Res* 2016:16:239-39. doi: 10.1186/s12913-016-1494-3
- 24. Essex HN, Green J, Baston H, et al. Which women are at an increased risk of a caesarean section or an instrumental vaginal birth in the UK: an exploration within the Millennium Cohort Study. *BJOG: An International Journal of Obstetrics & Gynaecology* 2013;120(6):732.
- 25. Patel RR, Peters TJ, Murphy DJ. Prenatal risk factors for Caesarean section. Analyses of the ALSPAC cohort of 12 944 women in England. *International Journal of Epidemiology* 2005;34(2):353-67.
- 26. Fairley L, Dundas R, Leyland AH. The influence of both individual and area based socioeconomic status on temporal trends in Caesarean sections in Scotland 1980-2000. *BMC Public Health* 2011;11(1):330-30.
- 27. Sinnott S-J, Layte R, Brick A, et al. Variation in induction of labour rates across Irish hospitals; a cross-sectional study. *The European Journal of Public Health* 2016;26(5):753-60.
- 28. Fitzpatrick KE, Sellers S, Spark P, et al. Incidence and risk factors for placenta accreta/increta/percreta in the UK: a national case-control study. *PLoS One* 2012;7(12):e52893.
- 29. Waterstone M, Bewley S, Wolfe C. Incidence and predictors of severe obstetric morbidity: case-control study. *BMJ* 2001;322(7294):1089-94.

- 30. Nair M, Kurinczuk JJ, Knight M. Ethnic variations in severe maternal morbidity in the UK– a case control study. *PLoS ONE* 2014;9(4):e95086.
- 31. Bush N, Nelson-Piercy C, Spark P, et al. Myocardial infarction in pregnancy and postpartum in the UK. *European Journal of Preventive Cardiology* 2013;20(1):12-20.
- 32. Scott CA, Bewley S, Rudd A, et al. Incidence, risk factors, management, and outcomes of stroke in pregnancy. *Obstetrics & Gynecology* 2012;120(2 Part 1):318-24.
- 33. Fitzpatrick K, Tuffnell D, Kurinczuk J, et al. Incidence, risk factors, management and outcomes of amniotic-fluid embolism: a population-based cohort and nested case—control study. *BJOG: An International Journal of Obstetrics & Gynaecology* 2015;123(1):100-09.
- 34. Sheridan E, Wright J, Small N, et al. Risk factors for congenital anomaly in a multiethnic birth cohort: an analysis of the Born in Bradford study. *The Lancet* 2013;382(9901):1350.

Supplementary appendix S12: Additional meta-analyses comparisons

# A. Stillbirth

# (i) Funnel plot



# (ii) Eggers test of publication bias

H0: beta1 = 0; no small-study effects

beta1 = 5.12

SE of beta1 = 1.702

z = 3.01

Prob > |z| = 0.0026

# (iii) Meta regression

Variable	Number of studies	Meta-regression residual I <sup>2</sup> (%)	Coefficient	P value
All studies	15			
Duration of data collection ≥10 years <10 years	9 6	98.79%	0.0222019	p=0.876
<b>Country</b> UK Ireland	10 5	98.75%	-0.1046551	p=0.471

Variable	Number of studies	Meta-regression residual I <sup>2</sup> (%)	Coefficient	P value
All studies	15			
Duration of data collection ≥10 years <10 years	9 6	98.79%	0.0222019	p=0.876
Region England and Wales Scotland Ireland	5 5 5	98.72%	-0.0069107	p=0.935
Date of data <2008 ≥2008	5 10	98.64%	0.064244	p=0.664
Sample size <100,000 100,001-200,000 200,001-1,000,000 >1,000,000	2 1 10 2	98.45%	0.0871454	p=0.268

# (iv) Sensitivity analysis

Lowest vs. Highest			
	OR	95% CI	
Overall effect size	1.61	(1.37-1.88)	Significant increase
Excluding ONS 1990-2001 (Partly skilled/unskilled manual)	1.61	(1.34-1.94)	
Excluding ONS 2002-2017 (Routine and manual)	1.63	(1.36-1.96)	
Excluding NPRS 2000-2006 (SEG-D)	1.65	(1.38-1.97)	
Excluding NPRS 2000-2006 (Farmers)	1.64	(1.37-1.96)	
Excluding NPRS 2000-2006 (Unemployed)	1.57	(1.32-1.86)	
Excluding NRS 1990-2000 (Partly skilled/unskilled manual)	1.65	(1.39-1.97)	
Excluding NRS 2001-2018 (Routine and manual)	1.71	(1.41-2.07)	Strongest association
Excluding NRS 2001-2018 (Never worked/unemployed)	1.50	(1.35-1.67)	Weakest association
Excluding Tuthill et al. 1999 (manual occupations)	1.58	(1.32-1.88)	

Intermediate vs. Highest			
	OR	95% CI	
Overall effect size	1.15	(1.06-1.25)	Significant increase
Excluding ONS 1990-2001 (Intermediate occupations)	1.12	(1.04-1.20)	Weakest association
Excluding ONS 2002-2017 (Intermediate occupations)	1.14	(1.03-1.27)	
Excluding NRS 1990-2000 (Intermediate occupations)	1.13	(1.02-1.25)	
Excluding NRS 2001-2018 (Intermediate occupations)	1.16	(1.05-1.28)	
Excluding NPRS 2000-2006 (SEG-B)	1.19	(1.11-1.27)	Strongest association
Excluding NPRS 2000-2006 (SEG-C)	1.15	(1.04-1.28)	

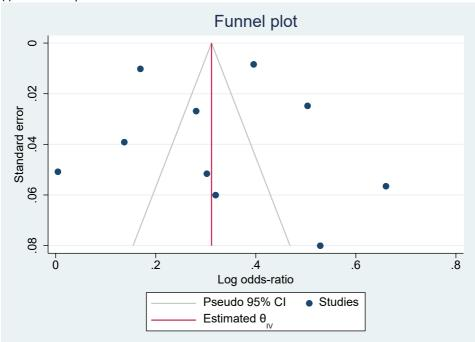
Pooled			
	OR	95% CI	
Overall effect size	1.40	(1.23-1.59)	Significant increase
Excluding ONS 1990-2001 (Partly skilled/unskilled manual)	1.38	(1.20-1.59)	
Excluding ONS 2002-2017 (Routine and manual)	1.39	(1.21-1.61)	
Excluding NPRS 2000-2006 (SEG-D)	1.40	(1.22-1.62)	
Excluding NPRS 2000-2006 (Farmers)	1.40	(1.22-1.61)	
Excluding NPRS 2000-2006 (Unemployed)	1.36	(1.20-1.55)	Weakest association
Excluding NRS 1990-2000 (Partly skilled/unskilled manual)	1.41	(1.22-1.62)	

Excluding NRS 2001-2018 (Routine and manual)	1.41	(1.21-1.65)	
Excluding NRS 2001-2018 (Never worked/unemployed)	1.33	(1.21-1.48)	
Excluding Tuthill et al. 1999 (manual occupations)	1.37	(1.20-1.56)	
Excluding ONS 1990-2001 (Intermediate occupations)	1.40	(1.22-1.62)	
Excluding ONS 2002-2017 (Intermediate occupations)	1.42	(1.23-1.63)	
Excluding NRS 1990-2000 (Intermediate occupations)	1.41	(1.23-1.62)	
Excluding NRS 2001-2018 (Intermediate occupations)	1.42	(1.24-1.63)	
Excluding NPRS 2000-2006 (SEG-B)	1.43	(1.26-1.63)	Strongest association
Excluding NPRS 2000-2006 (SEG-C)	1.42	(1.24-1.63)	

# **B.** Perinatal mortality

## (i) Funnel plots

Supplemental material



# (ii) Eggers test of publication bias

H0: beta1 = 0; no small-study effects

**beta1 = 1.99** SE of beta1 = 2.944z = 0.68

Prob > |z| = 0.4988

(iii) Meta regression

Variable	Number of studies	Meta-regression residual I <sup>2</sup> (%)	Coefficient	P value
All studies	10			
Duration of data collection ≥10 years <10 years	4 6	98.90%	0.0159509	p=0.905
Country UK Ireland	5 5	98.83%	-0.0885106	p=0.489
Date of data <2008 ≥2008	8 2	98.76%	0.0571051	p=0.723
Sample size <100,000 100,001-200,000 200,001-1,000,000 >1,000,000	2 1 5	98.52%	0.0764471	p=0.200

# (iv) Sensitivity analysis

Lowest vs. Highest			
	OR	95% CI	
Overall effect size	1.57	(1.41-1.74)	Significant increase
Excluding ONS 1990-2001 (Partly skilled/unskilled manual)	1.55	(1.36-1.77)	Weakest association
Excluding ONS 2002-2017 (Routine and manual)	1.59	(1.39-1.81)	
Excluding NPRS 2000-2006 (SEG-D)	1.61	(1.44-1.80)	Strongest association
Excluding NPRS 2000-2006 (Farmers)	1.60	(1.43-1.80)	
Excluding NPRS 2000-2006 (Unemployed)	1.50	(1.38-1.64)	
Excluding Tuthill et al. 1999 (Manual occupations)	1.55	(1.37-1.75)	

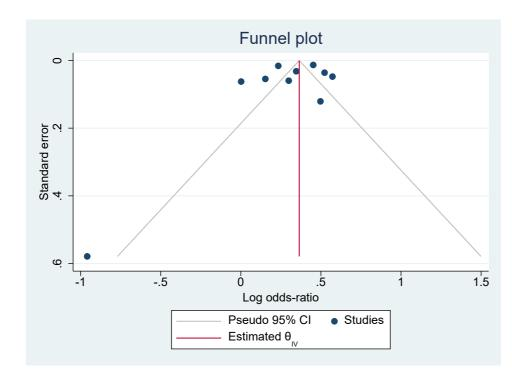
Intermediate vs. Highest			
	OR	95% CI	
Overall effect size	1.17	(1.05-1.30)	Significant increase
Excluding ONS 1990-2001 (Intermediate occupations)	1.12	(1.02-1.23)	Weakest association
Excluding ONS 2002-2017 (Intermediate occupations)	1.16	(0.99-1.35)	Change in significance
Excluding NPRS 2000-2006 (SEG-B)	1.22	(1.12-1.32)	Strongest association
Excluding NPRS 2000-2006 (SEG-C)	1.17	(1.01-1.36)	

Pooled			
	OR	95% CI	
Overall effect size	1.39	(1.23-1.57)	Significant increase
Excluding ONS 1990-2001 (Partly skilled/unskilled manual)	1.36	(1.19-1.55)	Weakest association
Excluding ONS 2002-2017 (Routine and manual)	1.38	(1.20-1.58)	
Excluding NPRS 2000-2006 (SEG-D)	1.39	(1.21-1.59)	
Excluding NPRS 2000-2006 (Farmers)	1.39	(1.21-1.59)	
Excluding NPRS 2000-2006 (Unemployed)	1.34	(1.20-1.49)	
Excluding Tuthill et al. 1999 (Manual occupations)	1.36	(1.20-1.54)	
Excluding ONS 1990-2001 (Intermediate occupations)	1.39	(1.22-1.60)	
Excluding ONS 2002-2017 (Intermediate occupations)	1.41	(1.24-1.61)	

Excluding NPRS 2000-2006 (SEG-B)	1.43	(1.29-1.60)	Strongest association
Excluding NPRS 2000-2006 (SEG-C)	1.42	(1.23-1.57)	

#### C. Neonatal mortality

### (i) Funnel plots



### (ii) Eggers test of publication bias

H0: beta1 = 0; no small-study effects

beta1 = -1.97

SE of beta1 = 1.025

z = -1.92

Prob > |z| = 0.0553

Variable	Number of studies	Meta-regression residual I <sup>2</sup> (%)	Coefficient	P value
All studies	10			
Region England and Wales Scotland	5 5	97.11%	0.1740229	p=0.169

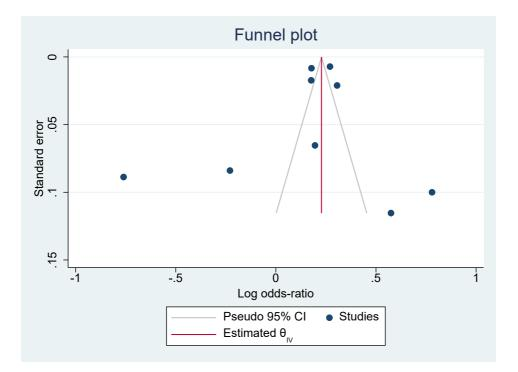
Variable	Number of studies	Meta-regression residual I <sup>2</sup> (%)	Coefficient	P value
All studies	10			
Date of data				
<2008	5			
≥2008	5	97.36%	0.0747126	p=0.586
Sample size				
<100,000	2			
100,001-200,000	1	96.89%	0.0672948	p=0.275
200,001-1,000,000	5			
>1,000,000	2			

Lowest vs. Highest			
	OR	95% CI	
Overall effect size	1.58	(1.44-1.74)	Significant increase
Excluding ONS 1990-2001 (Partly skilled/unskilled manual)	1.55	(1.37-1.75)	
Excluding ONS 2002-2017 (Routine and manual)	1.58	(1.38-1.80)	
Excluding NRS 1990-2000 (Partly skilled/unskilled manual)	1.65	(1.54-1.75)	Strongest association
Excluding NRS 2001-2018 (Routine and manual)	1.54	(1.39-1.70)	Weakest association
Excluding NRS 2001-2018 (Never worked/unemployed)	1.60	(1.46-1.75)	
Excluding Tuthill et al. 1999 (Manual occupations)	1.57	(1.41-1.76)	

Intermediate vs. Highest			
	OR	95% CI	
Overall effect size	1.21	(1.05-1.39)	Significant increase
Excluding ONS 1990-2001 (Intermediate occupations)	1.15	(1.01-1.31)	Weakest association
Excluding ONS 2002-2017 (Intermediate occupations)	1.19	(0.98-1.45)	Change in significance
Excluding NRS 1990-2000 (Intermediate occupations)	1.22	(1.01-1.48)	
Excluding NRS 2001-2018 (Intermediate occupations)	1.28	(1.16-1.42)	Strongest association

Pooled			
	OR	95% CI	
Overall effect size	1.38	(1.22-1.57)	Significant increase
Excluding ONS 1990-2001 (Partly skilled/unskilled manual)	1.35	(1.18-1.54)	
Excluding ONS 2002-2017 (Routine and manual)	1.36	(1.18-1.56)	
Excluding NRS 1990-2000 (Partly skilled/unskilled manual)	1.39	(1.20-1.60)	
Excluding NRS 2001-2018 (Routine and manual)	1.34	(1.19-1.52)	Weakest association
Excluding NRS 2001-2018 (Never worked/unemployed)	1.40	(1.24-1.59)	
Excluding Tuthill et al. 1999 (Manual occupations)	1.36	(1.19-1.56)	
Excluding ONS 1990-2001 (Intermediate occupations)	1.38	(1.19-1.59)	
Excluding ONS 2002-2017 (Intermediate occupations)	1.40	(1.22-1.61)	
Excluding NRS 1990-2000 (Intermediate occupations)	1.41	(1.24-1.61)	
Excluding NRS 2001-2018 (Intermediate occupations)	1.45	(1.30-1.61)	Strongest association

# D. Very low birthweight



H0: beta1 = 0; no small-study effects

beta1 = -0.13

SE of beta1 = 3.857

z = -0.03

Prob > |z| = 0.9722

#### (iii) Meta regression

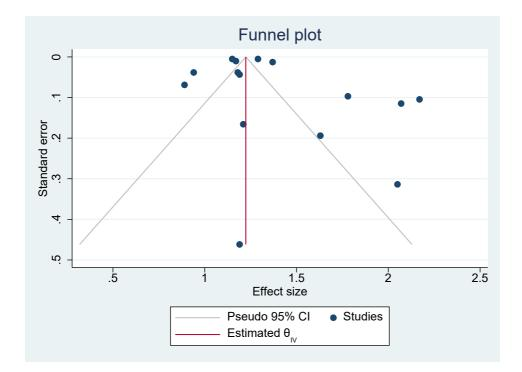
Variable	Number of studies	Meta-regression residual I <sup>2</sup> (%)	Coefficient	P value
All studies	9			
Region	_			
England and Wales Ireland	4 5	99.87%	0.1239938	p=0.689
Date of data	2	00.040/	0.0755050	0.007
<2008 ≥2008	2 7	99.84%	-0.0765068	p=0.837
Sample size				
<50,000	2			
50,001-200,000	3	99.86%	0.048005	p=0.718
200,001-1,000,000	1			
>1,000,000	3			

Lowest vs. Highest			
	OR	95% CI	
Overall effect size	1.26	(0.75-2.12)	Non-significant increase
ONS 1990-2001 (Partly skilled/unskilled manual)	1.24	(0.63-2.42)	
ONS 2002-2017 (Routine and manual)	1.25	(0.64-2.44)	
Excluding NPRS 2000-2006 (SEG-D)	1.59	(1.26-2.01)	Strongest association change
			in significance
Excluding NPRS 2000-2006 (Farmers)	1.16	(0.62-2.18)	
Excluding NPRS 2000-2006 (Unemployed)	1.10	(0.62-1.95)	Weakest association

Intermediate vs. Highest			
	OR	95% CI	
Overall effect size	1.09	(0.91-1.32)	Non-significant increase
Excluding ONS 1990-2001 (Intermediate occupations)	1.06	(0.81-1.38)	Weakest association
Excluding ONS 2002-2017 (Intermediate occupations)	1.06	(0.81-1.37)	
Excluding NPRS 2000-2006 (SEG-B)	1.19	(1.18-1.21)	Strongest association change in significance
Excluding NPRS 2000-2006 (SEG-C)	1.05	(0.82-1.36)	

Pooled			
	OR	95% CI	
Overall effect size	1.18	(0.89-1.57)	Non-significant increase
ONS 1990-2001 (Partly skilled/unskilled manual)	1.16	(0.84-1.60)	
ONS 2002-2017 (Routine and manual)	1.16	(0.84-1.61)	
Excluding NPRS 2000-2006 (SEG-D)	1.32	(1.08-1.60)	Strongest association change in significance
Excluding NPRS 2000-2006 (Farmers)	1.12	(0.83-1.52)	
Excluding NPRS 2000-2006 (Unemployed)	1.09	(0.83-1.44)	Weakest association
Excluding ONS 1990-2001 (Intermediate occupations)	1.18	(0.85-1.63)	
Excluding ONS 2002-2017 (Intermediate occupations)	1.18	(0.85-1.63)	
Excluding NPRS 2000-2006 (SEG-B)	1.24	(0.91-1.68)	
Excluding NPRS 2000-2006 (SEG-C)	1.17	(0.85-1.62)	

# E. Low birthweight



H0: beta1 = 0; no small-study effects

beta1 = 1.49

SE of beta1 = 1.007

z = 1.48

Prob > |z| = 0.1377

Variable	Number of studies	Meta-regression residual I <sup>2</sup> (%)	Coefficient	P value
All studies	15			
Country				
England and Wales	4			
Scotland	2	99.81%	-0.3516972	p=0.013
Ireland	9			
Date of data				
<2008	13			
≥2008	2	99.84%	0.2149837	p=0.486
22000	_	33.0470	0.2143037	p=0.400
Sample size				
<20,000	4			
20,001-100,000	6	99.85%	0.0850589	p=0.245
100,001-200,000	1			
200,001-1,000,000	1			

Variable	Number of studies	Meta-regression residual I <sup>2</sup> (%)	Coefficient	P value
All studies	15			
>1,000,000	3			
Duration of data collection ≥10 years <10 years	4 11	99.86%	-0.2243581	p=0.342

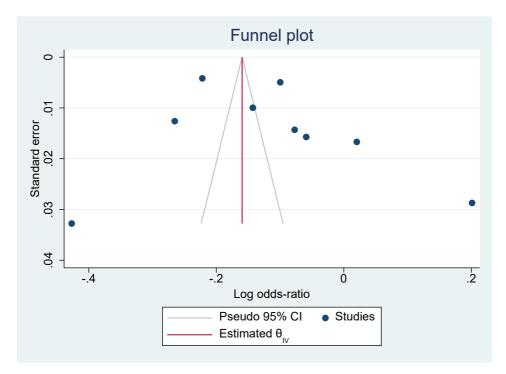
Lowest vs. Highest			
	OR	95% CI	
Overall effect size	1.55	(1.24-1.86)	Significant increase
Excluding ONS 1990-2001 (Partly skilled/unskilled manual)	1.58	(1.22-1.93)	
Excluding data set 2 Excluding ONS 2002-2017 (Routine	1.59	(1.24-1.94)	
and manual)			
Excluding NPRS 2000-2006 (SEG-D)	1.60	(1.26-1.94)	
Excluding NPRS 2000-2006 (Farmers)	1.64	(1.35-1.94)	Strongest association
Excluding NPRS 2000-2006 (Unemployes)	1.52	(1.17-1.87)	
Excluding McAvoy et al. 2006 (SEG-D)	1.51	(1.18-1.83)	
Excluding McAvoy et al. 2006 (Farmers)	1.58	(1.25-1.91)	
Excluding Fairley & Leyland 2006 (Unskilled)	1.48	(1.16-1.80)	
Excluding Fairley & Leyland 2006 (Semi-skilled)	1.46	(1.16-1.77)	Weakest association

Intermediate vs. Highest			
	OR	95% CI	
Overall effect size	1.16	(1.04-1.28)	Significant reduction
Excluding ONS 1990-2001 (Intermediate occupations)	1.17	(0.99-1.34)	Change in significance
Excluding ONS 2002-2017 (Intermediate occupations)	1.17	(1.00-1.35)	Strongest association
Excluding NPRS 2000-2006 (SEG-C)	1.16	(0.99-1.33)	Change in significance
Excluding NPRS 2000-2006 (SEG-B)	1.16	(1.14-1.18)	
Excluding McAvoy et al. 2006 (SEG-C)	1.12	(1.02-1.22)	Weakest association
Excluding McAvoy et al. 2006 (SEG-B)	1.16	(1.02-1.30)	

Pooled			
	OR	95% CI	
Overall effect size	1.40	(1.19-1.61)	Significant increase
Excluding ONS 1990-2001 (Intermediate occupations)	1.41	(1.18-1.63)	
Excluding ONS 2002-2017 (Intermediate occupations)	1.41	(1.19-1.64)	
Excluding NPRS 2000-2006 (SEG-C)	1.42	(1.19-1.64)	
Excluding NPRS 2000-2006 (SEG-B)	1.44	(1.23-1.65)	
Excluding McAvoy et al. 2006 (SEG-C)	1.37	(1.16-1.59)	
Excluding McAvoy et al. 2006 (SEG-B)	1.37	(1.16-1.58)	
Excluding ONS 1990-2001 (Partly skilled/unskilled manual)	1.41	(1.19-1.63)	
Excluding data set 2 Excluding ONS 2002-2017 (Routine and manual)	1.35	(1.15-1.55)	
Excluding NPRS 2000-2006 (SEG-D)	1.34	(1.15-1.53)	Weakest association
Excluding NPRS 2000-2006 (Farmers)	1.42	(1.20-1.65)	
Excluding NPRS 2000-2006 (Unemployes)	1.42	(1.20-1.65)	
Excluding McAvoy et al. 2006 (SEG-D)	1.42	(1.20-1.65)	
Excluding McAvoy et al. 2006 (Farmers)	1.44	(1.22-1.65)	Strongest association
Excluding Fairley & Leyland 2006 (Unskilled)	1.39	(1.17-1.61)	·
Excluding Fairley & Leyland 2006 (Semi-skilled)	1.42	(1.19-1.64)	<u>-</u>

#### F Macrosomia

### (i) Funnel plots



### (ii) Eggers test of publication bias

H0: beta1 = 0; no small-study effects

beta1 = 0.83

SE of beta1 = 6.880

z = 0.12

Prob > |z| = 0.9035

Variable	Number of studies	Meta-regression residual I <sup>2</sup> (%)	Coefficient	P value
All studies	9			
Region England and Wales Ireland	4 5	99.72%	-0.1149132	p=0.332
Date of data <2008 ≥2008	4 5	99.72%	0.540361	p=0.717

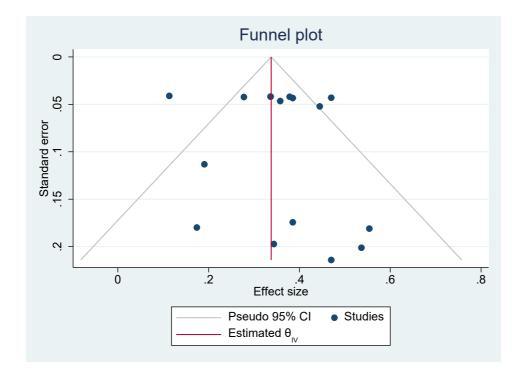
Variable	Number of studies	Meta-regression residual I <sup>2</sup> (%)	Coefficient	P value
All studies	9			
Sample size <100,000 100,001-200,000 200,001-1,000,000 >1,000,000	3 2 2 2	99.72%	0.411906	p=0.429

Lowest vs. Highest			
	OR	95% CI	
Overall effect size	0.86	(0.70-1.05)	Non-significant reduction
Excluding ONS 1990-2001 (Partly skilled/unskilled manual)	0.88	(0.68-1.14)	
Excluding ONS 2002-2017 (Routine and manual)	0.87	(0.67-1.14)	
Excluding NPRS 2000-2006 (SEG-D)	0.84	(0.64-1.09)	
Excluding NPRS 2000-2006 (Farmers)	0.78	(0.68-0.91)	Strongest association change in significance
Excluding NPRS 2000-2006 (Unemployed)	0.92	(0.75-1.13)	Weakest association

Intermediate vs. Highest			
	OR	95% CI	
Overall effect size	0.93	(0.87-0.99)	Significant reduction
Excluding ONS 1990-2001 (Intermediate occupations)	0.95	(0.88-1.02)	Weakest association change in
			significance
Excluding ONS 2002-2017 (Intermediate occupations)	0.93	(0.85-1.03)	Change in significance
Excluding NPRS 2000-2006 (SEG-C)	0.93	(0.84-1.02)	Change in significance
Excluding NPRS 2000-2006 (SEG-B)	0.90	(0.87-0.93)	Strongest association

Pooled			
	OR	95% CI	
Overall effect size	0.89	(0.79-0.99)	Significant reduction
Excluding ONS 1990-2001 (Partly skilled/unskilled manual)	0.90	(0.80-1.02)	Change in significance
Excluding ONS 2002-2017 (Routine and manual)	0.90	(0.79-1.02)	Change in significance
Excluding NPRS 2000-2006 (SEG-D)	0.88	(0.77-1.00)	Change in significance
Excluding NPRS 2000-2006 (Farmers)	0.85	(0.78-0.94)	Strongest association
Excluding NPRS 2000-2006 (Unemployed)	0.92	(0.83-1.03)	Weakest association change in significance
Excluding ONS 1990-2001 (Intermediate occupations)	0.89	(0.78-1.01)	Change in significance
Excluding ONS 2002-2017 (Intermediate occupations)	0.89	(0.78-1.01)	Change in significance
Excluding NPRS 2000-2006 (SEG-C)	0.88	(0.77-1.01)	Change in significance
Excluding NPRS 2000-2006 (SEG-B)	0.87	(0.77-0.99)	

## G. Preterm birth



H0: beta1 = 0; no small-study effects

beta1 = 0.35

SE of beta1 = 0.617

z = 0.56

Prob > |z| = 0.5728

#### (iii) Meta regression

Variable	Number of studies	Meta-regression residual I <sup>2</sup> (%)	Coefficient	P value
All studies	16			
Date of data <2001 ≥2001	10 6	72.67%	-0.0699759	p=0.448
Sample size <10,000 10,000-50,000 50,001-70,000 >70,000	6 2 3 5	65.32%	-0.0393863	p=0.075

Lowest vs. Highest			
	OR	95% CI	

Overall effect size	1.51	(1.42-1.60)	Significant increase
Excluding Fairley & Leyland 2006 (Semi-skilled, 1990-	1.54	(1.45-1.64)	Strongest association
1994)			
Excluding Fairley & Leyland 2006 (Unskilled, 1990-	1.53	(1.42-1.65)	
1994)			
Excluding Fairley & Leyland 2006 (Semi-skilled, 1995-	1.47	(1.38-1.56)	Weakest association
2000)			
Excluding Fairley & Leyland 2006 (Unskilled, 1995-	1.49	(1.39-1.61)	
2000)			
Excluding Clemens & Dibben 2017 (Partly skilled)	1.50	(1.41-1.60)	
Excluding Clemens & Dibben 2017 (Unskilled)	1.50	(1.41-1.60)	
Excluding Clemens & Dibben 2017 (Unemployed)	1.50	(1.41-1.60)	

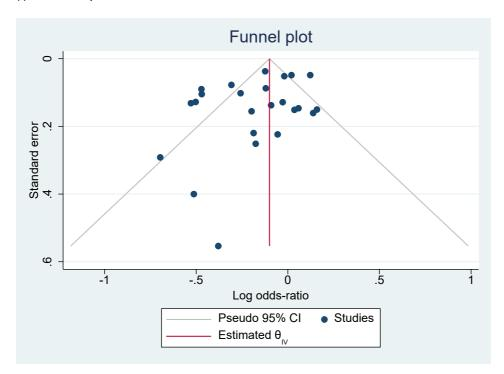
Intermediate vs. Highest			
	OR	95% CI	
Overall effect size	1.34	(1.23-1.45)	Significant increase
Excluding Fairley & Leyland 2006 (Managerial/technical, 1990-1994)	1.40	(1.34-1.46)	Strongest association
Excluding Fairley & Leyland 2006 (Skilled non- manual, 1990-1994)	1.32	(1.21-1.45)	
Excluding Fairley & Leyland 2006 (Skilled manual, 1990-1994)	1.34	(1.22-1.47)	
Excluding Fairley & Leyland 2006 (Managerial/technical, 1995-2000)	1.35	(1.24-1.47)	
Excluding Fairley & Leyland 2006 (Skilled non-manual, 1995-2000)	1.31	(1.20-1.43)	Weakest association
Excluding Fairley & Leyland 2006 (Skilled manual, 1995-2000)	1.31	(1.20-1.43)	Weakest association
Excluding Clemens & Dibben 2017 (Managerial/technical)	1.34	(1.24-1.46)	
Excluding Clemens & Dibben 2017 (Skilled non-manual)	1.33	(1.22-1.44)	
Excluding Clemens & Dibben 2017 (Skilled manual)	1.33	(1.23-1.45)	

Pooled			
	OR	95% CI	
Overall effect size	1.41	(1.33-1.50)	Significant increase
Excluding Fairley & Leyland 2006 (Semi-skilled, 1990-1994)	1.41	(1.32-1.51)	
Excluding Fairley & Leyland 2006 (Unskilled, 1990- 1994)	1.41	(1.32-1.50)	
Excluding Fairley & Leyland 2006 (Semi-skilled, 1995-2000)	1.39	(1.31-1.48)	Weakest association
Excluding Fairley & Leyland 2006 (Unskilled, 1995-2000)	1.40	(1.31-1.49)	
Excluding Clemens & Dibben 2017 (Partly skilled)	1.40	(1.31-1.49)	
Excluding Clemens & Dibben 2017 (Unskilled)	1.41	(1.32-1.50)	
Excluding Clemens & Dibben 2017 (Unemployed)	1.40	(1.32-1.49)	
Excluding Fairley & Leyland 2006 (Managerial/technical, 1990-1994)	1.44	(1.39-1.50)	Strongest association
Excluding Fairley & Leyland 2006 (Skilled non-manual, 1990-1994)	1.41	(1.32-1.51)	
Excluding Fairley & Leyland 2006 (Skilled manual, 1990-1994)	1.42	(1.33-1.51)	
Excluding Fairley & Leyland 2006 (Managerial/technical, 1995-2000)	1.42	(1.34-1.51)	
Excluding Fairley & Leyland 2006 (Skilled non-manual, 1995-2000)	1.40	(1.32-1.50)	

Excluding Fairley & Leyland 2006 (Skilled manual,	1.41	(1.32-1.50)	
1995-2000)			
Excluding Clemens & Dibben 2017	1.42	(1.33-1.50)	
(Managerial/technical)			
Excluding Clemens & Dibben 2017 (Skilled non-	1.41	(1.33-1.50)	
manual)			
Excluding Clemens & Dibben 2017 (Skilled manual)	1.41	(1.33-1.50)	

## H. Emergency Caesarean section

#### (i) Funnel plots



### (ii) Eggers test of publication bias

H0: beta1 = 0; no small-study effects

beta1 = -0.73

SE of beta1 = 0.645

z = -1.13

Prob > |z| = 0.2589

Variable	Number of studies	Meta-regression residual I <sup>2</sup> (%)	Coefficient	P value
All studies	24			
<b>Region</b> UK-wide England	12 5	81.36%	-0.001076	p=0.978

Variable	Number of studies	Meta-regression residual I <sup>2</sup> (%)	Coefficient	P value
All studies	24			
Scotland Ireland	2 5			
Date of data <2000 ≥2000	7 17	78.04%	-0.930236	p=0.406
Sample size <2,000 2,000-5,999 >6,000 Unknown	6 11 5 2	75.66%	0.1087516	p=0.024

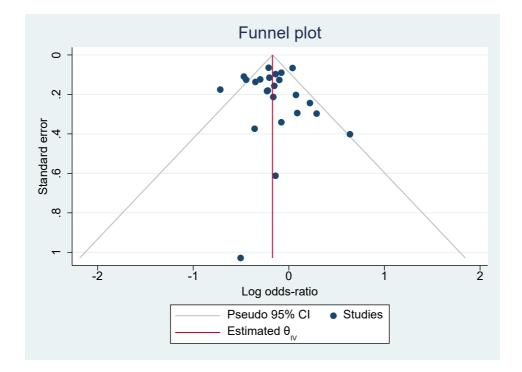
Lowest vs. Highest			
	OR	95% CI	
Overall effect size	0.79	(0.68-0.92)	Significant reduction
Excluding Brick et al. 2016 (SEG-D)	0.79	(0.67-0.94)	
Excluding Brick et al. 2016 (Farmers)	0.79	(0.68-0.93)	
Excluding Brick et al. 2016 (Unemployed)	0.81	(0.69-0.95)	Weakest association
Excluding Essex et al. 2013 (Lower	0.81	(0.69-0.95)	Weakest association
supervisory/technical, primips)			
Excluding Essex et al. 2013 (Semi-routine, primips)	0.81	(0.69-0.95)	Weakest association
Excluding Essex et al. 2013 (Routine, primips)	0.81	(0.69-0.95)	Weakest association
Excluding Essex et al. 2013 (Lower	0.77	(0.66-0.90)	
supervisory/technical, multips)			
Excluding Essex et al. 2013 (Semi-routine, multips)	0.78	(0.66-0.92)	
Excluding Essex et al. 2013 (Routine, multips)	0.77	(0.66-0.91)	
Excluding Patel et al. 2005 (Skilled manual)	0.81	(0.69-0.94)	Weakest association
Excluding Patel et al. 2005 (Partly skilled)	0.79	(0.67-0.93)	
Excluding Patel et al. 2005 (Unskilled)	0.80	(0.68-0.93)	
Excluding Fairley et al. 2011 (Bottom of social	0.76	(0.65-0.89)	Strongest association
hierarchy, 1990-1991)			
Excluding Fairley et al. 2011 (Bottom of social	0.77	(0.65-0.90)	
hierarchy, 1999-2000)			

Intermediate vs. Highest			
	OR	95% CI	
Overall effect size	0.91	(0.86-0.97)	Significant reduction
Excluding Brick et al. 2016 (SEG-B)	0.89	(0.84-0.94)	Strongest association
Excluding Brick et al. 2016 (SEG-C)	0.93	(0.86-1.01)	Weakest association change in
			significance
Excluding Essex et al. 2013 (Lower	0.92	(0.85-0.99)	
managerial/professional, primips)			
Excluding Essex et al. 2013 (Intermediate, primips)	0.93	(0.87-0.99)	Weakest association
Excluding Essex et al. 2013 (Small employer/self-	0.92	(0.86-0.98)	
employed, primips)			
Excluding Essex et al. 2013 (Lower	0.91	(0.85-0.97)	
managerial/professional, multips)			
Excluding Essex et al. 2013 (Intermediate, multips)	0.91	(0.85-0.97)	

Excluding Essex et al. 2013 (Small employer/self-	0.91	(0.85-0.96)	
employed, multips)			
Excluding Patel et al. 2005 (Managerial/clerical)	0.91	(0.86-0.97)	
Excluding Patel et al. 2005 (Skilled non-manual)	0.92	(0.86-0.98)	

Pooled			
	OR	95% CI	
Overall effect size	0.85	(0.77-0.93)	Significant reduction
Excluding Brick et al. 2016 (SEG-D)	0.86	(0.78-0.95)	
Excluding Brick et al. 2016 (Farmers)	0.85	(0.77-0.94)	
Excluding Brick et al. 2016 (Unemployed)	0.87	(0.79-0.95)	Weakest association
Excluding Essex et al. 2013 (Lower	0.87	(0.79-0.95)	Weakest association
supervisory/technical, primips)			
Excluding Essex et al. 2013 (Semi-routine, primips)	0.86	(0.79-0.95)	
Excluding Essex et al. 2013 (Routine, primips)	0.86	(0.79-0.95)	
Excluding Essex et al. 2013 (Lower	0.84	(0.76-0.92)	
supervisory/technical, multips)		1	
Excluding Essex et al. 2013 (Semi-routine, multips)	0.85	(0.77-0.94)	
Excluding Essex et al. 2013 (Routine, multips)	0.84	(0.76-0.93)	
Excluding Patel et al. 2005 (Skilled manual)	0.86	(0.78-0.94)	
Excluding Patel et al. 2005 (Partly skilled)	0.85	(0.77-0.94)	
Excluding Patel et al. 2005 (Unskilled)	0.85	(0.78-0.94)	
Excluding Fairley et al. 2011 (Bottom of social	0.83	(0.76-0.92)	Strongest association
nierarchy, 1990-1991)			
Excluding Fairley et al. 2011 (Bottom of social	0.84	(0.76-0.93)	
nierarchy, 1999-2000)			
excluding Brick et al. 2016 (SEG-B)	0.84	(0.76-0.93)	
excluding Brick et al. 2016 (SEG-C)	0.85	(0.77-0.94)	
Excluding Essex et al. 2013 (Lower	0.85	(0.77-0.94)	
managerial/professional, primips)			
excluding Essex et al. 2013 (Intermediate, primips)	0.85	(0.77-0.94)	
Excluding Essex et al. 2013 (Small employer/self-	0.85	(0.77-0.94)	
employed, primips)			
xcluding Essex et al. 2013 (Lower	0.84	(0.77-0.93)	
managerial/professional, multips)			
Excluding Essex et al. 2013 (Intermediate, multips)	0.84	(0.76-0.93)	
Excluding Essex et al. 2013 (Small employer/self-	0.84	(0.76-0.92)	
employed, multips)			
Excluding Patel et al. 2005 (Managerial/clerical)	0.85	(0.77-0.93)	
Excluding Patel et al. 2005 (Skilled non-manual)	0.85	(0.77-0.94)	

#### I. Elective Caesarean section



H0: beta1 = 0; no small-study effects

beta1 = 0.53

SE of beta1 = 0.523

z = 1.01

Prob > |z| = 0.3143

Variable	Number of studies	Meta-regression residual I <sup>2</sup> (%)	Coefficient	P value
All studies	24			
Region				
UK-wide	12			
England	5	55.35%	-0.0127273	p=0.734
Scotland	2			
Ireland	5			
Date of data				
<2000	7	31.46%	-0.293962	p=0.004
≥2000	17			-
Sample size				
<2,000	6			
2,000-5,999	13	53.53%	0.0038794	p=0.948
>6,000	3			
Unknown	2			

Lowest vs. Highest			
	OR	95% CI	
Overall effect size	0.78	(0.67-0.91)	Significant reduction
Excluding Brick et al. 2016 (SEG-D)	0.79	(0.66-0.94)	
Excluding Brick et al. 2016 (Farmers)	0.78	(0.67-0.91)	
Excluding Brick et al. 2016 (Unemployed)	0.81	(0.70-0.94)	Weakest association
Excluding Essex et al. 2013 (Lower	0.76	(0.65-0.89)	
supervisory/technical, primips)			
Excluding Essex et al. 2013 (Semi-routine, primips)	0.78	(0.66-0.92)	
Excluding Essex et al. 2013 (Routine, primips)	0.77	(0.66-0.92)	
Excluding Essex et al. 2013 (Lower	0.79	(0.66-0.93)	
supervisory/technical, multips)			
Excluding Essex et al. 2013 (Semi-routine, multips)	0.80	(0.68-0.95)	
Excluding Essex et al. 2013 (Routine, multips)	0.80	(0.67-0.94)	
Excluding Patel et al. 2005 (Skilled manual)	0.78	(0.67-0.91)	
Excluding Patel et al. 2005 (Partly skilled)	0.77	(0.66-0.91)	
Excluding Patel et al. 2005 (Unskilled)	0.76	(0.65-0.88)	
Excluding Fairley et al. 2011 (Bottom of social	0.73	(0.64-0.84)	Strongest association
hierarchy, 1990-1991)			
Excluding Fairley et al. 2011 (Bottom of social	0.78	(0.66-0.91)	
hierarchy, 1999-2000)			

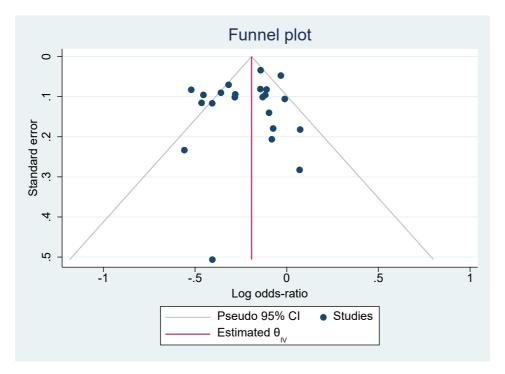
Intermediate vs. Highest			
	OR	95% CI	
Overall effect size	0.87	(0.81-0.93)	Significant reduction
Excluding Brick et al. 2016 (SEG-B)	0.86	(0.79-0.93)	Strongest association
Excluding Brick et al. 2016 (SEG-C)	0.90	(0.82-0.98)	Weakest association
Excluding Essex et al. 2013 (Lower managerial/professional, primips)	0.87	(0.81-0.94)	
Excluding Essex et al. 2013 (Intermediate, primips)	0.87	(0.81-0.94)	
Excluding Essex et al. 2013 (Small employer/self-employed, primips)	0.86	(0.80-0.93)	Strongest association
Excluding Essex et al. 2013 (Lower managerial/professional, multips)	0.87	(0.80-0.94)	
Excluding Essex et al. 2013 (Intermediate, multips)	0.87	(0.81-0.94)	
Excluding Essex et al. 2013 (Small employer/self-employed, multips)	0.86	(0.80-0.93)	Strongest association
Excluding Patel et al. 2005 (Managerial/clerical)	0.86	(0.80-0.93)	Strongest association
Excluding Patel et al. 2005 (Skilled non-manual)	0.86	(0.80-0.93)	Strongest association

Pooled			
	OR	95% CI	
Overall effect size	0.83	(0.76-0.91)	Significant reduction
Excluding Brick et al. 2016 (SEG-D)	0.84	(0.77-0.92)	
Excluding Brick et al. 2016 (Farmers)	0.83	(0.76-0.91)	
Excluding Brick et al. 2016 (Unemployed)	0.85	(0.78-0.91)	Weakest association
Excluding Essex et al. 2013 (Lower	0.83	(0.75-0.90)	
supervisory/technical, primips)			
Excluding Essex et al. 2013 (Semi-routine, primips)	0.83	(0.76-0.92)	
Excluding Essex et al. 2013 (Routine, primips)	0.83	(0.76-0.91)	
Excluding Essex et al. 2013 (Lower	0.84	(0.76-0.92)	
supervisory/technical, multips)			
Excluding Essex et al. 2013 (Semi-routine, multips)	0.85	(0.78-0.93)	Weakest association
Excluding Essex et al. 2013 (Routine, multips)	0.85	(0.77-0.93)	Weakest association
Excluding Patel et al. 2005 (Skilled manual)	0.83	(0.76-0.91)	
Excluding Patel et al. 2005 (Partly skilled)	0.83	(0.76-0.91)	

Excluding Patel et al. 2005 (Unskilled)	0.82	(0.75-0.90)	
Excluding Fairley et al. 2011 (Bottom of social	0.81	(0.75-0.89)	Strongest association
hierarchy, 1990-1991)			
Excluding Fairley et al. 2011 (Bottom of social	0.83	(0.76-0.91)	
hierarchy, 1999-2000)			
Excluding Brick et al. 2016 (SEG-B)	0.83	(0.75-0.91)	
Excluding Brick et al. 2016 (SEG-C)	0.84	(0.76-0.92)	
Excluding Essex et al. 2013 (Lower	0.83	(0.76-0.91)	
managerial/professional, primips)			
Excluding Essex et al. 2013 (Intermediate, primips)	0.83	(0.76-0.92)	
Excluding Essex et al. 2013 (Small employer/self-	0.82	(0.75-0.90)	
employed, primips)			
Excluding Essex et al. 2013 (Lower	0.83	(0.75-0.92)	
managerial/professional, multips)			
Excluding Essex et al. 2013 (Intermediate, multips)	0.83	(0.76-0.92)	
Excluding Essex et al. 2013 (Small employer/self-	0.83	(0.75-0.91)	
employed, multips)			
Excluding Patel et al. 2005 (Managerial/clerical)	0.84	(0.77-0.92)	
Excluding Patel et al. 2005 (Skilled non-manual)	0.83	(0.76-0.91)	

#### J. Any Caesarean section

#### (i) Funnel plots



### (ii) Eggers test of publication bias

H0: beta1 = 0; no small-study effects beta1 = 0.04 SE of beta1 = 0.694 z = 0.06 Prob > |z| = 0.9487

# (iii) Meta regression

Variable	Number of studies	Meta-regression residual I <sup>2</sup> (%) Coefficient		P value
All studies	22			
Region UK-wide England Ireland	12 5 5	70.07%	-0.0006176	p=0.984
Date of data <2000 ≥2000	5 17	70.32%	-0.1330593	p=0.264
Sample size <2,000 2,000-5,999 >6,000	6 11 5	69.8%	0.0194146	p=0.738

Lowest vs. Highest			
	OR	95% CI	
Overall effect size	0.70	(0.65-0.76)	Significant reduction
Excluding Brick et al. 2016 (SEG-D)	0.70	(0.63-0.77)	
Excluding Brick et al. 2016 (Farmers)	0.70	(0.65-0.76)	
Excluding Brick et al. 2016 (Unemployed)	0.72	(0.67-0.77)	Weakest association
Excluding Essex et al. 2013 (Lower	0.71	(0.64-0.77)	
supervisory/technical, primips)			
Excluding Essex et al. 2013 (Semi-routine, primips)	0.71	(0.65-0.78)	
Excluding Essex et al. 2013 (Routine, primips)	0.71	(0.65-0.78)	
Excluding Essex et al. 2013 (Lower	0.68	(0.64-0.73)	Strongest association
supervisory/technical, multips)			
Excluding Essex et al. 2013 (Semi-routine, multips)	0.70	(0.64-0.77)	
Excluding Essex et al. 2013 (Routine, multips)	0.70	(0.64-0.76)	
Excluding Patel et al. 2005 (Skilled manual)	0.71	(0.65-0.77)	
Excluding Patel et al. 2005 (Partly skilled)	0.69	(0.64-0.75)	
Excluding Patel et al. 2005 (Unskilled)	0.70	(0.64-0.75)	

Intermediate vs. Highest			
	OR	95% CI	
Overall effect size	0.90	(0.85-0.90)	Significant reduction
Excluding Brick et al. 2016 (SEG-B)	0.87	(0.83-0.92)	Strongest association
Excluding Brick et al. 2016 (SEG-C)	0.91	(0.85-0.97)	Weakest association
Excluding Essex et al. 2013 (Lower	0.90	(0.85-0.96)	
managerial/professional, primips)			
Excluding Essex et al. 2013 (Intermediate, primips)	0.91	(0.86-0.96)	
Excluding Essex et al. 2013 (Small employer/self-	0.90	(0.85-0.95)	Weakest association
employed, primips)			
Excluding Essex et al. 2013 (Lower	0.90	(0.85-0.95)	
managerial/professional, multips)			
Excluding Essex et al. 2013 (Intermediate, multips)	0.90	(0.85-0.95)	
Excluding Essex et al. 2013 (Small employer/self-	0.89	(0.84-0.94)	
employed, multips)			
Excluding Patel et al. 2005 (Managerial/clerical)	0.89	(0.85-0.94)	
Excluding Patel et al. 2005 (Skilled non-manual)	0.90	(0.85-0.95)	

Pooled			
	OR	95% CI	
Overall effect size		(0.74-0.86)	Significant reduction
Excluding Brick et al. 2016 (SEG-D)	0.81	(0.74-0.87)	
Excluding Brick et al. 2016 (Farmers)	0.80	(0.74-0.86)	
Excluding Brick et al. 2016 (Unemployed)	0.82	(0.76-0.87)	Weakest association
Excluding Essex et al. 2013 (Lower	0.81	(0.75-0.87)	
supervisory/technical, primips)			
Excluding Essex et al. 2013 (Semi-routine, primips)	0.81	(0.75-0.87)	
Excluding Essex et al. 2013 (Routine, primips)	0.81	(0.75-0.87)	
Excluding Essex et al. 2013 (Lower	0.80	(0.74-0.86)	
supervisory/technical, multips)			
Excluding Essex et al. 2013 (Semi-routine, multips)	0.81	(0.75-0.87)	
Excluding Essex et al. 2013 (Routine, multips)	0.80	(0.74-0.87)	
Excluding Patel et al. 2005 (Skilled manual)	0.81	(0.75-0.87)	
Excluding Patel et al. 2005 (Partly skilled)	0.80	(0.74-0.86)	
Excluding Patel et al. 2005 (Unskilled)	0.80	(0.74-0.86)	
Excluding Brick et al. 2016 (SEG-B)	0.80	(0.73-0.85)	
Excluding Brick et al. 2016 (SEG-C)	0.80	(0.73-0.86)	
Excluding Essex et al. 2013 (Lower	0.80	(0.74-0.86)	
managerial/professional, primips)			
Excluding Essex et al. 2013 (Intermediate, primips)	0.80	(0.74-0.87)	
Excluding Essex et al. 2013 (Small employer/self-	0.80	(0.74-0.86)	
employed, primips)			
Excluding Essex et al. 2013 (Lower	0.79	(0.73-0.86)	Strongest association
managerial/professional, multips)			
Excluding Essex et al. 2013 (Intermediate, multips)	0.80	(0.74-0.86)	
Excluding Essex et al. 2013 (Small employer/self-	0.79	(0.73-0.85)	Strongest association
employed, multips)			
Excluding Patel et al. 2005 (Managerial/clerical)	0.79	(0.74-0.86)	Strongest association
Excluding Patel et al. 2005 (Skilled non-manual)	0.80	(0.74-0.86)	

### Supplementary appendix S13: Quality of evidence assessed using GRADE for occupation/social class and adverse pregnancy outcomes

Outcome	Number	Study design	Quality assessments						Quality
	of		Risk of bias	Inconsistency	Indirectness	Imprecision	Publication	Other <sup>1</sup>	1
	studies						bias		
Stillbirth	5	Observational	Not serious	Serious <sup>2</sup>	Not serious	Not serious	Serious <sup>3</sup>	Large effect <sup>4</sup>	⊕⊖⊝⊝ Very low
Neonatal mortality	3	Observational	Not serious	Serious <sup>2</sup>	Not serious	Not serious	Not serious	Large effect <sup>4</sup>	$\oplus \oplus \ominus \ominus$ Low
Perinatal mortality	3	Observational	Not serious	Serious <sup>2</sup>	Not serious	Not serious	Not serious	Large effect <sup>4</sup>	$\oplus \oplus \ominus \ominus$ Low
Preterm birth	4	Observational	Serious <sup>5</sup>	Serious <sup>2</sup>	Not serious	Not serious	Not serious	Confounding factors <sup>6</sup>	⊕⊖⊖⊖ Very low
Maternal mortality	1	Observational	Not serious	Not serious	Not serious	Serious <sup>7</sup>	Not serious	Confounding factors <sup>8</sup>	⊕⊕⊖⊖ Low
Low birth weight	6	Observational	Not serious	Serious <sup>2</sup>	Not serious	Not serious	Not serious	Large effect <sup>4</sup>	⊕⊕⊝⊝ Low
Caesarean delivery	4	Observational	Serious <sup>8</sup>	Serious <sup>2</sup>	Not serious	Not serious	Not serious	Confounding factors <sup>9</sup>	⊕⊕⊝⊝ Low

The quality of evidence was assessed using the GRADE approach.

Explanations: GRADE Working Group grades of evidence.

High quality: We are very confident that the true effect lies close to that of the estimate of the effect.

Moderate quality: We are moderately confident in the effect estimate: The true effect is likely to be close to the estimate of the effect, but there is a possibility that it is markedly different.

Low quality: Our confidence in the effect estimate is limited: The true effect may be markedly different from the estimate of the effect.

Very low quality: We have very little confidence in the effect estimate: The true effect is likely to be markedly different from the estimate of effect.

#### Footnote:

- <sup>1</sup> Observational studies starting at low can be upgraded based on 3 criteria: large effect, dose-response effect and "Effect of all plausible confounding factors would be to reduce the effect (where an effect is observed) or suggest a spurious effect (when no effect is observed)".
- <sup>2</sup> Downgraded for serious inconsistency: Heterogeneity was high for all meta-analyses and was not explained by any of the factors included in meta-regression.
- <sup>3</sup> Downgraded for serious publication bias: Egger's test and funnel plots showed significant effects of publication bias.
- <sup>4</sup> Upgraded for large effect. Included studies represent large national datasets comprising all births clear effect linking occupational inequalities (particularly lowest versus highest) to adverse pregnancy outcomes.
- <sup>5</sup> Downgraded for serious risk of bias: The two larger studies were identified as having a moderate risk of bias according to the Newcastle-Ottawa scale.
- <sup>6</sup> Upgraded for inclusion of of all plausible confounding factors. Two of the four studies accounted for confounding variables, including the largest study (Fairley and Leyland 2006).
- <sup>7</sup> Downgraded by one level due to imprecision: single small study comprising 3,458 participants.
- <sup>8</sup> Downgraded for serious risk of bias: Two of the four studies were identified as having a moderate risk of bias according to the Newcastle-Ottawa scale.
- <sup>9</sup> Upgraded for inclusion of of all plausible confounding factors. Two of the four studies accounted for confounding variables (Essex et al. 2013 and Fairley et al. 2011).