BMJ Open Virtual reality-based distraction for intravenous insertion-related distress in children: a study protocol for a randomised controlled trial

Samina Ali , ¹ Manasi Rajagopal, ¹ Jennifer Stinson, ² Keon Ma, ³ Ben Vandermeer, ⁴ Bailey Felkar, ⁵ Kurt Schreiner, ⁶ Amanda Proctor, ⁷ Jennifer Plume, ⁸ Lisa Hartling ¹ ^{1,4}

To cite: Ali S. Raiagopal M. Stinson J, et al. Virtual reality-based distraction for intravenous insertion-related distress in children: a study protocol for a randomised controlled trial. BMJ Open 2022;12:e057892. doi:10.1136/ bmjopen-2021-057892

Prepublication history and additional supplemental material for this paper are available online. To view these files, please visit the journal online (http://dx.doi.org/10.1136/ bmjopen-2021-057892).

Received 01 October 2021 Accepted 03 March 2022



@ Author(s) (or their employer(s)) 2022. Re-use permitted under CC BY-NC, No commercial re-use. See rights and permissions. Published by BMJ.

For numbered affiliations see end of article.

Correspondence to

Dr Samina Ali; sali@ualberta.ca

ABSTRACT

Introduction Intravenous (IV) insertions are among the most performed procedures for children seeking medical care: they are often a painful and stressful experience for both children and their caregivers. Paediatric distress and pain that is inadequately treated may lead to a frightened and uncooperative child, repeated IV attempts and overall frustration with care for both the family and clinical team. We hypothesise that distraction via an immersive virtual reality (VR) experience may reduce the associated distress for children undergoing IV insertions.

Methods and analysis This two-armed randomised controlled superiority trial will be conducted in a Canadian paediatric emergency department and will aim to enrol 80 children overall. Children will be randomised to receive either departmental standard of care alone or standard of care plus an immersive VR experience. Children 6-17 years of age who are undergoing IV insertion and have topical anaesthetic application will be considered for inclusion. Our primary objective is to compare the reduction of distress between the two study arms. The primary outcome will be the child's observed distress score as measured by the Observational Signs of Behavioral Distress-Revised tool. Secondary outcomes include the child's pain intensity and fear, parental anxiety, satisfaction with the IV procedure, as well as adverse events. Recruitment launched in September 2020 and is expected to end in March 2022.

Ethics and dissemination This study has been approved by the Health Research Ethics Board (University of Alberta). Informed consent will be obtained from parents or guardians, and assent from children. Study data will be submitted for publication irrespective of results. This study is funded through a Women and Children's Health Research Institute Innovation grant, Purchase of the VR equipment was facilitated through a Stollery Children's Hospital Foundation small equipment grant.

Trial registration number NCT04291404Cite Now

INTRODUCTION

Needle procedures, including venipuncture and intravenous (IV) placement, are described by children as some of the most distressing and painful parts of their

Strengths and limitations of this study

- ▶ This randomised controlled trial will assess the effectiveness of immersive virtual reality-based distraction for the reduction of intravenous insertionrelated distress in children.
- This study measures patient-relevant and familyrelevant outcomes including child distress, pain, fear and safety, as well as parental anxiety and satisfaction.
- The study team includes parent and patient partners as co-investigators who will inform study methods and outcomes.
- The study intervention will be compared with current standard of care; however, since there is no consistent standard of care distraction practice, this may create some heterogeneity in the comparison arm of the study.
- Given the nature of the study intervention, it is not possible to blind patients, parents/caregivers, healthcare providers or outcome assessors; the statistician will be blinded to study arms.

healthcare visit. 1-4 Untreated distress and pain can lead to a scared and uncooperative child, a need for repeated IV attempts, reduced efficiency and overall dissatisfaction with care for the patient, family and the healthcare team.^{3 5 6} Unpleasant medical encounters in childhood can also shape an individual's perception of healthcare and expectations of pain in adulthood. 7-9 This can result in increased anticipatory anxiety and pain for future medical procedures or an avoidance of healthcare services, altogether. As needle procedures form a routine and necessary part of care in the emergency department (ED), it is an important responsibility of healthcare providers to adequately manage children's distress and pain, wherever possible. 10 11

recommended and responsible approach to managing children's procedural



pain incorporates physical, psychological and pharmacological components. 10-15 While pharmacological interventions such as topical anaesthetic creams are available, their effectiveness is limited to pain, as they do not address procedure-related distress and anxiety. 10 Distraction therapy is a commonly employed psychological strategy which involves engaging children in a cognitive task or activity to divert attention away from nociceptive stimuli. 16 An effective distractor provides sensory stimulation and is highly engaging and age appropriate to fully capture the attention of a child. 12 16 Previous research has indicated that children who use distraction as an active form of coping experience reduced pain and distress during painful procedures. 12 17 18 Traditional distraction techniques such as music, video, stories, imagery and focused breathing have been previously explored for children undergoing unpleasant medical procedures and demonstrated mixed results. 19-24 Our team's recently conducted systematic review of digital technologies has suggested that digital distraction techniques appear promising, but require further study to confirm their utility for painful procedures.²⁵

Virtual reality (VR) technology is rapidly emerging as a novel distraction tool for children undergoing various medical procedures. Unlike traditional distraction techniques, VR uses a combination of visual, auditory and tactile stimuli to create the illusion of being fully immersed in an artificial three-dimensional (3D) environment.²⁶ A head-mounted display (or 'VR goggles') delivers the VR video and audio to the child, and serves to block out the view and sounds of the hospital room. 14 This further removes the patient from the chaos of the treatment room and diverts their attention away from surrounding painful and anxiety-evoking stimuli. To date, VR distraction therapy has shown promise for patients undergoing a range of distressing healthcare procedures, including burn wound cleaning, chest radiography, dental interventions and chemotherapy. 27-32 Therapeutic VR has also led to improved health outcomes for patients with anxiety disorders, phobias, post-traumatic stress disorder and eating disorders. 33-36

The ED presents unique challenges when attempting to distract a child during a painful medical procedure. Due to the chaotic, noisy and unpredictable environment, it is an ideal place to 'stress-test' the ability of VR technology to immerse a child into a distracting and 'safe' space. Rapid advances in VR technology over the last few years, and improved cost-effectiveness, offer a unique opportunity to explore its use in the ED setting. A few recently published studies from the paediatric ED setting suggest that VR has a positive impact on IV insertion-related pain and satisfaction, ¹² ¹⁴ ^{37–40} although outcomes such as distress and adverse effects remain poorly studied.³⁸ Recent systematic reviews, which have mostly focused on non-ED and inpatient settings, have shown that the current evidence is inconclusive, sometimes contradictory, and have called for further research in larger study groups. 41 42 Furthermore, many previous trials use

proprietary software designed specifically for medical use which may limit widespread accessibility to all centres. This study will evaluate an 'off-the-shelf' device with a range of widely accessible software.

This study will evaluate the effectiveness of a VR intervention in reducing IV placement-related distress for children 6–17 years old presenting to the ED. We hypothesise that the use of immersive VR distraction will reduce children's IV-related distress when compared with standard of care and will improve overall satisfaction with the procedure for the patient, family and the healthcare team.

METHODS AND ANALYSIS

This study is a two-armed, randomised controlled superiority trial. The study protocol is reported using the Standard Protocol Items: Recommendations for Interventional Trials- Patient Reported Outcomes (SPIR-IT-PRO) reporting guidelines⁴³ (see table 1).

Setting and study period

This study will be conducted in the Stollery Children's Hospital (SCH) ED in Edmonton, Alberta, Canada. The SCH is a tertiary care hospital whose annual ED census is typically approximately 60 000. The 2020 ED census for the SCH was reduced to 36 899 due to the COVID-19 pandemic. Recruitment launched in September 2020 and is expected to end in March 2022. Based on our team's previous experience conducting research in this setting, and considering the ongoing pandemic-related considerations, we anticipate 18 months of recruitment to meet our overall target of 80 patients.

Eligibility and exclusion criteria

Children will be eligible if they are 6–17 years, require an IV placement during their ED visit and have received topical anaesthetic cream for their IV placement. This age group was chosen as they can reliably self-report pain and are expected to benefit from the VR study intervention, based on prior studies. ⁴⁴ Due to ethical and pragmatic considerations, we insisted that children must be receiving topical anaesthetic cream for IV placement to be eligible for our study, as it is effective and considered standard of care within our hospital. ¹⁰ Exclusion criteria are detailed in table 1.

Study intervention and comparison

The intervention will include the use of an immersive VR application that will engage children for the duration of the IV procedure. The VR intervention will be provided *in addition to* standard of care. The child will wear the VR goggles (Oculus Quest, Oculus, Facebook Technologies; see figure 1) and small handheld controllers (optional) can be used to interact with the virtual environment and change settings. The VR goggles will occlude the patient's view of the treatment room, and a pair of noise-cancelling headphones (optional) can be used to block out ambient hospital sounds. Together, this will provide



Table 1 WHO trial	registration dataset
Data category	Information
Primary registry and trial identifying number	clinicaltrials.gov NCT04291404
Date of registration in primary registry	2 March 2020
Secondary identifying numbers	University of Alberta Research Ethics Board # Pro00095418
Source(s) of monetary or material support	Stollery Children's Hospital Foundation and the Women and Children's Health Research Institute Innovation grant
Primary sponsor	University of Alberta
Secondary sponsor(s)	-
Contact for public queries	Dr Samina Ali 780.248.5575 sali@ualberta. ca
Contact for scientific queries	Dr Samina Ali 780.248.5575 sali@ualberta. ca
Public title	The Virtual Reality Trial
Scientific title	A randomised controlled trial of virtual reality-based distraction for intravenous insertion-related distress in children
Countries of recruitment	Canada
Health condition(s) or problem(s) studied	Intravenous (IV) insertion-related distress
Intervention(s)	Addition of distraction via an immersive virtual reality experience to departmental standard of care during the IV insertion procedure
Key inclusion and exclusion criteria	To be eligible to participate in this study, an individual must meet all of the following inclusion criteria: (a) child aged 6–17 years; (b) requires IV placement; and (c) will receive topical anaesthetic cream for IV placement. Children meeting any of the following criteria will be excluded: (a) medically unstable; (b) unconscious or not fully alert; (c) visual, auditory cognitive or mental health issues precluding safe interaction with the VR intervention; (d) conditions that could be exacerbated by the VR environment, such as current symptomatic nausea/vomiting/dizziness/migraine, or a history of psychosis/ hallucinations/epilepsy; (e) presence of an infection/injury which could contaminate the VR intervention equipment such as open wounds/infections of the head and neck area, or suspected/confirmed methicillin-resistant Staphylococcus aureus colonisation; (f) screens positive for 'influenza-like illness' as per departmental screening criteria; (g) language barrier precluding the ability to understand and complete study assessments, in the absence of a native language translator; or (h) previous enrolment in this study.
Study type Date of first enrolment	Randomised controlled superiority trial 5 October 2020
Sample size	80
Recruitment status	Actively recruiting

\sim		
(;0	ntin	ued
\sim		aoa

Table 1 Continued		
Data category	Information	
Primary outcome(s)	The primary outcome will be the child's total observed distress score during the IV procedure as measured on the Observational Signs of Behavioral Distress-Revised tool.	
Key secondary outcomes	Secondary outcomes include: (a) the child's self-reported pain score during the IV procedure, using an 11-point 0–10 verbal Numerical Rating Scale); (b) the child's self-reported fear score during the IV insertion as measured by the Children's Fear Scale; (c) parental/caregiver anxiety associated with the procedure, as assessed by the State Trait Anxiety Inventory–State Trait Revised Version; (d) satisfaction with the procedure for the child, their parent/caregiver and the nurse inserting the IV, as assessed by a 5-point Likert scale; and (e) the proportion of children who experience adverse events related to the study intervention.	
Ethics review	University of Alberta Research Ethics Board # Pro00095418	
Completion date	_	
Summary results	-	
Individual Participant Data (IPD) sharing statement	De-identified data can be shared, on a case-by-case basis, upon discussion with the principal investigator.	



Figure 1 Child using virtual reality goggles in the emergency department.



VR Game Menu Easy/Novice

Title	Category	Content	Controller	Comments
Henry	Immersive 12 min	Henry is the story of a little hedgehog on his birthday.	None	Fun, magical, some movement
YouTube	Immersive Passive	Watch YouTube videos in VR.	Use the front trigger to browse and choose videos	Some videos might not be VR 360 videos can be dizzying
Myth: A Frozen Tale	Immersive 8 min	Watch the elemental spirits of air, fire, water and earth.	None	Some movement, Magical creatures
Color Space	Interactive	A virtual reality coloring book with sound.	Left controller is the paint pallet Right controller selects color	Calming, relaxing No movement
Tilt Brush	Interactive	Paint your own 3D world!	Left controller: art tools Left joy-stick flips through art tools Right controller selects tool and draws	Calming, relaxing No movement
Bonfire	Interactive 15 min	You've crash-landed on an alien planet and try to survive.	Front Trigger Right hand joystick	Rated: 10+ Some movement, Fight a giant slug

*Child can be lying down for any of these games

VR Game Menu Experienced

Title	Category	Content	Controller	Comments
Jurassic World	Immersive 7 min (Blue) 3 min (Apatosarus)	Watch Blue the dinosaur interact with other dinosaurs! * Choose Blue first then Apatosaurus	Front trigger to choose video. Use any button to go back to main menu	Be careful, you will interact with a T-rex! Can be lying down.
Tetris Effects	Interactive	Tetris like you've never seen it, or heard it, or felt it before! * Play Journey Mode	L hand joy-stick moves block Right hand A or B to change orientation of the block Right hand trigger to change block option	Some movement, Lights and music. Can be lying down.
Fruit Ninja	Interactive	Slice through flying fruits! * Only Arcade game can be played	Swipe fruits with dominant hand controller.	Not a lot of movement, Only the flying fruits. Need to be sitting up.
Moss	Interactive Requires knowledge of VR or gaming	Action-adventure puzzle game. Help a young mouse explore a magical world. *Hint: Use index trigger to drag blue glowing boxes	Left hand joystick to move Right hand A to jump Right B to hit/attack Right hand A&B to avoid Double B to go back to menu	There will be puzzles you'll have to figure out! Need to be sitting up straight.
Vader Immortal I, II and III	Interactive Requires knowledge of VR or gaming	Step into a galaxy far far away! Episode it hone light saber skills Episode il: Learn to use the force Episode il: Master the skills of the Jedi "Light saber dojo in each episode is very fun!	- Joy stick to hover where to move Left joy stick when in the dojo To use the force: press the grab trigger and hover over the object, you can move it towards you or throw/aim away - Hint: check your belt you may have objects (e.g. light saber)	Need to be sitting up straight Rated: Teen - Star Wars graphics - Fighting with the force - Need to be able to sit up straight - Lots of virtual movement

Figure 2 Virtual reality (VR) game menus.

the child with a unique vivid experience of being fully immersed or 'present' inside the 3D virtual world. The child will be presented with one of two VR menu options, one for novice users and another for more experienced users. The menus will have preselected VR applications that are suitable for use during the IV procedure and will include a combination of interactive games and immersive 3D movies designed specifically for a VR experience (see figure 2). The choice of applications was based on consultation with the SCH Youth Advisory Committee prior to commencing the study. The shortlisted applications were then tested by the principal investigators, other team members and youth. The research assistant (RA), who will be trained in proper equipment use and troubleshooting, will help the child with selecting and running the VR game/movie. Based on child and nursing preference, children may either sit up or lie in a supine position for the duration of the procedure. The chosen VR games will not require the child to move their torso or both arms, to not interfere with the IV placement. The VR goggles can be removed at any time during the procedure

if the child so desires. The game/application selected by the child will be recorded on the case report form.

The control group will receive departmental standard of care which will include topical anaesthetic cream (mandatory for inclusion in the study) and may include parent/caregiver support, child life services, nursing support, and other support strategies at the discretion of the ED clinical care team and the family. Child life services include preprocedural education, distraction and coaching, intraprocedural presence, and postprocedural support and prizes. At present, there is no single established distraction therapy or routine that is consistently employed for IV procedures within our ED. Thus, for pragmatic and ethical considerations, it is felt that the new study VR intervention should be compared with what is currently already in practice (ie, standard of care). Generally, VR technology is not employed by the nursing staff for distracting the child. However, other forms of technology (ie, smart phones, tablets) will not be prohibited in the control group if the family chooses to offer them. Use of other devices and distraction techniques will be documented.

Randomisation, allocation concealment and blinding

Randomisation will be determined using an online randomisation tool hosted on the REDCap⁴⁵ (Research Electronic Data Capture) platform. Following documentation of informed consent and assent, the RA will obtain the computer-generated randomised assignment for the child by clicking on the 'Randomise' button within the study-specific REDCap case report form. Allocation will be concealed from the research staff, ED clinical staff and the family until this point. However, due to the nature of the intervention, it is not possible to maintain blinding once the child has been randomised.

Children and their parents/caregivers will be informed that the study will evaluate and compare different forms of distraction, however they will not be made aware of the study hypothesis for the VR intervention. Furthermore, the statistician will be blinded to treatment assignment by using randomisation codes until data analysis is complete.

Recruitment and data collection

Participant recruitment will occur in the SCH ED when RAs are on-site, from approximately 15:00 to 23:00 daily. Based on our team's previous research, this time frame corresponds with peak ED volume. RAs will screen the electronic ED track board and communicate with on-site clinical staff to identify potentially eligible patients. The RA will then further assess eligibility based on the inclusion/exclusion criteria detailed above. If the child is deemed eligible and the family is willing to participate, the RA will obtain written informed consent from the parent/ caregiver and assent from the child (see online supplemental appendix 1). One parent/caregiver for each child will be asked to provide consent and complete all relevant study questionnaires.



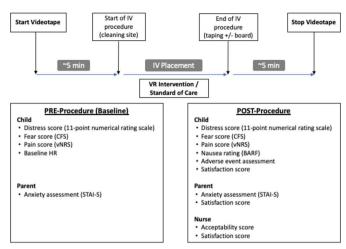


Figure 3 Flow diagram of study procedures. OSBD-R coding of videos will be done by RAs post-visit. BARF, Baxter Retching Faces; CFS, Children's Fear Scale; HR, heart rate; IV, intravenous; OSBD-R, Observational Scale of Behavioral Distress-Revised; RAs, research assistants; STAI-S, State Trait Anxiety Inventory–State Scale Revised Version; vNRS, verbal Numerical Rating Scale; VR, virtual reality.

Prior to the beginning of the IV procedure, the RA will collect baseline information, including: baseline heart rate, preprocedure distress, fear and pain scores from the child, and preprocedure anxiety score from the parent/caregiver. The RA will then access the randomisation tool on REDCap to reveal the child's group assignment (VR intervention or control).

For the VR intervention group, the RA will set up the VR equipment and spend approximately 5-10 min explaining the intervention to the child, including proper use of the goggles and controller. The RA will then help the child put on and secure the goggles and headphones, and hand them the controller. They will document the time required for equipment set-up as well as any technical challenges encountered. As per hospital infectioncontrol policy, all VR equipment including the goggles, headphones and controller will be sanitised with disinfectant wipes between participants. A disposable one-time use cover will be placed on the goggles for each participant. For all participants (both study arms), the RA will begin video recording the child 5 min prior to the start of the procedure and continue until 5 min post-procedure, to allow for complete coding of Observational Signs of Behavioral Distress-Revised (OSBD-R) distress scores at a later time.

For all participants (both study arms), the staff nurse will insert the IV following institutional protocol. In keeping with the pragmatic design of the trial, no additional or study-specific instructions will be provided to either nurses or parents/caregivers regarding their behaviour during the procedure. For purposes of the study, the start of the IV insertion procedure will be marked by the cleaning of the IV site by the staff nurse. The end of the procedure will be defined by the last point of contact by the staff nurse (ie, taping cannula in place

with or without arm board, wrapping arm with gauze and taping the gauze in place).

During the procedure, the RA will closely monitor the child for any adverse effects. The child will also be asked to let the team know immediately if they are experiencing any adverse events or discomfort related to the VR intervention (ie, dizziness, nausea, headache). The VR intervention can be discontinued (ie, the headset can be removed) at any time, at the discretion of the child or clinical team. If an adverse event were to occur, the clinical team will be notified, and details will be logged in the REDCap adverse event log. Additionally, the RA will make a note of any technical failures or issues associated with the VR equipment during enrolment.

Immediately following the first attempt at IV placement (regardless of whether it was successful), the RA will collect post-procedure distress, fear and pain scores from the child, and post-procedure anxiety score from the parent/caregiver. A few minutes after completion of the IV placement, satisfaction and acceptability questionnaires will be completed with the child, parent/caregiver as well as the staff nurse responsible for inserting the IV. Five minutes after the procedure is completed, the RA will stop the video recording. The duration of the procedure and total number of IV attempts will be documented. If the first attempt at placement is unsuccessful, any additional attempts will occur after all relevant study questionnaires/measurements have been completed.

Demographic information, history and visit details will also be collected from the family and the child's medical chart (see figure 3 for study flow schematic).

Outcome measures

Our primary outcome is distress. Our secondary outcomes are (a) pain; (b) fear; (c) the parental/caregiver anxiety; and (d) parental/caregiver and nurse satisfaction with the procedure in the intervention; and (e) safety.

Our primary outcome measure will be the child's total distress score during the IV procedure. Distress associated with the procedure will be assessed using the OSBD-R. The OSBD-R is a validated scale that is widely used to measure pain and distress associated with various medical procedures in children. 46-48 The tool assesses eight specific behaviours that are indicative of distress and are weighted according to intensity: information seeking, crying, screaming, restraint, verbal resistance, emotional support, verbal pain and flailing. Study participants will be videotaped for the duration of the IV procedure as well as for a few minutes before and after; distress will be scored preprocedure, during and post-procedure. Two RAs who are trained in the use of the tool will independently observe the videotapes and record the frequency of each of the eight behaviours during continuous 15-second intervals. To ensure high inter-rater reliability, the first 10% of coded videos will be analysed for inter-rater reliability and RAs will be provided with feedback and retraining, as needed, prior to coding the remaining videos. The mean OSBD-R scores between the two RAs will be used as the final scores. This standardised procedure for OSBD-R has been successfully used in previous research evaluating distraction. $^{29\,49-52}$ This scale demonstrates high inter-rater reliability as well as moderate to high correlations with other behavioural measures of distress. $^{49\,53\,54}$

Our principal secondary outcome measure will be the child's pain score during the IV procedure. Pain will be measured using an 11-point verbal Numerical Rating Scale ranging from 0 (no pain) to 10 (worst possible pain). This scale is a commonly used pain measurement tool in paediatric acute pain studies and is validated for use in children 6–17 years of age. ^{55–58} Pain scores will be self-reported by children both before and immediately following the IV procedure.

Fear will be measured using the Children's Fear Scale (CFS).^{4 59} This scale depicts five faces representing increasing levels of anxiety, where the leftmost face depicts 'not scared at all' (score=0) and the rightmost face means 'most scared possible' (score=4). The CFS is an adaptation of the adult Faces Anxiety Scale⁵⁹ and has been validated to measure fear in children undergoing painful medical procedures.⁴ Children will be asked to independently rate their fear both before and immediately following the IV procedure.

Parental/caregiver anxiety will be measured with the State Trait Anxiety Inventory–State Scale Revised Version (STAI-S, Form Y), a validated and commonly used version of STAI, which has improved psychometric properties. Parents/caregivers will be asked to complete the STAI questionnaire both before and immediately following the IV procedure.

Parent/caregiver and nurse satisfaction with the procedure will be measured using a 5-point Likert scale, ranging from 1 'very dissatisfied' to 5 'very satisfied'. Child satisfaction with the procedure will be measured using a 5-point Likert scale, ranging from 1 'not at all happy' to 5 'very happy'. Satisfaction scores will be collected immediately following the IV procedure.

Safety of the VR intervention will be determined by assessing the frequency of adverse events post-intervention. Specifically, nausea will be self-rated by children immediately following the intervention, using the Baxter Retching Faces (BARF) scale. This scale consists of six faces depicting increasing levels of nausea, with assigned scores ranging from 0 to 10. The BARF scale is widely used in medical research, and has demonstrated construct, content and convergent validity as a tool to measure nausea in children. The presence of other adverse events (ie, dizziness) will also be recorded by the RA. Children who are presenting with nausea, vomiting, dizziness or migraines *prior* to enrolment will be excluded from the study to avoid exacerbating these conditions with the use of the VR equipment.

Sample size

The sample size for the study is 80 patients overall. Sample size calculations were conducted using a two-tailed, two-sample Mann-Whitney test for the primary

outcome of observed behavioural distress based on data from the team's previous trial of digital distraction. To detect a large effect size of 0.6 on the OSBD-R (which was observed in a previous trial), given a type I error of 0.05% and 80% power, the study will require 35 patients for each of the two study arms. To account for attrition and technical recording failures, the team will plan to over-recruit by 10%–15%, for an overall total of 80 patients. This will allow sufficient power to find a difference in the primary outcome if a difference truly exists.

Statistical methods

Statistical analyses will be conducted using statistical software SAS (V.9; SAS Institute). The significance level will be set at 0.05. Baseline variables will be described using appropriate summary statistics for each group. Imbalances between groups for key baseline variables will indicate the need for further adjusted analyses. For the primary outcome of observed behavioural distress, total OSBD-R scores will be compared between the two groups using independent samples t-tests if they are normally distributed or Mann-Whitney U tests if they are skewed (the Sidak correction procedure will be used to reduce the probability of a type I error). Additional model-based analyses (multiple linear regression) will be conducted, as needed, with behavioural distress as the response variable, preprocedure behavioural distress and group indicators as the explanatory variables along with some possible effect modifiers such as age, sex and parental/ caregiver anxiety levels. Our primary analysis will be based on an intention-to-treat approach where all children who were randomly assigned to a study group will be included in the group to which they were randomised. Where cell sizes are small or data are sparse or missing, proxy information or appropriate imputation methods will be used as needed. Similar approaches will be used to compare the groups with respect to secondary outcomes if appropriate.

Patient and public involvement

The team's parent advisor (KS) has provided ongoing input on the study protocol and design, and has provided valuable feedback on the content, flow and readability of the consent forms and data collection forms. The Stollery Youth Advisory Council, led by team member AP, provided input on the study design, outcomes measures, and types of VR applications that might be engaging and practical for our study population. AP also reviewed the study protocol and related documents to ensure that the outcomes and tools were patient relevant and age appropriate. Following recruitment completion, parent and youth advisors will be further engaged to discuss study results and dissemination plans in the context of patient-centred and family-centred care.

Data management and confidentiality

Data will be entered into a secure online REDCap⁴⁵ database hosted by the Women and Children's Health



Research Institute (WCHRI) (see online supplemental appendix 2 for case report form). WCHRI's REDCap installation is a validated electronic, web-based data capture system housed in a secure data centre at the University of Alberta. Data are entered into REDCap through a web-based interface using 128-bit SSL encryption. Each team member will be granted an individual username/password and will require additional two-factor authentication to log in. All datasets used for statistical analysis will be encrypted and devoid of any patient identifiers. For internal data quality control, a secure master list will be maintained to accurately link study IDs to the patient's medical record.

Selected data elements will be validated electronically throughout the recruitment period and any discrepancies will be assigned to team members for timely resolution. REDCap includes internal quality checks, such as automatic range checks, to identify data that appear inconsistent, incomplete or inaccurate.

Study data will be entered directly into REDCap in real time via research iPads or, in some cases (ie, parent/ caregiver indicates a preference to complete paper-based questionnaires), responses may be collected on paper first and then transcribed into REDCap by a trained RA. All paper documents (including study questionnaires, consent/assent forms and the master list) will be stored in a locked cabinet in a secure location that is only accessible to authorised research staff members. Study videos will be stored electronically in a secure institutional shared drive with restricted access to study staff. Videos will be saved according to their study ID only. The centrally compiled dataset will be stored on a secure server and computers at the University of Alberta. Following completion of the study, all data will continue to be kept in a secure location for 5 years as dictated by the research ethics board.

ETHICS AND DISSEMINATION

This study has received approval from the Health Research Ethics Board (HREB) at the University of Alberta (HREB identifier: Pro00073476). Any amendments to the study protocol or documents will be submitted for HREB review and will receive approval prior to implementation. Significant protocol amendments will also be reflected online on the clinicaltrials.gov study registration. This study has also received operational approval from the SCH ED.

All children will receive the best possible care for their presenting complaint, regardless of whether they choose to participate. It is possible that patients in the VR intervention group may experience nausea, mild motion sickness or dizziness, however these effects are rare in children and adolescents, ranging from 0% to 5%. ^{62 63} VR applications have been selected appropriately to minimise these discomforts, and children are monitored closely throughout the study for any adverse effects. Children experiencing nausea, vomiting, dizziness or migraine headaches prior to enrolment will be excluded to avoid potential exacerbation. Study participation is unlikely

to prolong the ED length of stay. For infection-control purposes, children screening positive for 'influenza-like illness' (as per ED screening criteria) are excluded to prevent potential contamination of the VR equipment.

Due to resource/logistical constraints, study recruitment will be limited to English-speaking families or those with their own interpreter, at a single recruiting centre, and during RA shift hours only. Critically ill children requiring immediate IV insertion will also be excluded to avoid delaying medical care. This may limit the generalisability of the study findings. We will not be controlling for the type of distraction used in the standard of care arm, but we will record what was employed. While this may create some heterogeneity in the comparison arm of the study, it will be a pragmatic reflection of clinical reality. Due to the nature of the intervention, blinding is not possible for the participants or the research personnel, though the statistician will be blinded to study group.

The study team plans to publish trial results in a highimpact, peer-reviewed journal and present results at national and international meetings; authorship eligibility will be determined by employing the International Committee of Medical Journal Editors' recommended guidelines.⁶⁴ Statistical code and dataset can be made available upon request.

Author affiliations

¹Pediatrics, Faculty of Medicine & Dentistry, University of Alberta, Edmonton, Alberta, Canada

²Child Health Evaluative Sciences, Research Institute, The Hospital for Sick Children and the Lawrence S. Bloomberg Faculty of Nursing, University of Toronto, Toronto, Ontario, Canada

³Pediatrics, University of Calgary Cumming School of Medicine, Calgary, Alberta, Canada

⁴Alberta Research Centre for Health Evidence, Pediatrics, University of Alberta, Edmonton, Alberta, Canada

⁵London Health Sciences Centre Children's Hospital, London, Ontario, Canada ⁶Pediatric Parents' Advisory Group, Pediatrics, University of Alberta, Edmonton, Alberta, Canada

⁷Stollery Youth Advisory Council and Patient and Family Centred Care, Alberta Health Services, Edmonton, Alberta, Canada

⁸Stollery Children's Hospital, Alberta Health Services, Edmonton, Alberta, Canada

Twitter Samina Ali @drsaminaali

Acknowledgements The authors would like to thank the members of the Stollery Youth Advisory Council, who provided valuable input on the study design and gaming/application choices for the virtual reality headsets.

Contributors SA is a paediatric emergency clinician-researcher and professor of Pediatrics & Emergency Medicine at the University of Alberta. She co-developed and revised the protocol and co-drafted the protocol paper. She chose the previously validated tools for measuring the primary outcomes. MR is the programme lead for the Pediatric Emergency Medicine research programme at the University of Alberta and co-principal investigator of this study. She co-developed the study protocol, co-drafted the protocol paper and will operationalise the study. JS is the Mary Jo Haddad Nursing Chair in Child Health at the Hospital for Sick Children's Research Institute and a nurse practitioner in the Department of Anesthesia's chronic pain programme at the hospital. She assisted with the study design and protocol revision. KM is a pediatric trainee at the University of Calgary, with expertise in OSBD-R coding. He assisted with the study design and protocol revision. BV led the statistical analysis planning and contributed to protocol revision. BF is a child life specialist at the Stollery ED with expertise in managing children's pain and distress in the ED setting. She assisted with the study design and protocol revision. KS is a family partner who has provided input into study outcomes to ensure familyrelevant outcomes are chosen and will inform our knowledge translation efforts



to the public. AP is the coordinator of the Stollery Youth Advisory Council. Together with the council, she informed programming choices for the virtual reality devices and has reviewed the protocol and related documents to ensure that the outcomes and tools are patient relevant and age appropriate. JP is the acting director for Stollery child life services with expertise in managing children's pain and distress in the ED. She has informed study methods and will aid and support the development of our knowledge translation plan. LH is a professor in the Department of Pediatrics at the University of Alberta and director of the Alberta Research Centre for Health Evidence (Edmonton, Canada). She assisted with the study design and drafting the protocol, and provides expertise in clinical trial methodology and statistical analyses. All authors have approved this final version of the protocol. None of the authors have financial or other conflicts of interests as they pertain to this study and its involved recruitment sites.

Funding This work is funded by the generosity of the Stollery Children's Hospital Foundation through the Women and Children's Health Research Institute Innovation grant. Purchase of the virtual reality goggles was facilitated through a generous small equipment grant from the Stollery Children's Hospital Foundation. LH is supported by a Canada Research Chair in Knowledge Synthesis and Translation and is a distinguished researcher with the Stollery Science Lab supported by the Stollery Children's Hospital Foundation.

Disclaimer The funders do not have any role in the collection, management, analysis, or interpretation of data; writing of the report; or the decision to submit the report for publication.

Competing interests None declared.

Patient and public involvement Patients and/or the public were involved in the design, or conduct, or reporting, or dissemination plans of this research. Refer to the Methods section for further details.

Patient consent for publication Not required.

Provenance and peer review Not commissioned; externally peer reviewed.

Supplemental material This content has been supplied by the author(s). It has not been vetted by BMJ Publishing Group Limited (BMJ) and may not have been peer-reviewed. Any opinions or recommendations discussed are solely those of the author(s) and are not endorsed by BMJ. BMJ disclaims all liability and responsibility arising from any reliance placed on the content. Where the content includes any translated material, BMJ does not warrant the accuracy and reliability of the translations (including but not limited to local regulations, clinical guidelines, terminology, drug names and drug dosages), and is not responsible for any error and/or omissions arising from translation and adaptation or otherwise.

Open access This is an open access article distributed in accordance with the Creative Commons Attribution Non Commercial (CC BY-NC 4.0) license, which permits others to distribute, remix, adapt, build upon this work non-commercially, and license their derivative works on different terms, provided the original work is properly cited, appropriate credit is given, any changes made indicated, and the use is non-commercial. See: http://creativecommons.org/licenses/by-nc/4.0/.

ORCID iDs

Samina Ali http://orcid.org/0000-0002-0595-364X Lisa Hartling http://orcid.org/0000-0001-8341-3991

REFERENCES

- 1 Stevens BJ, Abbott LK, Yamada J. CIHR Team in Children's Pain. Epidemiology and management of painful procedures in children in Canadian hospitals. Can Med Assoc J 2011;183:E403–10.
- 2 Duff AJA. Incorporating psychological approaches into routine paediatric venepuncture. Arch Dis Child 2003;88:931–7.
- 3 Sanchez Cristal N, Staab J, Chatham R, et al. Child life reduces distress and pain and improves family satisfaction in the pediatric emergency department. Clin Pediatr 2018;57:1567–75.
- 4 McMurtry CM, Noel M, Chambers CT, et al. Children's fear during procedural pain: preliminary investigation of the children's fear scale. Health Psychol 2011;30:780–8.
- 5 McGrath PJ, McAlpine L. Psychologic perspectives on pediatric pain. J Pediatr 1993;122:S2–8.
- 6 Drendel AL, Ali S. Ten practical ways to make your ED practice less painful and more Child-Friendly. Clin Pediatr Emerg Med 2017;18:242–55.
- 7 El-Housseiny AA, Alamoudi NM, Farsi NM, et al. Characteristics of dental fear among Arabic-speaking children: a descriptive study. BMC Oral Health 2014;14:118.

- 8 Fields HL. How expectations influence pain. *Pain* 2018;159 Suppl 1:S3-10
- 9 Noel M, Rabbitts JA, Tai GG, et al. Remembering pain after surgery: a longitudinal examination of the role of pain catastrophizing in children's and parents' recall. Pain 2015;156:800.
- Trottier ED, Doré-Bergeron M-J, Chauvin-Kimoff L, et al. Managing pain and distress in children undergoing brief diagnostic and therapeutic procedures. *Paediatr Child Health* 2019;24:509–21.
- 11 Friedrichsdorf SJ, Eull D, Weidner CA. A Children's Comfort Promise: how can we do everything possible to prevent and treat pain in children using quality improvement strategies? *Pediatric Pain Letter* 2016:18:26–30.
- 12 Dumoulin S, Bouchard S, Ellis J, et al. A randomized controlled trial on the use of virtual reality for Needle-Related procedures in children and adolescents in the emergency department. Games Health J 2019;8:285–93.
- 13 Jain S, Hegenbarth MA, Humiston SG, et al. Increasing ED use of jet injection of lidocaine for IV-related pain management. *Pediatrics* 2017:139:e20161697.
- 14 Chan E, Hovenden M, Ramage E, et al. Virtual reality for pediatric needle procedural pain: two randomized clinical trials. J Pediatr 2019;209:160-167.e4.
- 15 Gaskell S. Evidence-Based guidelines for the management of invasive and/or distressing procedures with children. Br J Soc Psychol 2019.
- 16 McCaul KD, Malott JM. Distraction and coping with pain. Pain 1985;23:315
- 17 Manne SL, Bakeman R, Jacobsen PB, et al. An analysis of a behavioral intervention for children undergoing venipuncture. Health Psychol 1994;13:556–66.
- 18 Vessey JA, Carlson KL, McGill J. Use of distraction with children during an acute pain experience. *Nurs Res* 1994;43:369–72.
- 19 Klassen JA, Liang Y, Tjosvold L, et al. Music for pain and anxiety in children undergoing medical procedures: a systematic review of randomized controlled trials. Ambul Pediatr 2008;8:117–28.
- 20 Cohen LL, Blount RL, Panopoulos G. Nurse coaching and Cartoon distraction: an effective and practical intervention to reduce child, parent, and nurse distress during immunizations. *J Pediatr Psychol* 1997:22:355–70.
- 21 Cassidy K-L, Reid GJ, McGrath PJ, et al. Watch needle, watch TV: audiovisual distraction in preschool immunization. Pain Med 2002;3:108–18.
- 22 Downey LVA, Zun LS. The impact of watching cartoons for distraction during painful procedures in the emergency department. Pediatr Emerg Care 2012;28:1033.
- 23 Young T, Griffin E, Phillips E, et al. Music as distraction in a pediatric emergency department. *J Emerg Nurs* 2010;36:472–3.
- 24 Ha YO, Kim HS. The effects of audiovisual distraction on children's pain during laceration repair. *Int J Nurs Pract* 2013;19 Suppl 3:20–7.
- 25 Gates M, Hartling L, Shulhan-Kilroy J, et al. Digital technology distraction for acute pain in children: a meta-analysis. *Pediatrics* 2020;145. doi:10.1542/peds.2019-1139. [Epub ahead of print: 22 01 2020].
- 26 Ahmadpour N, Randall H, Choksi H, et al. Virtual reality interventions for acute and chronic pain management. Int J Biochem Cell Biol 2019:114:105568.
- 27 Sikka N, Shu L, Ritchie B, et al. Virtual Reality-Assisted pain, anxiety, and anger management in the emergency department. Telemed J E Health 2019;25:1207-1215.
- 28 Hoffman HG, Doctor JN, Patterson DR. Use of virtual reality for adjunctive treatment of adolescent burn pain during wound care: a case report. *Pain* 2000;85:305–9.
- 29 Han S-H, Park J-W, Choi SI, et al. Effect of immersive virtual reality education before chest radiography on anxiety and distress among pediatric patients: a randomized clinical trial. JAMA Pediatr 2019;173:1026-1031.
- 30 Shetty V, Suresh LR, Hegde AM. Effect of virtual reality distraction on pain and anxiety during dental treatment in 5 to 8 year old children. J Clin Pediatr Dent 2019;43:97–102.
- 31 Furman E, Jasinevicius TR, Bissada NF, et al. Virtual reality distraction for pain control during periodontal scaling and root planing procedures. *J Am Dent Assoc* 2009:140:1508–16.
- 32 Schneider SM, Hood LE. Virtual reality: a distraction intervention for chemotherapy. Oncol Nurs Forum 2007;34:39–46.
- 33 Gerardi M, Rothbaum BO, Ressler K, et al. Virtual reality exposure therapy using a virtual Iraq: case report. J Trauma Stress 2008:21:209–13
- 34 Parsons TD, Rizzo AA. Affective outcomes of virtual reality exposure therapy for anxiety and specific phobias: a meta-analysis. J Behav Ther Exp Psychiatry 2008;39:250–61.



- 35 Botella C, Serrano B, Baños RM, et al. Virtual reality exposurebased therapy for the treatment of post-traumatic stress disorder: a review of its efficacy, the adequacy of the treatment protocol, and its acceptability. *Neuropsychiatr Dis Treat* 2015;11:2533–45.
- 36 Marco JH, Perpiñá C, Botella C. Effectiveness of cognitive behavioral therapy supported by virtual reality in the treatment of body image in eating disorders: one year follow-up. *Psychiatry Res* 2013;209:619–25.
- 37 Litwin SP, Nguyen C, Hundert A, et al. Virtual reality to reduce procedural pain during IV insertion in the pediatric emergency department: a pilot randomized controlled trial. Clin J Pain 2021;37:94–101.
- 38 Goldman RD, Behboudi A. Virtual reality for intravenous placement in the emergency department-a randomized controlled trial. Eur J Pediatr 2021;180:725–31.
- 39 Chen Y-J, Cheng S-F, Lee P-C, et al. Distraction using virtual reality for children during intravenous injections in an emergency department: a randomised trial. J Clin Nurs 2020;29:503–10.
- 40 Osmanlliu E, Trottier ED, Bailey B, et al. Distraction in the emergency department using virtual reality for intravenous procedures in children to improve comfort (DEVINCI): a pilot pragmatic randomized controlled trial. CJEM 2021;23:94–102.
- 41 Lambert V, Boylan P, Boran L, et al. Virtual reality distraction for acute pain in children. Cochrane Database Syst Rev 2020;10:CD010686.
- 42 Czech O, Wrzeciono A, Rutkowska A, et al. Virtual reality interventions for Needle-Related procedural pain, fear and Anxiety-A systematic review and meta-analysis. J Clin Med 2021;10:3248.
- 43 Chan A-W, Tetzlaff JM, Altman DG, et al. Spirit 2013 statement: defining standard protocol items for clinical trials. Ann Intern Med 2013;158:200–7.
- 44 Hoffman HG, Rodriguez RA, Gonzalez M, et al. Immersive virtual reality as an adjunctive non-opioid analgesic for Pre-dominantly Latin American children with large severe burn wounds during burn wound cleaning in the intensive care unit: a pilot study. Front Hum Neurosci 2019;13:262.
- 45 Harris PA, Taylor R, Thielke R, et al. Research electronic data capture (REDCap)--a metadata-driven methodology and workflow process for providing translational research informatics support. J Biomed Inform 2009;42:377–81.
- 46 Jay SM, Elliott C. Observation scale of behavioral Distress-Revised. information procedures, definitions of behaviors, OSBD interval coding form, 1986.
- 47 Jay SM, Elliott C. Behavioral observation scales for measuring children's distress: the effects of increased methodological rigor. J Consult Clin Psychol 1984;52:1106–7.
- 48 Tucker CL, Slifer KJ, Dahlquist LM. Reliability and validity of the brief behavioral distress scale: a measure of children's distress during invasive medical procedures. J Pediatr Psychol 2001;26:513–23.

- 49 Elliott CH, Jay SM, Woody P. An observation scale for measuring children's distress during medical procedures. *J Pediatr Psychol* 1987;12:543–51.
- 50 Megel ME, Houser CW, Gleaves LS. Children's responses to immunizations: lullabies as a distraction. *Issues Compr Pediatr Nurs* 1998;21:129–45.
- 51 Noguchi LK. The effect of music versus nonmusic on behavioral signs of distress and self-report of pain in pediatric injection patients. J Music Ther 2006;43:16–38.
- 52 Hartling L, Newton AS, Liang Y, et al. Music to reduce pain and distress in the pediatric emergency department: a randomized clinical trial. *JAMA Pediatr* 2013;167:826–35.
- Stevenson MD, Bivins CM, O'Brien K, et al. Child life intervention during angiocatheter insertion in the pediatric emergency department. *Pediatr Emerg Care* 2005;21:712.
 Jay SM, Ozolins M, Elliott CH, et al. Assessment of children's
- 54 Jay SM, Ozolins M, Elliott CH, et al. Assessment of children's distress during painful medical procedures. *Health Psychology* 1983;2:133–47.
- 55 von Baeyer CL. Children's self-report of pain intensity: what we know, where we are headed. *Pain Res Manag* 2009;14:39–45.
- 56 Miró J, Castarlenas E, de la Vega R, et al. Validity of three rating scales for measuring pain intensity in youths with physical disabilities. Eur J Pain 2016;20:130–7.
- 57 Castarlenas E, Jensen MP, von Baeyer CL, et al. Psychometric properties of the numerical rating scale to assess self-reported pain intensity in children and adolescents: a systematic review. Clin J Pain 2017;33:376–83.
- 58 Castarlenas E, Miró J, Sánchez-Rodríguez E. Is the verbal numerical rating scale a valid tool for assessing pain intensity in children below 8 years of age? *J Pain* 2013;14:297–304.
- 59 McKinley S, Coote K, Stein-Parbury J. Development and testing of a faces scale for the assessment of anxiety in critically ill patients. J Adv Nurs 2003;41:73–9.
- 60 Spielberger CD, Sydeman SJ. State-trait anxiety inventory and state-trait anger expression inventory. Hillsdale. NJ: Lawrence Erlbaum Associates, 1994: 292–321.
- 61 Baxter AL, Watcha MF, Baxter WV, et al. Development and validation of a pictorial nausea rating scale for children. *Pediatrics* 2011;127:1542.
- 62 Gold JI, Mahrer NE. Is virtual reality ready for prime time in the medical space? A randomized control trial of pediatric virtual reality for acute procedural pain management. J Pediatr Psychol 2018;43:266-275.
- 63 Hoffman HG, Patterson DR, Seibel E, et al. Virtual reality pain control during burn wound debridement in the hydrotank. Clin J Pain 2008;24:299-304.
- 64 ICMJE. International Committee of medical Journal editors, 2017. Available: http://www.icmje.org/recommendations/browse/roles-and-responsibilities/defining-the-role-of-authors-and-contributors.html [Accessed 03 Aug 2021].



A randomized controlled trial of virtual reality-based distraction for venipuncture-related distress in children: The VR Study

REB #: Pro00095418	Screening ID	Enrolment Date
Pl: Dr. Samina Ali	VR	//20

Pre-Screening

Date and Time of Triage	//
Child's Age	years
Child's Sex	☐ Female ☐ Male
Was the family approached for this study?	☐ Yes ☐ No
If NO. specify reason and STOP HERE.	 ☐ Family refused overall consent to be approached for research ☐ Legal guardian not present ☐ RA busy with another study ☐ Did not meet eligibility criteria, specify ☐ Other, Specify
If YES, continue to Eligibility.	

VR Study CRF Version July 15, 2020 Page **1** of **21**



A randomized controlled trial of virtual reality-based distraction for venipuncture-related distress in children: The VR Study

RE	B #: Pro00095418	Screening ID		Enrolment D	Date
PI:	Dr. Samina Ali	VR	dd	_// /	2 <u>0</u>
Eli	gibility				
Was	s verbal consent fo	or screening obtained from the family?		☐ Yes	□No
Inc	lusion Criteria				
1.	Child aged 6-17	years		Yes	□No
2.	Requires IV place	ement		☐ Yes	☐ No
3.	Will receive topic	al anesthetic cream for IV placement		☐ Yes	☐ No
Exc	clusion Criteria				
1.	Medically unstable	e (i.e. CTAS 1, requires immediate IV insertion)		☐ Yes	☐ No
2.	Unconscious or r	ot fully alert		☐ Yes	☐ No
3.	Visual, auditory of with the VR interv	r cognitive or mental health issues precluding safe interac vention	tion	Yes	□No
4.	family) a. current sy	ould be exacerbated by the VR environment (as reported by the VR environment (as repor	by the	Yes	□No
5.	equipment (as de a. open wou b. suspected	fection / injury which could contaminate the VR intervention of the healthcare team) including but not limited and heck area the head and neck area the head and somethic terminate of the head and neck area the head and somethic terminate of the head and neck area the head and neck area.	to	Yes	□ No
6.	Screens positive screening criteria	for 'influenza-like illness' (ILI) as per the current SCH ED		☐ Yes	□No
7.		language barrier precluding the ability to understand and ssessments, in the absence of a native language translate	or	Yes	☐ No
8.	Previous enrollme	ent (of child OR parent) in this study		☐ Yes	☐ No
ls ti	ne family eligible	for the study?		☐ Yes	□No

VR Study CRF

Version July 15, 2020

Page **2** of **21**



REB #: Pro00095418

FACULTY OF MEDICINE & DENTISTRY DEPARTMENT OF PEDIATRICS

Enrolment Date

A randomized controlled trial of virtual reality-based distraction for venipuncture-related distress in children: The VR Study

Screening ID

PI: Dr. Samina Ali	VR		/ / <u>2</u> <u>0</u> dd mmm yyyy		
Informed Conse	nformed Consent				
Has written informed of	consent been obtained from the parent/ legal guar	dian?	☐ Yes ☐ No		
<u>If NO,</u>					
Specify reason and S	STOP HERE.	De	eclined consent eclined assent her, please specify		
If YES,					
Specify the date and	time of Informed Consent:	dd	/ / / mmm yyyy : hour clock)		
Has a copy of the sig	ned informed consent been given to the family?	☐ Ye	es o; specify:		
Has written assent b	een obtained from the child ?	☐ No obtain	es p; specify: p, but verbal assent was ned and documented pt required; child < 7y		
Has a copy of the sig	gned assent been given to the family?	☐ Ye	es o; specify:		
Note: Consent only ne entire duration of the s	consent been provided by the clinical nurse? eds to be provided by the clinical nurse once for the study (for all 80-90 participants). If consent has not eted with the clinical nurse, make sure a signed copy cruitment.	☐ Ye	es o; specify:		
Clinical Nurse Study	ID Number:				

VR Study CRF

Version July 15, 2020

Page **3** of **21**



A randomized controlled trial of virtual reality-based distraction for venipuncture-related distress in children: The VR Study

REB #: Pro00095418	Screening ID	Enrolment Date
PI: Dr. Samina Ali	VR	/ / <u>2 0</u>

Randomization

f the child satisfies the inclusion	/ exclusion criteria and writte	n informed consent ha	s been provided,
olease RANDOMIZE the particip	ant by clicking on the Rando	mize button below:	

Study Arm	☐ VR Intervention
	☐ Standard Care

VR Study CRF Version July 15, 2020

Page **4** of **21**



A randomized controlled trial of virtual reality-based distraction for venipuncture-related distress in children: The VR Study

REB #: Pro00095418	Screening ID		Enrolment Date	
PI: Dr. Samina Ali	VR		//20 dd mmm yyyy	
Demographics &	k History			
Demographics				
Parent/ Caregiver re	lationship to child	☐ Mother☐ Father☐ Other; s	specify:	
Parent / Caregiver A	ge	years	or Prefer not to answer	
Parent / Caregiver S	ex	☐ Female ☐ Male		
Parent / Caregiver Highest level of Education		 ☐ Elementary School ☐ High School or some High School ☐ Diploma/ Certificate ☐ Some Post-Secondary/ University ☐ University/ Professional Degree ☐ Decline to answer 		
First three digits of p	ostal code	(1	st 3 digits ONLY)	
Do you identify your	child as a member of an ethnic minority?	☐ Yes ☐ No		
Medical History				
Was your child born լ	orematurely?	☐ Yes ☐ No		
 If yes, at h 	now many weeks gestation?		_ weeks	
Has your child ever b today?	peen to the Emergency Department before	☐ Yes ☐ No		
If yes, how	v many times:		_ times	
Has your child ever b	een hospitalized?	☐ Yes		

VR Study CRF Version July 15, 2020

Has your child ever had a needle poke in their vein to draw

If yes, how many times:

blood or put in an intravenous (IV) line?

Page **5** of **21**

times

☐ Yes

□ No



A randomized controlled trial of virtual reality-based distraction for venipuncture-related distress in children: The VR Study

REB #: Pro00095418	Screening	Screening ID		
PI: Dr. Samina Ali	VR		// <u>2</u> <u>0</u> ddmmmyyyy	
more than one occurr recent event) Choose describes your child's all' and 5 is 'as distres	<u>'</u>	the most 2 at best 3 distress at 4	stress at all) stressed as possible)	
Has your child played	Has your child played with/ used any of the following devices before to play games? Gaming console (ex. Xbox, Nintendo, PS4, other) Virtual Reality (VR) device (ex. Oculus Quest/ Rift, Samsung Gear VR, HTC Vive, PlayStation VR, other) Robot			
iPad/ iPod/ iPhone Tablet:		VR device Robot		
Less than Once poweek Less than 5 times total Other, specify	er Less than Once per week	☐ hours/ week ☐ Less than Once per week ☐ Less than 5 times in total ☐ Other, specify	☐ hours/ week ☐ Less than Once per week ☐ Less than 5 times in total ☐ Other, specify	

VR Study CRF Version July 15, 2020 Page **6** of **21**



A randomized controlled trial of virtual reality-based distraction for venipuncture-related distress in children: The VR Study

REB #: Pro00095418	Screening ID	Enrolment Date
Pl: Dr. Samina Ali	VR	//20

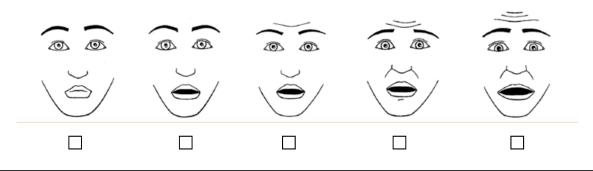
PRE-Procedure: Child Scores

NOTE: Begin the video recorder (iPad) approximately 5 minutes before the start of the IV procedure, and stop the recording 5 minutes after the end of the procedure.

Baseline Scores: Child

Heart Rate (record from Triage)	bpm
Time pre-procedure scores collected	//
Pain Score: verbal Numerical Rating Scale (vNRS) "On a scale of 0 to 10, where 0 is no pain and 10 is the worst pain you can imagine, what is your pain level now?"	/ 10
Distress Score: Numerical Rating Scale "On a scale of 0 to 10, where 0 is no distress and 10 is the most distress you can imagine having, what is your distress level now?"	/ 10
Fear Score: Children's Fear Scale (CFS) "These faces are showing different amounts of being scared. The scared at all, this face is a little bit more scared [point to the second secon	

"These faces are showing different amounts of being scared. This face [point to the left-most face] is not scared at all, this face is a little bit more scared [point to the second face from left], a bit more scared [sweep finger along scale], right up to the most scared possible [pint to the last face on the right]. Have a look at these faces and choose the one that shows how scared you are right now."



VR Study CRF

Version July 15, 2020

Page **7** of **21**



A randomized controlled trial of virtual reality-based distraction for venipuncture-related distress in children: The VR Study

REB #: Pro00095418	Screening ID	Enrolment Date
PI: Dr. Samina Ali	VR	//20

PRE-Procedure: Parent / Caregiver STAI Questionnaire

We would ask that you complete the following questions as they relate to your feelings about your child's upcoming IV procedure, today. A number of statements which people have used to describe themselves are given below. Read each statement and then circle the appropriate number to indicate how you feel **right now**, that is, **at this moment**. There are no right or wrong answers. Do not spend too much time on any one statement but give the answer which seems to describe your feelings best.

	Not at all Some	what	Moderately so	Very much so				
1.	I feel calm				1	2	3	4
2.	I feel secure				1	2	3	4
3.	I am tense				1	2	3	4
4.	I feel strained				1	2	3	4
5.	I feel at ease				1	2	3	4
6.	I feel upset				1	2	3	4
7.	I am presently worrying over possible	e misf	ortunes		1	2	3	4
8.	I feel satisfied				1	2	3	4
9.	I feel frightened				1	2	3	4
10.	I feel comfortable				1	2	3	4
11.	I feel self-confident				1	2	3	4
12.	I feel nervous				1	2	3	4
13.	I am jittery				1	2	3	4
14.	I feel indecisive				1	2	3	4
15.	I am relaxed				1	2	3	4
16.	I feel content				1	2	3	4
17.	I am worried				1	2	3	4
18.	I feel confused				1	2	3	4
19.	I feel steady				1	2	3	4
20.	I feel pleasant				1	2	3	4

VR Study CRF

Version July 15, 2020

Page **8** of **21**



A randomized controlled trial of virtual reality-based distraction for venipuncture-related distress in children: The VR Study

REB #: Pro00095418	Screening ID	Enrolment Date
PI: Dr. Samina Ali	VR	/ / <u>2</u> <u>0</u> dd mmm yyyy

DURING-Procedure

- Start the iPad video recording approximately 5 minutes prior to the start of the procedure.
- For children randomized to the VR group: Immediately after PRE-procedure scores and STAI are completed, research assistant will set up the VR equipment.
- The staff ED nurse will then begin the IV set-up

Start time of IV procedure:	1 1
(Defined as the time the staff nurse begins to clean the IV site)	dd mmm yyyy
	(24 hour clock)
End time of IV procedure/ attempt:	
(Defined as the last point of contact by the staff nurse (ex. taping cannula in place with or without arm board, wrapping arm with gauze and taping the gauze in place)	//
	(24 hour clock)
Position of Child during IV attempt:	Sitting up Lying down (supine)
Location of first IV attempt:	☐ Antecubital Fossa – RIGHT
	☐ Antecubital Fossa – RIGHT
	☐ Dorsum hand – RIGHT
	☐ Dorsum hand – LEFT
	Other, specify
Was the first IV placement attempt successful?	☐ Yes ☐ No
If NO, how many attempts, in total, were made for the	
IV during this 'episode'?	attempts
Was an IV successfully placed during this 'episode'?	☐ Yes ☐ No
Any adverse events or side effects?	☐ Yes ☐ No
Do not suggest any AEs to the participant; Instead, ask more general questions such as "how are you feeling?" or "are you having any side effects?" or "are you feeling any different than before?", and let the child answer spontaneously.	If "YES", complete a separate entry for each AE on the AE Form

VR Study CRF

Version July 15, 2020

Page **9** of **21**



A randomized controlled trial of virtual reality-based distraction for venipuncture-related distress in children: The VR Study

REB #: Pro00095418	Screening ID	Enrolment Date		
PI: Dr. Samina Ali	VR	//20		

IMMEDIATELY POST-Procedure: Child Scores

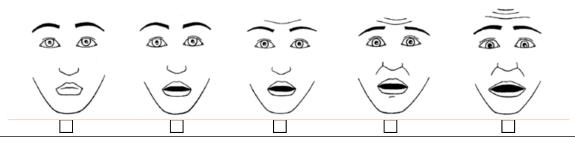
NOTE: Post-procedure scores/ questionnaires should be collected <u>as soon as possible</u> after the procedure is complete:

Post-procedure Scores: Child

Time post-procedure scores collected	//
Pain Score: verbal Numerical Rating Scale (vNRS) - Procedure	(24 Hour clock)
"On a scale of 0 to 10, where 0 is no pain and 10 is the worst pain you can imagine, what was your pain level <u>during the needle / IV poke?</u> "	/ 10
Distress Score: Numerical Rating Scale - Procedure	
"On a scale of 0 to 10, where 0 is no distress and 10 is the most distress you can imagine having, what was your distress level <u>during the needle / IV poke</u> "	/ 10

Fear Score: Children's Fear Scale (CFS) - Procedure

"These faces are showing different amounts of being scared. This face [point to the left-most face] is not scared at all, this face is a little bit more scared [point to the second face from left], a bit more scared [sweep finger along scale], right up to the most scared possible [pint to the last face on the right]. Have a look at these faces and choose the one that shows how scared you were during the needle / IV poke."



Nausea Score: Baxter Retching Faces (BARF) Scale - Procedure

"Have you thrown up or felt like you were going to throw up before? How did your tummy feel then? We call that feeling of being sick to the stomach nausea. These faces show children who feel no nausea at all, who feel a little bit nauseated, who feel even more nauseated, and these are children who have the most nausea it is possible to feel." [Point to each face at the appropriate time.] "Which face is more like how you felt during the needle / IV poke?"

VR Study CRF

Version July 15, 2020

Page **10** of **21**



A randomized controlled trial of virtual reality-based distraction for venipuncture-related distress in children: The VR Study

REB #: Pro00095418	Screening ID	Enrolment Date
PI: Dr. Samina Ali	VR	//20

(<u>•</u> •)	((() () () () () () () () ()		(S S		
where 1 means On a scale of 1	to 5, where you wit to 5, where 1 me	" and 5 means "V ans "Not at all ha	/ery happy"? appy" and 5 mea	ns	☐ 1 "Not at all happy ☐ 2 ☐ 3 ☐ 4 ☐ 5 "Very happy" ☐ 1 "Not at all happy" ☐ 2 ☐ 3 ☐ 4 ☐ 5 "Very happy"
Did the [distract	tion / toys / VR go	oggles] help you t	oday?		Yes, it helped No, it didn't help I'm not sure
	to get an IV or ne action / toys / VR		would you want	t to use	Yes, I would No, I wouldn't I'm not sure
Can you	ı tell me why/ why	not?			

As soon as possible after completion of procedure, research assistant to give:

- 1. Post-Procedure Parent STAI and Satisfaction Questionnaire to parent/ caregiver
- 2. Nurse Satisfaction Questionnaire to staff ED nurse

VR Study CRF

Version July 15, 2020

Page **11** of **21**



A randomized controlled trial of virtual reality-based distraction for venipuncture-related distress in children: The VR Study

REB #: Pro00095418	Screening ID	Enrolment Date
PI: Dr. Samina Ali	VR	//20

POST-Procedure: Parent / Caregiver STAI Questionnaire

We would ask that you complete the following questions as they relate to your feelings about your child's IV procedure that just happened. A number of statements which people have used to describe themselves are given below. Read each statement and then circle the appropriate number to indicate how you feel **right now**, that is, **at this moment**. There are no right or wrong answers. Do not spend too much time on any one statement but give the answer which seems to describe your feelings best.

1------4

	Not	at all	Somewhat	Moderately so	Very much so				
1.	I feel calm					1	2	3	4
2.	I feel secure					1	2	3	4
3.	I am tense					1	2	3	4
4.	I feel strained					1	2	3	4
5.	I feel at ease					1	2	3	4
6.	I feel upset					1	2	3	4
7.	I am presently worryin	g over po	ssible misfo	rtunes		1	2	3	4
8.	I feel satisfied					1	2	3	4
9.	I feel frightened					1	2	3	4
10.	I feel comfortable					1	2	3	4
11.	I feel self-confident					1	2	3	4
12.	I feel nervous					1	2	3	4
13.	I am jittery					1	2	3	4
14.	I feel indecisive					1	2	3	4
15.	I am relaxed					1	2	3	4
16.	I feel content					1	2	3	4
17.	I am worried					1	2	3	4
18.	I feel confused					1	2	3	4
19.	I feel steady					1	2	3	4
20.	I feel pleasant					1	2	3	4

VR Study CRF

Version July 15, 2020

Page **12** of **21**



A randomized controlled trial of virtual reality-based distraction for venipuncture-related distress in children: The VR Study

REB #: Pro00095418	Screening ID	Enrolment Date
PI: Dr. Samina Ali	VR	/ / <u>2</u> <u>0</u> ddmmm yyyy

	OST-Procedure: Caregiver Satisfaction Questionnaire				
)	Please rate your ov	verall satisfaction	with your child's	IV start:	
	Very Dissatisfied 1 □	Dissatisfied 2 □	Neutral 3	Satisfied 4 □	Very Satisfied 5 □
	Please Explain: _				
)	Please rate your sa	itisfaction with the	management of	your child's pain t	for their IV start:
	Very Dissatisfied 1 □	Dissatisfied 2 □	Neutral 3 □	Satisfied 4 □	Very Satisfied 5 □
	Please Explain: _				
	Please Explain: _				
	Please Explain: _				
	Please Explain: Would you use the future?				edle pokes in the
	Would you use the				edle pokes in the
	Would you use the future? ☐ Yes ☐ No		manage your ch	ild's pain from nee	edle pokes in the
	Would you use the future? ☐ Yes ☐ No	same methods to	manage your ch	ild's pain from nee	edle pokes in the

Thank you for your participation in our research study, it is very much appreciated!

VR Study CRF

Version July 15, 2020

Page **13** of **21**



A randomized controlled trial of virtual reality-based distraction for venipuncture-related distress in children: The VR Study

REB #: Pro00095418	Screening ID	Enrolment Date
PI: Dr. Samina Ali	VR	/ / <u>2 0</u> dd mmm yyyy

Nurse Satisfaction Questionnaire (VR Group)

1)	Overall, how easy	or difficult was it to pe	erform the IV inse	ertion for this chile	d?
	Very Easy 1	Easy 2	Neutral 3	Difficult 4	Very Difficult 5
		Ō	Ŏ		
2)	•	atisfaction with this ch	nild's IV start:		
	Very Dissatisfied	Dissatisfied	Neutral	Satisfied	Very Satisfied
	1 □	2 □	3 □	4 □	5 □
3)	Would you use the from IV insertion in Yes No		/R device) to mar	nage another chil	d's pain and distress
4)	Could you please r	ate the following on a	a scale of 1-5, wh	ere 1= Not at all	and 5=Very much
	Your willingness to pain and distress in The degree to which The degree to which the degree to which will be a second to the degree to which the d	ction with the Virtual use the VR device to the future h the VR device imported the VR disrupted to	o manage anothe roved the child's o your ability to inse	r child's IV experience ert the IV	1 2 3 4 5
5)		that was used during mately how much tim			required to insert the IV? ? minutes)
6)	Is there anything elfor a child using a \	•	e to tell us, today	, about your exp	erience inserting an IV
	VR Study CRF	,	Version July 15, 2	020	Page 14 of 21



A randomized controlled trial of virtual reality-based distraction for venipuncture-related distress in children: The VR Study

REB #: Pro00095418	Screening ID	Enrolment Date			
PI: Dr. Samina Ali	VR	/ / <u>2</u> <u>0</u> dd mmm yyyy			
7) How many years of	of practice do you have as a nurse (all settings)?	□ N/A			
8) How many years of	of practice do you have as a nurse in the ED?	□ N/A			
9) Please indicate th	9) Please indicate the amount of time spent in the pediatric emergency department (PED):				
 0-25% of my time is spent in the pediatric ED 26-50% of my time is spent in the pediatric ED 51-75% of my time is spent in the pediatric ED 76-100% of my time is spent in the pediatric ED 					
10) Please specify your position if other than attending ED nurse (e.g., IV nurse, attending ED physician, resident, physician or nurse from other service [specify], etc):					

Thank You!!

VR Study CRF

Version July 15, 2020

Page **15** of **21**



A randomized controlled trial of virtual reality-based distraction for venipuncture-related distress in children: The VR Study

REB #: Pro00095418	Screening ID	Enrolment Date
PI: Dr. Samina Ali	VR	/ / <u>2 0</u> dd mmm yyyy

Nurse Satisfaction Questionnaire (Standard Care Group)

1)	Overall, how easy	or difficult was it to pe	erform the IV inser	tion for this ch	nild?				
	Very Easy	Easy	Neutral	Difficult		V	ery D		t
	1 □	2 □	3 □	4 □]	
2)	Please rate vour sa	atisfaction with this cl	hild's IV start:						
_,	Very						Ve	nv	
	Dissatisfied	Dissatisfied	Neutral	Satisfied	1		Satis	fied	
	1 □	2 □	3 □	4 □			<u>5</u>]	
3)		same methods (ie. S n and distress from I\			ient p	lan) to	o mar	nage	
4)	Could you please r	rate the following on a	a scale of 1-5, whe	re 1= Not at a	all and	d 5=∨	ery m	uch	
					1	2	3	4	5
		ction with the pain m	-	-					
		use a similar pain main and distress in the		manage	Ш	Ш	Ш	Ш	Ш
	The degree to whice experience	h the pain managem	ent plan improved	the child's					
	The degree to whice to insert the IV	th the pain managem	ent plan improve c	l your ability					
	The degree to which to insert the IV	th the pain managem	ent plan disruptec	I your ability					
5)	Did the Standard o	of Care pain manager	ment plan that was	used during	the pr	oced	ure in	creas	e
	☐ Yes (approxi☐ No	mately how much tim	ne did it increase th	ne procedure	by? _		_ minu	ıtes)	
6)		lse that you would lik Standard of Care pai			rperie	nce ir	nserti	ng an	IV
	VR Study CRF	,	Version July 15, 20	20			Pag	ge 16	of 21



A randomized controlled trial of virtual reality-based distraction for venipuncture-related distress in children: The VR Study

REB #: Pro00095418	EB #: Pro00095418 Screening ID				
PI: Dr. Samina Ali	PI: Dr. Samina Ali				
7) How many years	of practice do you have as a nurse (all settings)?	□ N/A			
8) How many years	of practice do you have as a nurse in the ED?	□ N/A			
9) Please indicate th	9) Please indicate the amount of time spent in the pediatric emergency department (PED):				
<u> </u>	ny time is spent in the pediatric ED				
<u>=</u>	my time is spent in the pediatric ED				
_	my time is spent in the pediatric ED				
☐ 76-100% c	☐ 76-100% of my time is spent in the pediatric ED				
10) Please specify your position if other than attending ED nurse (e.g., IV nurse, attending ED physician, resident, physician or nurse from other service [specify], etc):					

Thank You!!

VR Study CRF

Version July 15, 2020

Page **17** of **21**



A randomized controlled trial of virtual reality-based distraction for venipuncture-related distress in children: The VR Study

REB #: Pro00095418	Screening ID	Enrolment Date
Pl: Dr. Samina Ali	VR	/ / <u>2 0</u>

Discharge Information

Disposition	☐ Discharged Home ☐ Admitted ☐ Other,
Date & Time of Discharge from the ED	//
Length of Stay in ED (calculated field):	hours
Discharge Diagnosis	

VR Study CRF Version July 15, 2020 Page **18** of **21**



A randomized controlled trial of virtual reality-based distraction for venipuncture-related distress in children: The VR Study

REB #: Pro00095418 Screening ID				Enrolment Date			
PI: Dr. Samina Ali	VR		/	/ <u>2 0</u> mmm yyyy			
RA Satisfaction (Questionnaire (For Standard Care	group, answer	Q6 ONLY	()			
1) Could you please ra	te the following on a scale of 1-5, where 1	1= Not at all and	5=Very m	uch			
Ease of set-up of the Your satisfaction was device	action with the Virtual Reality (VR) device the VR device with the amount of time it took to set up the k with the VR device again		2 3	4 5			
,	much time was needed to set up the VR d and questionnaire time)	device with the c	hild, todayʻ	?			
minutes							
· ·	f the VR device did the child use during thes / Headset	ne IV procedure?	? (check al	that apply)			
4) Were the VR Goggle Yes No	es / Headset kept on for the entire duration	n of the procedu	ıre?				
5) What applications /	game(s) did the child play during the proce	edure?					
(Check all that apply. In Virtual Rea	et / Smartphone		used.) alist (CLS)				

☐ No

7) Did you have any technical or other issues with operating / handing the VR equipment?

8) Is there anything else that you would like to tell us about your experience with the VR googles today?

VR Study CRF Version July 15, 2020

Yes; specify: _

Page **19** of **21**

WINIVERSITY OF ALBERTA

FACULTY OF MEDICINE & DENTISTRY DEPARTMENT OF PEDIATRICS

A randomized controlled trial of virtual reality-based distraction for venipuncture-related distress in children: The VR Study

REB #: Pro00095418	Screening ID	Enrolment Date
PI: Dr. Samina Ali	VR	//20

Adverse Events Log

To be filled out by Research Assistant				To be filled out by Site Investigator						
No.	Description of Adverse Event	Onset Date & Time (dd/mmm/ yyyy HH:MM)	Action Taken 1.None 2.Medication 3.New or Prolonged Hospitalization 4.Procedure / Surgery 5.Other, specify	Outcome 1. Resolved 2. Resolved with Sequelae 3. Resolving 4. Unresolved 5. Fatal 6. Lost to follow-up	Date & Time Resolved (dd/mmm/ yyyy HH:MM)	Intensity grade: 1. Mild 2. Moderate 3. Severe	Expected AE? Y / N	Relationship to Study 1.Unrelated 2.Unlikely 3.Possible 4.Probable 5.Definite	SAE? Y/N	Site PI Initial
1										
2										
3										

VR Study CRF

Version July 15, 2020

Page **20** of **21**



FACULTY OF MEDICINE & DENTISTRY

DEPARTMENT OF PEDIATRICS

A randomized controlled trial of virtual reality-based distraction for venipuncture-related distress in children: The VR Study

REB #: Pro00095418	Screening ID	Enrolment Date
PI: Dr. Samina Ali	VR	// <u>20</u>

Early Withdrawal

ONLY fill out this form in the event of an early withdrawal

Date of Discontinuation:	/
Reasons for Discontinuation: (check all that apply)	Adverse Event / Serious Adverse Event Death Withdrawal of Consent / Assent Protocol Violation, Specify
If withdrew consent / assent: 1. Permission to use collected data? 2. Permission to conduct Chart Review?	Other, Specify Yes No Yes No
Comments:	

VR Study CRF Version July 15, 2020 Page **21** of **21**