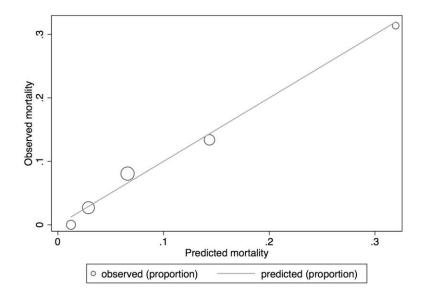
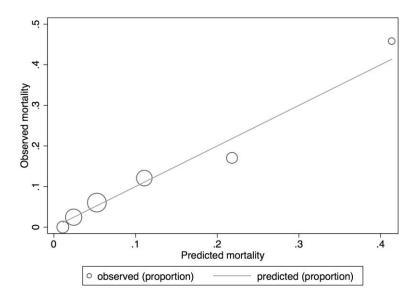
Supplementary Figure 1a. Calibration plot of the CURB-65

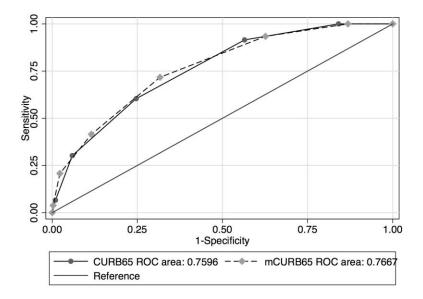


Supplementary Figure 1b. Calibration plot of the modified CURB-65



Supplementary Figure 2. The receiver operating characteristics curves of the

CURB-65 and the modified CURB-65



Supplementary Figure 3. The relationship between serum CRP level and mortality; locally weighted scatterplot smoothing (Lowess) curve

